# gcc-python-plugin Documentation Release 0.16

**David Malcolm** 

Oct 02, 2018

## Contents

1 Requirements				
2	Prebuilt-packages			
3	Building the plugin from source         3.1       Build-time dependencies         3.2       Building the code	<b>7</b> 7 7		
4	Basic usage of the plugin4.1Debugging your script4.2Accessing parameters4.3Adding new passes to the compiler4.4Wiring up callbacks	<b>9</b> 10 10 11 11		
5	Global data access	13		
6	Overview of GCC's internals			
7	Example scripts         7.1       show-docs.py         7.2       show-passes.py         7.3       show-gimple.py         7.4       show-ssa.py         7.5       show-callgraph.py	<b>19</b> 19 20 20 21 22		
8	Working with C code8.1"Hello world"8.2Spell-checking string constants within source code8.3Finding global variables	<b>25</b> 25 26 28		
9	Locations			
10	0 Generating custom errors and warnings			
11	1 Working with functions and control flow graphs			
12	gcc.Tree and its subclasses 12.1 Blocks	<b>41</b> 43		

	12.2 Declarations	44
	12.3 Types	46
	12.4 Constants	50
	12.5 Binary Expressions       12.6 Unary Expressions	51 55
	12.0         Onary Expressions	55 57
	12.7       Comparisons	58
	12.9 Other expression subclasses	59
	12.10 Statements	64
	12.11 SSA Names	64
13	Gimple statements	65
14	Optimization passes	71
	14.1 Working with existing passes	71
	14.2 Creating new optimization passes	73
	14.3 Dumping per-pass information	74
15	Working with callbacks	77
16	Creating custom GCC attributes	81
	16.1 Using the preprocessor to guard attribute usage	83
17	Usage example: a static analysis tool for CPython extension code	85
	17.1 gcc-with-cpychecker	85 86
	17.2 Reference-count checking	80 89
	17.5       Errors in exception-handling         17.4       Errors in exception-handling	90
	17.5   Format string checking	91
	17.6 Verification of PyMethodDef tables	93
	17.7 Additional tests	94
	17.8 Limitations and caveats	94
	17.9 Ideas for future tests	95
	17.10 Reusing this code for other projects	95
	17.11 Common mistakes	96
18	Success Stories	97
10	18.1 The GNU Debugger	97
	18.2 LibreOffice	98
	18.3 psycopg	98
	18.4 pycups	98
	18.5 python-krbV	98
	18.6 Bugs found in itself	98
10	Getting Involved	99
1)	19.1 Ideas for using the plugin	99
	19.2       Tour of the C code	100
	19.3 Using the plugin to check itself	101
	19.4 Test suite	101
	19.5 Debugging the plugin's C code	101
	19.6 Patches	104
20	Documentation	107
<b>4</b> 0		10/
21	Miscellanea	109

	21.1	Interprocedural analysis (IPA)	109
	21.2	Whole-program Analysis via Link-Time Optimization (LTO)	110
	21.3	Inspecting GCC's command-line options	111
	21.4	Working with GCC's tunable parameters	113
	21.5	Working with the preprocessor	114
	21.6	Version handling	115
	21.7	Register Transfer Language (RTL)	116
22	Relea	ase Notes	117
	22.1	0.16	117
	22.2	0.15	117
	22.3	0.14	118
	22.4	0.13	118
	22.5	0.12	120
	22.6	0.11	122
	22.7	0.10	123
	22.8	0.9	125
	22.9	0.8	127
	22.10	0.7	130
23	Appe	endices	137
		All of GCC's passes	137
		gcc.Tree operators by symbol	
24	Indic	tes and tables	147

#### 24 Indices and tables

Contents:

## Requirements

The plugin has the following requirements:

- GCC: 4.6 or later (it uses APIs that weren't exposed to plugins in 4.5)
- Python: requires 2.7 or 3.2 or later
- "six": The libcpychecker code uses the "six" Python compatibility library to smooth over Python 2 vs Python 3 differences, both at build-time and run-time:

http://pypi.python.org/pypi/six/

• "pygments": The libcpychecker code uses the "pygments" Python syntax-highlighting library when writing out error reports:

http://pygments.org/

- "lxml": The libcpychecker code uses the "lxml" internally when writing out error reports.
- graphviz: many of the interesting examples use "dot" to draw diagrams (e.g. control-flow graphs), so it's worth having graphviz installed.

## Prebuilt-packages

Various distributions ship with pre-built copies of the plugin. If you're using Fedora, you can install the plugin via RPM on Fedora 16 onwards using:

yum install gcc-python2-plugin

as root for the Python 2 build of the plugin, or:

```
yum install gcc-python3-plugin
```

for the Python 3 build of the plugin.

On Gentoo, use *layman* to add the *dMaggot* overlay and *emerge* the *gcc-python-plugin* package. This will build the plugin for Python 2 and Python 3 should you have both of them installed in your system. A live ebuild is also provided to install the plugin from git sources.

## Building the plugin from source

### 3.1 Build-time dependencies

If you plan to build the plugin from scratch, you'll need the build-time dependencies.

On a Fedora box you can install them by running the following as root:

yum install gcc-plugin-devel python-devel python-six python-pygments graphviz

for building against Python 2, or:

yum install gcc-plugin-devel python3-devel python3-six python3-pygments graphviz

when building for Python 3.

## 3.2 Building the code

You can obtain the source code from git by using:

\$ git clone git@github.com:davidmalcolm/gcc-python-plugin.git

To build the plugin, run:

make plugin

To build the plugin and run the selftests, run:

make

You can also use:

make demo

to demonstrate the new compiler errors.

By default, the *Makefile* builds the plugin using the first python-config tool found in *\$PATH* (e.g. */usr/bin/python-config*), which is typically the system copy of Python 2. You can override this (e.g. to build against Python 3) by overriding the *PYTHON* and *PYTHON\_CONFIG* Makefile variables with:

make PYTHON=python3 PYTHON\_CONFIG=python3-config

There isn't a well-defined process yet for installing the plugin (though the rpm specfile in the source tree contains some work-in-progress towards this).

Some notes on GCC plugins can be seen at http://gcc.gnu.org/wiki/plugins and http://gcc.gnu.org/onlinedocs/gccint/ Plugins.html

**Note:** Unfortunately, the layout of the header files for GCC plugin development has changed somewhat between different GCC releases. In particular, older builds of GCC flattened the "c-family" directory in the installed plugin headers.

This was fixed in this GCC commit:

http://gcc.gnu.org/viewcvs?view=revision&revision=176741

So if you're using an earlier build of GCC using the old layout you'll need to apply the following patch (reversed with "-R") to the plugin's source tree to get it to compile:

\$ git show 215730cbec40a6fe482fabb7flecc3d747f1b5d2 | patch -p1 -R

If you have a way to make the plugin's source work with either layout, please email the plugin's mailing list

### Basic usage of the plugin

Once you've built the plugin, you can invoke a Python script like this:

gcc -fplugin=./python.so -fplugin-arg-python-script=PATH\_TO\_SCRIPT.py OTHER\_ARGS

and have it run your script as the plugin starts up.

Alternatively, you can run a one-shot Python command like this:

gcc -fplugin=./python.so -fplugin-arg-python-command="python code" OTHER\_ARGS

such as:

```
gcc -fplugin=./python.so -fplugin-arg-python-command="import sys; print(sys.path)"_
→OTHER_ARGS
```

The plugin automatically adds the absolute path to its own directory to the end of its *sys.path*, so that it can find support modules, such as gccutils.py and *libcpychecker*.

There is also a helper script, *gcc-with-python*, which expects a python script as its first argument, then regular gcc arguments:

./gcc-with-python PATH\_TO\_SCRIPT.py other args follow

For example, this command will use graphviz to draw how GCC "sees" the internals of each function in *test.c* (within its SSA representation):

./gcc-with-python examples/show-ssa.py test.c

Most of the rest of this document describes the Python API visible for scripting.

The plugin GCC's various types as Python objects, within a "gcc" module. You can see the API by running the following within a script:

import gcc
help(gcc)

To make this easier, there's a script to do this for you:

./gcc-python-docs

from where you can review the built-in documentation strings (this document may be easier to follow though).

The exact API is still in flux: and may well change (this is an early version of the code; we may have to change things as GCC changes in future releases also).

## 4.1 Debugging your script

You can place a forced breakpoint in your script using this standard Python one-liner:

import pdb; pdb.set\_trace()

If Python reaches this location it will interrupt the compile and put you within the *pdb* interactive debugger, from where you can investigate.

See http://docs.python.org/library/pdb.html#debugger-commands for more information.

If an exception occurs during Python code, and isn't handled by a try/except before returning into the plugin, the plugin prints the traceback to stderr and treats it as an error:

```
/home/david/test.c: In function `main':
/home/david/test.c:28:1: error: Unhandled Python exception raised within callback
Traceback (most recent call last):
File "test.py", line 38, in my_pass_execution_callback
    dot = gccutils.tree_to_dot(fun)
NameError: global name 'gccutils' is not defined
```

(In this case, it was a missing *import* statement in the script)

GCC reports errors at a particular location within the source code. For an unhandled exception such as the one above, by default, the plugin reports the error as occurring as the top of the current source function (or the last location within the current source file for passes and callbacks that aren't associated with a function).

You can override this using gcc.set\_location:

#### gcc.set\_location(loc)

Temporarily overrides the error-reporting location, so that if an exception occurs, it will use this *gcc.Location*, rather than the default. This may be of use when debugging tracebacks from scripts. The location is reset each time after returning from Python back to the plugin, after printing any traceback.

### 4.2 Accessing parameters

#### gcc.argument\_dict

Exposes the arguments passed to the plugin as a dictionary.

For example, running:

```
gcc -fplugin=python.so \
    -fplugin-arg-python-script=test.py \
    -fplugin-arg-python-foo=bar
```

with test.py containing:

```
import gcc
print(gcc.argument_dict)
```

has output:

```
{'script': 'test.py', 'foo': 'bar'}
```

```
gcc.argument_tuple
```

Exposes the arguments passed to the plugin as a tuple of (key, value) pairs, so you have ordering. (Probably worth removing, and replacing *argument\_dict* with an OrderedDict instead; what about duplicate args though?)

### 4.3 Adding new passes to the compiler

You can create new compiler passes by subclassing the appropriate *gcc.Pass* subclasss. For example, here's how to wire up a new pass that displays the control flow graph of each function:

```
# Show the GIMPLE form of each function, using GraphViz
import gcc
from gccutils import get_src_for_loc, cfg_to_dot, invoke_dot
# We'll implement this as a custom pass, to be called directly after the
# builtin "cfg" pass, which generates the CFG:
class ShowGimple(gcc.GimplePass):
    def execute(self, fun):
        # (the CFG should be set up by this point, and the GIMPLE is not yet
        # in SSA form)
        if fun and fun.cfg:
            dot = cfg_to_dot(fun.cfg, fun.decl.name)
            # print dot
            invoke_dot(dot, name=fun.decl.name)
ps = ShowGimple(name='show-gimple')
ps.register_after('cfg')
```

For more information, see Creating new optimization passes

## 4.4 Wiring up callbacks

The other way to write scripts is to register callback functions to be called when various events happen during compilation, such as using *gcc.PLUGIN\_PASS\_EXECUTION* to piggyback off of an existing GCC pass.

For more information, see Working with callbacks

## Global data access

#### gcc.get\_variables()

Get all variables in this compilation unit as a list of gcc. Variable

#### class gcc.Variable

Wrapper around GCC's *struct varpool\_node*, representing a variable in the code being compiled.

#### decl

The declaration of this variable, as a gcc. Tree

#### gccutils.get\_variables\_as\_dict()

Get a dictionary of all variables, where the keys are the variable names (as strings), and the values are instances of *qcc.Variable* 

#### gcc.maybe\_get\_identifier(str)

Get the gcc.IdentifierNode with this name, if it exists, otherwise None. (However, after the front-end has run, the identifier node may no longer point at anything useful to you; see gccutils. get\_global\_typedef() for an example of working around this)

#### gcc.get\_translation\_units()

Get a list of all gcc. TranslationUnitDecl for the compilation units within this invocation of GCC (that's "source code files" for the layperson).

#### class TranslationUnitDecl

Subclass of gcc. Tree representing a compilation unit

#### block

The gcc.Block representing global scope within this source file.

#### language

The source language of this translation unit, as a string (e.g. "GNU C")

#### gcc.get\_global\_namespace()

C++ only: locate the gcc. NamespaceDec1 for the global namespace (a.k.a. "::")

#### gccutils.get\_global\_typedef(name)

Given a string *name*, look for a C/C++ *typedef* in global scope with that name, returning it as a gcc. TypeDecl, or None if it wasn't found

#### gccutils.get\_global\_vardecl\_by\_name(name)

Given a string *name*, look for a C/C++ variable in global scope with that name, returning it as a *gcc.VarDecl*, or None if it wasn't found

#### gccutils.get\_field\_by\_name(decl, name)

Given one of a *gcc.RecordType*, gcc.UnionType, or gcc.QualUnionType, along with a string *name*, look for a field with that name within the given struct or union, returning it as a *gcc.FieldDecl*, or None if it wasn't found

## Overview of GCC's internals

To add a new compiler warning to GCC, it's helpful to have a high-level understanding of how GCC works, so here's the 10,000 foot view of how GCC turns source code into machine code.

The short version is that GCC applies a series of optimization passes to your code, gradually converting it from a high-level representation into machine code, via several different internal representations.

Each programming language supported by GCC has a "frontend", which parses the source files.

For the case of C and C++, the preprocessor manipulates the code first before the frontend sees it. You can see the preprocessor output with the -E option.

Exactly what happens in each frontend varies by language: some language frontends emit language-specific trees, and some convert to a language-independent tree representation known as *GENERIC*. In any case, we eventually we reach a representation known as *GIMPLE*. The GIMPLE representation contains simplified operations, with temporary variables added as necessary to avoid nested sub-expressions.

For example, given this C code:

```
int
main(int argc, char **argv)
{
    int i;
    printf("argc: %i\n", argc);
    for (i = 0; i < argc; i++) {
        printf("argv[%i]: %s\n", argv[i]);
    }
    helper_function();
    return 0;
}</pre>
```

we can see a dump of a C-like representation of the GIMPLE form by passing *-fdump-tree-gimple* to the command-line:

```
$ gcc -fdump-tree-gimple test.c
$ cat test.c.004t.gimple
```

giving something like this:

```
main (int argc, char * * argv)
  const char * restrict D.3258;
  long unsigned int D.3259;
  long unsigned int D.3260;
  char * * D.3261;
  char * D.3262;
  const char * restrict D.3263;
  int D.3264;
  int i;
  D.3258 = (const char * restrict) & "argc: %i\n"[0];
  printf (D.3258, argc);
  i = 0;
  goto <D.2050>;
  <D.2049>:
  D.3259 = (long unsigned int) i;
  D.3260 = D.3259 * 8;
  D.3261 = argv + D.3260;
  D.3262 = *D.3261;
  D.3263 = (const char * restrict) & "argv[%i]: %s\n"[0];
  printf (D.3263, D.3262);
  i = i + 1;
  <D.2050>:
  if (i < argc) goto <D.2049>; else goto <D.2051>;
  <D.2051>:
  helper_function ();
  D.3264 = 0;
  return D.3264;
```

It's far easier to see the GIMPLE using:

./gcc-with-python examples/show-gimple.py test.c

which generates bitmaps showing the "control flow graph" of the functions in the file, with source on the left-hand side, and GIMPLE on the right-hand side:

Each function is divided into "basic blocks". Each basic block consists of a straight-line sequence of code with a single entrypoint and exit: all branching happens between basic blocks, not within them. The basic blocks form a "control flow graph" of basic blocks, linked together by edges. Each block can contain a list of *gcc.Gimple* statements.

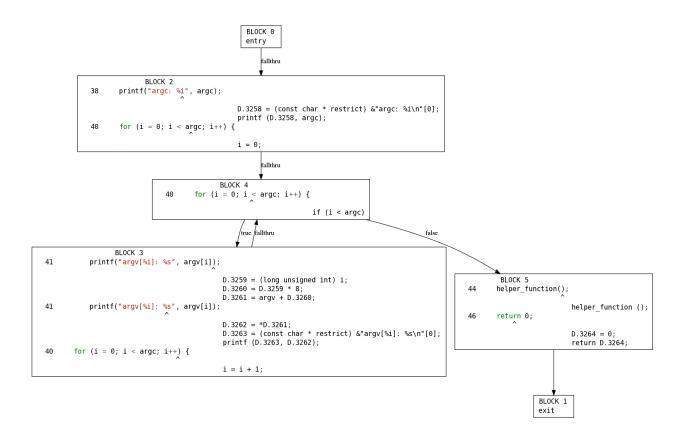
You can work with this representation from Python using gcc. Cfg

Once the code is in GIMPLE form, GCC then attempts a series of optimizations on it.

Some of these optimizations are listed here: http://gcc.gnu.org/onlinedocs/gccint/Tree-SSA-passes.html

If you're looking to add new compiler warnings, it's probably best to hook your code into these early passes.

The GIMPLE representation actually has several forms:



- an initial "high gimple" form, potentially containing certain high-level operations (e.g. control flow, exception handling)
- the lower level gimple forms, as each of these operations are rewritten in lower-level terms (turning control flow from jumps into a CFG etc)
- the SSA form of GIMPLE. In Static Single Assignment form, every variable is assigned to at most once, with
  additional versions of variables added to help track the impact of assignments on the data flowing through a
  function. See http://gcc.gnu.org/onlinedocs/gccint/SSA.html

You can tell what form a function is in by looking at the flags of the current pass. For example:

```
if ps.properties_provided & gcc.PROP_cfg:
    # ...then this gcc.Function ought to have a gcc.Cfg:
    do_something_with_cfg(fn.cfg)

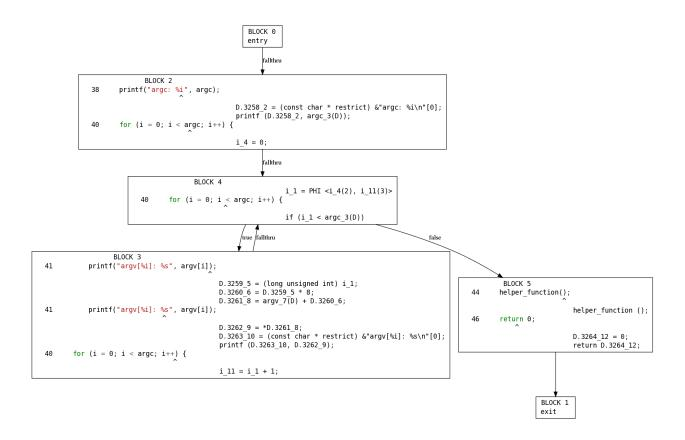
if ps.properties_provided & gcc.PROP_ssa:
    # ...then we have SSA data
    do_something_with_ssa(fn)
```

Here's our example function, after conversion to GIMPLE SSA:

./gcc-with-python examples/show-ssa.py test.c

You can see that the local variable *i* has been split into three versions:

- *i\_4*, assigned to in block 2
- *i*\_11, assigned to at the end of block 3
- *i*\_1, assigned to at the top of block 4.



As is normal with SSA, GCC inserts fake functions known as "PHI" at the start of basic blocks where needed in order to merge the multiple possible values of a variable. You can see one in our example at the top of the loop in block 4:

i\_1 = PHI <i\_4(2), i\_11(3)>

where  $i_1$  either gets the value of  $i_4$ , or of  $i_11$ , depending on whether we reach here via block 2 (at the start of the iteration) or block 3 (continuing the "for" loop).

After these optimizations passes are done, GCC converts the GIMPLE SSA representation into a lower-level representation known as Register Transfer Language (RTL). This is probably too low-level to be of interest to those seeking to add new compiler warnings: at this point it's attempting to work with the available opcodes and registers on the target CPU with the aim of generating efficient machine code.

See http://gcc.gnu.org/onlinedocs/gccint/RTL.html

The RTL form uses the same Control Flow Graph machinery as the GIMPLE representation, but with RTL expressions within the basic blocks.

Once in RTL, GCC applies a series of further optimizations, before finally generating assembly language (which it submits to *as*, the GNU assembler): http://gcc.gnu.org/onlinedocs/gccint/RTL-passes.html You can see the assembly language using the -*S* command line option.

```
$ ./gcc -S test.c
$ cat test.s
```

Example scripts

There are various sample scripts located in the *examples* subdirectory.

Once you've built the plugin (with *make*), you can run them via:

```
$ ./gcc-with-python examples/NAME-OF-SCRIPT.py test.c
```

## 7.1 show-docs.py

A trivial script to make it easy to read the builtin documentation for the gcc API:

\$ ./gcc-with-python examples/show-docs.py test.c

with this source:

import gcc
help(gcc)

giving output:

```
Help on built-in module gcc:
NAME
   gcc
FILE
   (built-in)
CLASSES
   __builtin_.object
   BasicBlock
   Cfg
```

(continues on next page)

```
Edge
Function
Gimple
(truncated)
```

## 7.2 show-passes.py

You can see the passes being executed via:

\$ ./gcc-with-python examples/show-passes.py test.c

This is a simple script that registers a trivial callback:

Sample output, showing passes being called on two different functions (main and helper\_function):

```
(gcc.GimplePass(name='*warn_unused_result'), gcc.Function('main'))
(gcc.GimplePass(name='omplower'), gcc.Function('main'))
(gcc.GimplePass(name='eh'), gcc.Function('main'))
(gcc.GimplePass(name='cfg'), gcc.Function('main'))
(gcc.GimplePass(name='*warn_function_return'), gcc.Function('main'))
(gcc.GimplePass(name='*warn_function_return'), gcc.Function('main'))
(gcc.GimplePass(name='*warn_unused_result'), gcc.Function('helper_function'))
(gcc.GimplePass(name='omplower'), gcc.Function('helper_function'))
(gcc.GimplePass(name='lower'), gcc.Function('helper_function'))
(gcc.GimplePass(name='lower'), gcc.Function('helper_function'))
(gcc.GimplePass(name='eh'), gcc.Function('helper_function'))
(gcc.GimplePass(name='eh'), gcc.Function('helper_function'))
(gcc.GimplePass(name='eh'), gcc.Function('helper_function'))
(gcc.GimplePass(name='cfg'), gcc.Function('helper_function'))
[...truncated...]
```

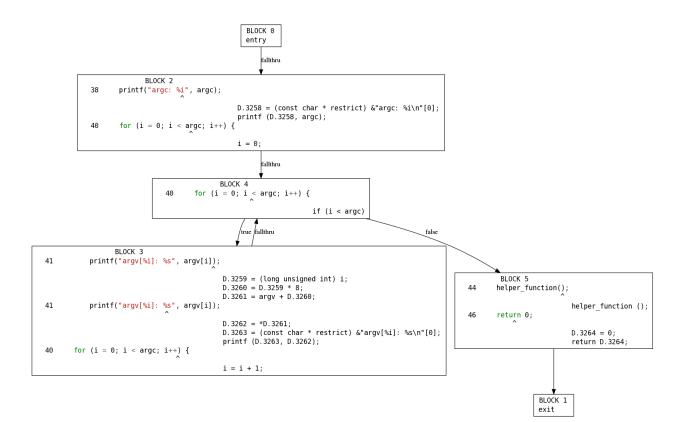
### 7.3 show-gimple.py

A simple script for viewing each function in the source file after it's been converted to "GIMPLE" form, using GraphViz to visualize the control flow graph:

\$ ./gcc-with-python examples/show-gimple.py test.c

It will generate a file test.png for each function, and opens it in an image viewer.

The Python code for this is:



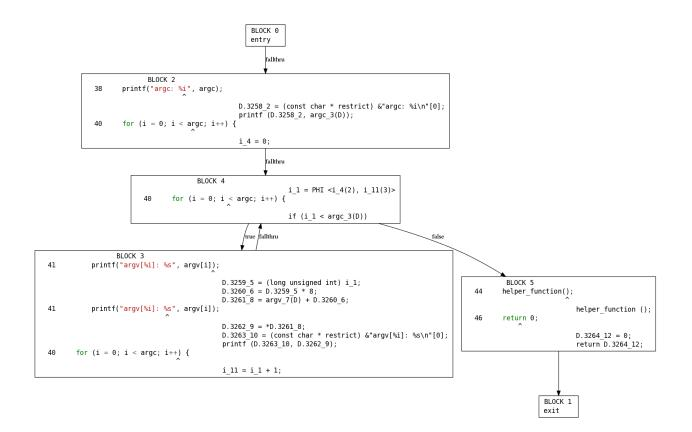
```
# Show the GIMPLE form of each function, using GraphViz
import gcc
from gccutils import get_src_for_loc, cfg_to_dot, invoke_dot
# We'll implement this as a custom pass, to be called directly after the
# builtin "cfg" pass, which generates the CFG:
class ShowGimple(gcc.GimplePass):
    def execute(self, fun):
        # (the CFG should be set up by this point, and the GIMPLE is not yet
        # in SSA form)
        if fun and fun.cfg:
            dot = cfg_to_dot(fun.cfg, fun.decl.name)
            # print dot
            invoke_dot(dot, name=fun.decl.name)
ps = ShowGimple(name='show-gimple')
ps.register_after('cfg')
```

## 7.4 show-ssa.py

This is similar to *show-gimple.py*, but shows each function after the GIMPLE has been converted to Static Single Assignment form ("SSA"):

\$ ./gcc-with-python examples/show-ssa.py test.c

As before, it generates an image file for each function and opens it in a viewer.



#### The Python code for this is:

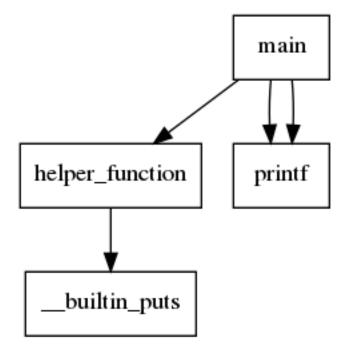


## 7.5 show-callgraph.py

This simple script sends GCC's interprocedural analysis data through GraphViz.

```
$ ./gcc-with-python examples/show-callgraph.py test.c
```

It generates an image file showing which functions call which other functions, and opens it in a viewer.



The Python code for this is:

```
# Sample python script, to be run by our gcc plugin
# Show the call graph (interprocedural analysis), using GraphViz
import gcc
from gccutils import callgraph_to_dot, invoke_dot
# In theory we could have done this with a custom gcc.Pass registered
# directly after "*build_cgraph_edges". However, we can only register
# relative to passes of the same kind, and that pass is a
# gcc.GimplePass, which is called per-function, and we want a one-time
# pass instead.
# So we instead register a callback on the one-time pass that follows it
def on_pass_execution(p, fn):
    if p.name == '*free_lang_data':
       # The '*free_lang_data' pass is called once, rather than per-
\rightarrow function,
       # and occurs immediately after "*build_cgraph_edges", which is the
        # pass that initially builds the callgraph
        # So at this point we're likely to get a good view of the callgraph
        # before further optimization passes manipulate it
        dot = callgraph_to_dot()
        invoke_dot(dot)
gcc.register_callback(gcc.PLUGIN_PASS_EXECUTION,
                      on_pass_execution)
```

## Working with C code

### 8.1 "Hello world"

Here's a simple "hello world" C program:

```
#include <stdio.h>
int main(int argc, char *argv[])
{
    printf("Hello, python\n");
}
```

Here's a Python script that locates the function at one pass within the compile and prints various interesting things about it:

```
import gcc
```

```
# Here's a callback. We will wire it up below:
def on_pass_execution(p, fn):
    # This pass is called fairly early on, per-function, after the
    # CFG has been built:
    if p.name == '*warn_function_return':
        # For this pass, "fn" will be an instance of gcc.Function:
        print('fn: %r' % fn)
        print('fn.decl.name: %r' % fn.decl.name)
        # fn.decl is an instance of gcc.FunctionDecl:
        print('return type: %r' % str(fn.decl.type.type))
        print('argument types: %r' % [str(t) for t in fn.decl.type.argument_
        --types])
        assert isinstance(fn.cfg, gcc.Cfg) # None for some early passes
```

(continues on next page)

```
assert len(fn.cfq.basic_blocks) == 3
        assert fn.cfg.basic_blocks[0] == fn.cfg.entry
        assert fn.cfg.basic_blocks[1] == fn.cfg.exit
        bb = fn.cfg.basic_blocks[2]
        for i,stmt in enumerate(bb.gimple):
            print('gimple[%i]:' % i)
            print(' str(stmt): %r' % str(stmt))
print(' repr(stmt): %r' % repr(stmt))
            if isinstance(stmt, gcc.GimpleCall):
                from gccutils import pprint
                print(' type(stmt.fn): %r' % type(stmt.fn))
                print(' str(stmt.fn): %r' % str(stmt.fn))
                for i, arg in enumerate(stmt.args):
                    print(' str(stmt.args[%i]): %r' % (i, str(stmt.
→args[i])))
                print(' str(stmt.lhs): %s' % str(stmt.lhs))
# Wire up our callback:
gcc.register_callback(gcc.PLUGIN_PASS_EXECUTION,
                       on_pass_execution)
```

We can run the script during the compile like this:

./gcc-with-python script.py test.c

Here's the expected output:

```
fn: gcc.Function('main')
fn.decl.name: 'main'
return type: 'int'
argument types: ['int', 'char * *']
gimple[0]:
   str(stmt): '__builtin_puts (&"Hello, python"[0]);'
   repr(stmt): 'gcc.GimpleCall()'
   type(stmt.fn): <type 'gcc.AddrExpr'>
   str(stmt.fn): '__builtin_puts'
   str(stmt.args[0]): '&"Hello, python"[0]'
   str(stmt.lhs): None
gimple[1]:
   str(stmt): 'return;'
   repr(stmt): 'gcc.GimpleReturn()'
```

Notice how the call to *printf* has already been optimized into a call to *\_\_builtin\_puts*.

## 8.2 Spell-checking string constants within source code

This example add a spell-checker pass to GCC: all string constants are run through the "enchant" spelling-checker:

\$ ./gcc-with-python tests/examples/spelling-checker/script.py input.c

The Python code for this is:

```
import gcc
# Use the Python bindings to the "enchant" spellchecker:
import enchant
spellingdict = enchant.Dict("en_US")
class SpellcheckingPass(gcc.GimplePass):
    def execute(self, fun):
        # This is called per-function during compilation:
        for bb in fun.cfg.basic_blocks:
            if bb.gimple:
                for stmt in bb.gimple:
                    stmt.walk_tree(self.spellcheck_node, stmt.loc)
    def spellcheck_node(self, node, loc):
        # Spellcheck any textual constants found within the node:
        if isinstance(node, gcc.StringCst):
            words = node.constant.split()
            for word in words:
                if not spellingdict.check(word):
                    # Warn about the spelling error (controlling the warning
                    # with the -Wall command-line option):
                    if gcc.warning(loc,
                                    'Possibly misspelt word in string_

→constant: %r' % word,

                                   gcc.Option('-Wall')):
                        # and, if the warning was not suppressed at the
→command line, emit
                        # suggested respellings:
                        suggestions = spellingdict.suggest(word)
                        if suggestions:
                            gcc.inform(loc, 'Suggested respellings: %r' % ',

→ '.join(suggestions))

ps = SpellcheckingPass(name='spellchecker')
ps.register_after('cfg')
```

Given this sample C source file:

```
#include <stdio.h>
int main(int argc, char *argv[])
{
    const char *p = argc ? "correctly spelled" : "not so korectly speled";
    printf("The quick brown fox jumps over the lazy dog\n");
    printf("Ths s n xmple f spllng mstke\n");
}
```

these warnings are emitted on stderr:

(continues on next page)

```
tests/examples/spelling-checker/input.c:24:48: note: Suggested respellings:
↔'correctly'
tests/examples/spelling-checker/input.c:24:48: warning: Possibly misspelt
→word in string constant: 'speled' [-Wall]
tests/examples/spelling-checker/input.c:24:48: note: Suggested respellings:
↔ 'speed, spieled, spelled, spewed, speckled, peeled, sped'
tests/examples/spelling-checker/input.c:28:11: warning: Possibly misspelt,
↔word in string constant: 'Ths' [-Wall]
tests/examples/spelling-checker/input.c:28:11: note: Suggested respellings:
↔ "Th, Th's, Ohs, Thu, TVs, T's, Th s, Ts, This, Thus, The, Tho, Tbs, Thy,
⇔Goths"
tests/examples/spelling-checker/input.c:28:11: warning: Possibly misspelt.
→word in string constant: 'xmple' [-Wall]
tests/examples/spelling-checker/input.c:28:11: note: Suggested respellings:
→'ample'
tests/examples/spelling-checker/input.c:28:11: warning: Possibly misspelt_
→word in string constant: 'spllng' [-Wall]
tests/examples/spelling-checker/input.c:28:11: note: Suggested respellings:
\leftrightarrow'spelling'
tests/examples/spelling-checker/input.c:28:11: warning: Possibly misspelt,
→word in string constant: 'mstke' [-Wall]
tests/examples/spelling-checker/input.c:28:11: note: Suggested respellings:
→'mistake'
```

## 8.3 Finding global variables

This example adds a pass that warns about uses of global variables:

```
$ ./gcc-with-python \
    tests/examples/find-global-state/script.py \
    -c \
    tests/examples/find-global-state/input.c
```

The Python code for this is:

```
import gcc
from gccutils import get_src_for_loc
DEBUG=0
def is_const(type_):
    if DEBUG:
       type_.debug()
    if hasattr(type_, 'const'):
        if type_.const:
            return True
    # Don't bother warning about an array of const e.g.
    # const char []
    if isinstance(type_, gcc.ArrayType):
        item_type = type_.dereference
        if is_const(item_type):
            return True
```

(continues on next page)

```
class StateFinder:
    def __init__(self):
        # Locate all declarations of variables holding "global" state:
        self.global_decls = set()
        for var in gcc.get_variables():
            type_ = var.decl.type
            if DEBUG:
                print('var.decl: %r' % var.decl)
                print (type_)
            # Don't bother warning about const data:
            if is_const(type_):
                continue
            self.global_decls.add(var.decl)
        if DEBUG:
            print('self.global_decls: %r' % self.global_decls)
        self.state_users = set()
    def find_state_users(self, node, loc):
        if isinstance(node, gcc.VarDecl):
            if node in self.global_decls:
                # store the state users for later replay, so that
                # we can eliminate duplicates
                # e.g. two references to "q" in "q += p"
                # and replay in source-location order:
                self.state_users.add( (loc, node) )
    def flush(self):
        # Emit warnings, sorted by source location:
        for loc, node in sorted(self.state_users,
                                key=lambda pair:pair[0]):
            gcc.inform(loc,
                       'use of global state "%s %s" here'
                       % (node.type, node))
def on_pass_execution(p, fn):
    if p.name == '*free_lang_data':
        sf = StateFinder()
        # Locate uses of such variables:
        for node in gcc.get_callgraph_nodes():
            fun = node.decl.function
            if fun:
                cfg = fun.cfg
                if cfg:
                    for bb in cfg.basic_blocks:
                        stmts = bb.gimple
                        if stmts:
                            for stmt in stmts:
                                 stmt.walk_tree(sf.find_state_users,
                                                stmt.loc)
                                                                 (continues on next page)
```

Given this sample C source file:

```
#include <stdio.h>
static int a_global;
struct {
 int f;
} bar;
extern int foo;
int test(int j)
{
 /* A local variable, which should *not* be reported: */
 int i;
 i = j * 4;
 return i + 1;
}
int test2(int p)
{
 static int q = 0;
 q += p;
  return p * q;
}
int test3(int k)
{
 /* We should *not* report about __FUNCTION__ here: */
printf("%s:%i:%s\n", __FILE__, __LINE__, __FUNCTION__);
}
int test4()
{
 return foo;
}
int test6()
{
 return bar.f;
}
struct banana {
int f;
};
const struct banana a_banana;
```

(continues on next page)

(continued from previous page)

```
int test7()
{
   return a_banana.f;
}
```

these warnings are emitted on stderr:

# CHAPTER 9

# Locations

#### gccutils.get\_src\_for\_loc(loc)

Given a gcc.Location, get the source line as a string (without trailing whitespace or newlines)

#### class gcc.Location

Wrapper around GCC's *location\_t*, representing a location within the source code. Use *gccutils*. *get\_src\_for\_loc()* to get at the line of actual source code.

The output from \_\_repr\_\_ looks like this:

gcc.Location(file='./src/test.c', line=42)

The output from\_\_str\_\_ looks like this:

./src/test.c:42

#### file

(string) Name of the source file (or header file)

#### line

(int) Line number within source file (starting at 1, not 0)

#### column

(int) Column number within source file (starting at 1, not 0)

#### $\verb"in_system_header"$

(bool) This attribute flags locations that are within a system header file. It may be of use when writing custom warnings, so that you can filter out issues in system headers, leaving just those within the user's code:

```
# Don't report on issues found in system headers:
if decl.location.in_system_header:
    return
```

#### offset\_column (self, offset)

Generate a new gcc.Location based on the caret location of this location, offsetting the column by the given amount.

From GCC 6 onwards, these values can represent both a caret and a range, e.g.:

```
a = (foo && bar)
```

#### \_\_init\_\_\_(self, caret, start, finish)

Construct a location, using the caret location of caret as the caret, and the start/finish of start and finish respectively:

compound\_loc = gcc.Location(caret, start, finish)

#### caret

(gcc.Location) The caret location within this location. In the above example, the caret is on the first '&' character.

#### start

(gcc.Location) The start location of this range. In the above example, the start is on the opening parenthesis.

#### finish

(gcc.Location) The finish location of this range. In the above example, the finish is on the closing parenthesis.

#### class gcc.RichLocation

Wrapper around GCC's *rich\_location*, representing one or more locations within the source code, and zero or more fix-it hints.

Note: gcc.RichLocation is only available from GCC 6 onwards

#### add\_fixit\_replace (self, new\_content)

Add a fix-it hint, suggesting replacement of the content covered by range 0 of the rich location with new\_content.

# CHAPTER 10

## Generating custom errors and warnings

#### gcc.warning(location, message, option=None)

Emits a compiler warning at the given gcc.Location, potentially controlled by a gcc.Option.

If no option is supplied (or None is supplied), then the warning is an unconditional one, always issued:

gcc.warning(func.start, 'this is an unconditional warning')

```
$ ./gcc-with-python script.py input.c
input.c:25:1: warning: this is an unconditional warning [enabled by default]
```

and will be an error if -Werror is supplied as a command-line argument to GCC:

```
$ ./gcc-with-python script.py -Werror input.c
input.c:25:1: error: this is an unconditional warning [-Werror]
```

It's possible to associate the warning with a command-line option, so that it is controlled by that option.

For example, given this Python code:

gcc.warning(func.start, 'Incorrect formatting', gcc.Option('-Wformat'))

if the given warning is enabled, a warning will be printed to stderr:

```
$ ./gcc-with-python script.py input.c
input.c:25:1: warning: incorrect formatting [-Wformat]
```

If the given warning is being treated as an error (through the usage of -Werror), then an error will be printed:

```
$ ./gcc-with-python script.py -Werror input.c
input.c:25:1: error: incorrect formatting [-Werror=format]
cc1: all warnings being treated as errors
```

```
$ ./gcc-with-python script.py -Werror=format input.c
input.c:25:1: error: incorrect formatting [-Werror=format]
ccl: some warnings being treated as errors
```

If the given warning is disabled, the warning will not be printed:

\$ ./gcc-with-python script.py -Wno-format input.c

**Note:** Due to the way GCC implements some options, it's not always possible for the plugin to fully disable some warnings. See *gcc.Option.is\_enabled* for more information.

The function returns a boolean, indicating whether or not anything was actually printed.

gcc.error(location, message)

Emits a compiler error at the given gcc.Location.

For example:

gcc.error(func.start, 'something bad was detected')

would lead to this error being printed to stderr:

```
$ ./gcc-with-python script.py input.c
input.c:25:1: error: something bad was detected
```

#### gcc.permerror(loc, str)

This is a wrapper around GCC's permerror function.

Expects an instance of gcc. Location (not None) and a string

Emit a "permissive" error at that location, intended for things that really ought to be errors, but might be present in legacy code.

In theory it's suppressable using "-fpermissive" at the GCC command line (which turns it into a warning), but this only seems to be legal for C++ source files.

Returns True if the warning was actually printed, False otherwise

#### gcc.inform (location, message)

This is a wrapper around GCC's inform function.

Expects an instance of gcc.Location or gcc.RichLocation, (not None) and a string

Emit an informational message at that location.

For example:

gcc.inform(stmt.loc, 'this is where X was defined')

would lead to this informational message being printed to stderr:

```
$ ./gcc-with-python script.py input.c
input.c:23:3: note: this is where X was defined
```

# CHAPTER 11

# Working with functions and control flow graphs

Many of the plugin events are called for each function within the source code being compiled. Each time, the plugin passes a *gcc.Function* instance as a parameter to your callback, so that you can work on it.

You can get at the control flow graph of a gcc. Function via its cfg attribute. This is an instance of gcc. Cfg.

#### class gcc.Function

Wrapper around one of GCC's struct function \*

#### cfg

An instance of gcc. Cfg for this function (or None during early passes)

#### decl

The declaration of this function, as a gcc.FunctionDecl

#### local\_decls

List of gcc. VarDec1 for the function's local variables. It does not contain arguments; for those see the *arguments* property of the function's *decl*.

Note that for locals with initializers, *initial* only seems to get set on those *local\_decls* that are static variables. For other locals, it appears that you have to go into the gimple representation to locate assignments.

#### start

The gcc.Location of the beginning of the function

#### end

The gcc.Location of the end of the function

#### funcdef\_no

Integer: a sequence number for profiling, debugging, etc.

#### class gcc.Cfg

A gcc.Cfg is a wrapper around GCC's *struct control\_flow\_graph*.

#### basic\_blocks

List of gcc.BasicBlock, giving all of the basic blocks within this CFG

#### entry

Instance of gcc.BasicBlock: the entrypoint for this CFG

exit

Instance of gcc.BasicBlock: the final one within this CFG

```
get_block_for_label(labeldecl)
```

Given a gcc.LabelDecl, get the corresponding gcc.BasicBlock

You can use gccutils.cfg\_to\_dot to render a gcc.Cfg as a graphviz diagram. It will render the diagram, showing each basic block, with source code on the left-hand side, interleaved with the "gimple" representation on the right-hand side. Each block is labelled with its index, and edges are labelled with appropriate flags.

For example, given this sample C code:

```
int
main(int argc, char **argv)
{
    int i;
    printf("argc: %i\n", argc);
    for (i = 0; i < argc; i++) {
        printf("argv[%i]: %s\n", argv[i]);
    }
    helper_function();
    return 0;
}</pre>
```

then the following Python code:

dot = gccutils.cfg\_to\_dot(fun.cfg)
gccutils.invoke\_dot(dot)

will render a CFG bitmap like this:

#### class gcc.BasicBlock

A gcc.BasicBlock is a wrapper around GCC's *basic\_block* type.

#### index

The index of the block (an int), as seen in the cfg\_to\_dot rendering.

#### preds

The list of predecessor gcc. Edge instances leading into this block

#### succs

The list of successor gcc. Edge instances leading out of this block

#### phi\_nodes

The list of gcc.GimplePhi phoney functions at the top of this block, if appropriate for this pass, or None

#### gimple

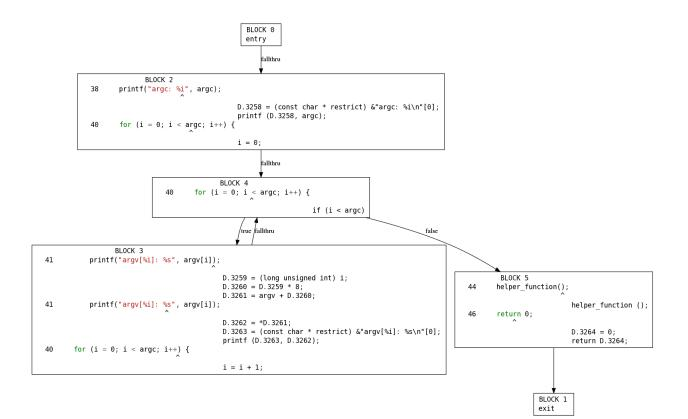
The list of gcc. Gimple instructions, if appropriate for this pass, or None

#### rtl

The list of gcc.Rtl expressions, if appropriate for this pass, or None

#### class gcc.Edge

A wrapper around GCC's edge type.



#### src

The source gcc.BasicBlock of this edge

#### dest

The destination gcc.BasicBlock of this edge

#### true\_value

Boolean: True if this edge is taken when a gcc. GimpleCond conditional is true, False otherwise

#### false\_value

Boolean: True if this edge is taken when a gcc. GimpleCond conditional is false, False otherwise

#### complex

Boolean: *True* if this edge is "special" e.g. due to exception-handling, or some other kind of "strange" control flow transfer, *False* otherwise

# CHAPTER 12

# gcc.Tree and its subclasses

The various language front-ends for GCC emit "tree" structures (which I believe are actually graphs), used throughout the rest of the internal representation of the code passing through GCC.

```
class gcc.Tree
```

A gcc. Tree is a wrapper around GCC's tree type

debug()

Dump the tree to stderr, using GCC's own diagnostic routines

type

Instance of gcc. Tree giving the type of the node

addr

(long) The address of the underlying GCC object in memory

The \_\_str\_\_ method is implemented using GCC's own pretty-printer for trees, so e.g.:

str(t)

might return:

'int <T531> (int, char \* \*)'

for a gcc.FunctionDecl

#### str\_no\_uid

A string representation of this object, like str(), but without including any internal UIDs.

This is intended for use in selftests that compare output against some expected value, to avoid embedding values that change into the expected output.

For example, given the type declaration above, where str(t) might return:

'int <T531> (int, char \* \*)'

where the UID "531" is liable to change from compile to compile, whereas *t.str\_no\_uid* has value:

'int <Txxx> (int, char \* \*)'

which won't arbitrarily change each time.

There are numerous subclasses of *gcc.Tree*, some with numerous subclasses of their own. Some important parts of the class hierarchy include:

Subclass	Meaning
gcc.Binary	A binary arithmetic expression, with numerous subclasses
gcc.Block	A symbol-binding block
gcc.Comparison	A relational operators (with various subclasses)
gcc.Constant	Subclasses for constants
gcc.Constructor	An aggregate value (e.g. in C, a structure or array initializer)
gcc.Declaration	Subclasses relating to declarations (variables, functions, etc)
gcc.Expression	Subclasses relating to expressions
gcc.IdentifierNode	A name
gcc.Reference	Subclasses for relating to reference to storage (e.g. pointer values)
gcc.SsaName	A variable reference for SSA analysis
gcc.Statement	Subclasses for statement expressions, which have side-effects
gcc.Type	Subclasses for describing the types of variables
gcc.Unary	Subclasses for unary arithmetic expressions

**Note:** Each subclass of *gcc.Tree* is typically named after either one of the *enum tree\_code\_class* or *enum tree\_code* values, with the names converted to Camel Case:

For example a *gcc.Binary* is a wrapper around a *tree* of type *tcc\_binary*, and a *gcc.PlusExpr* is a wrapper around a *tree* of type *PLUS\_EXPR*.

As of this writing, only a small subset of the various fields of the different subclasses have been wrapped yet, but it's generally easy to add new ones. To add new fields, I've found it easiest to look at *gcc/tree.h* and *gcc/print-tree.c* within the GCC source tree and use the *print\_node* function to figure out what the valid fields are. With that information, you should then look at *generate-tree-c.py*, which is the code that generates the Python wrapper classes (it's used when building the plugin to create *autogenerated-tree.c*). Ideally when exposing a field to Python you should also add it to the API documentation, and add a test case.

#### gccutils.pformat(tree)

This function attempts to generate a debug dump of a *gcc.Tree* and all of its "interesting" attributes, recursively. It's loosely modelled on Python's *pprint* module and GCC's own *debug\_tree* diagnostic routine using indentation to try to show the structure.

It returns a string.

It differs from *gcc.Tree.debug()* in that it shows the Python wrapper objects, rather than the underlying GCC data structures themselves. For example, it can't show attributes that haven't been wrapped yet.

Objects that have already been reported within this call are abbreviated to "..." to try to keep the output readable.

Example output:

```
<FunctionDecl

repr() = gcc.FunctionDecl('main')

superclasses = (<type 'gcc.Declaration'>, <type 'gcc.Tree'>)

.function = gcc.Function('main')

.location = /home/david/coding/gcc-python/test.c:15
```

(continues on next page)

```
(continued from previous page)
```

```
.name = 'main'
 .type = <FunctionType
            repr() = <gcc.FunctionType object at 0x2f62a60>
            str() = 'int <T531> (int, char * *)'
            superclasses = (<type 'gcc.Type'>, <type 'gcc.Tree'>)
            .name = None
            .type = <IntegerType
                       repr() = <gcc.IntegerType object at 0x2f629d0>
                       str() = 'int'
                       superclasses = (<type 'gcc.Type'>, <type 'gcc.Tree'>)
                       .const = False
                       .name = <TypeDecl
                                 repr() = gcc.TypeDecl('int')
                                  superclasses = (<type 'gcc.Declaration'>, <type</pre>
\leftrightarrow 'gcc.Tree'>)
                                  .location = None
                                  .name = 'int'
                                  .pointer = <PointerType
                                                repr() = <gcc.PointerType object at_</pre>
→0x2f62b80>
                                                str() = ' *'
                                                superclasses = (<type 'gcc.Type'>,
<type 'gcc.Tree'>)
                                                .dereference = ... ("gcc.TypeDecl(
\leftrightarrow 'int')")
                                                .name = None
                                                .type = ... ("gcc.TypeDecl('int')")
                                  .type = ... ('<gcc.IntegerType object at_
\rightarrow 0x2f629d0>')
                                >
                       .precision = 32
                       .restrict = False
                       .type = None
                       .unsigned = False
                       .volatile = False
                     >
          >
```

gccutils.pprint(tree)

Similar to gccutils.pformat(), but prints the output to stdout.

(should this be stderr instead? probably should take a stream as an arg, but what should the default be?)

# 12.1 Blocks

#### class gcc.Block

A symbol binding block, such as the global symbols within a compilation unit.

#### vars

The list of gcc. Tree for the declarations and labels in this block

## **12.2 Declarations**

#### class gcc.Declaration

A subclass of gcc. Tree indicating a declaration

Corresponds to the *tcc\_declaration* value of *enum tree\_code\_class* within GCC's own C sources.

#### name

(string) the name of this declaration

#### location

The gcc.Location for this declaration

#### is\_artificial

(bool) Is this declaration a compiler-generated entity, rather than one provided by the user?

An example of such an "artificial" declaration occurs within the arguments of C++ methods: the initial *this* argument is a compiler-generated *gcc.ParmDecl*.

#### is\_builtin

(bool) Is this declaration a compiler-builtin?

#### class gcc.FieldDecl

A subclass of gcc.Declaration indicating the declaration of a field within a structure.

#### name

(string) The name of this field

#### class gcc.FunctionDecl

A subclass of gcc.Declaration indicating the declaration of a function. Internally, this wraps a (struct tree\_function\_decl \*)

#### function

The gcc.Function for this declaration

#### arguments

List of gcc. ParmDecl representing the arguments of this function

#### result

The gcc.ResultDecl representing the return value of this function

#### fullname

**Note:** This attribute is only usable with C++ code. Attempting to use it from another language will lead to a *RuntimeError* exception.

(string) The "full name" of this function, including the scope, return type and default arguments.

For example, given this code:

```
namespace Example {
    struct Coord {
        int x;
        int y;
    };
    class Widget {
    public:
```

(continues on next page)

(continued from previous page)

```
void set_location(const struct Coord& coord);
};
```

};

#### set\_location's fullname is:

```
'void Example::Widget::set_location(const Example::Coord&)'
```

#### callgraph\_node

The gcc.CallgraphNode for this function declaration, or None

#### is\_public

(bool) For C++: is this declaration "public"

#### is\_private

(bool) For C++: is this declaration "private"

#### is\_protected

(bool) For C++: is this declaration "protected"

#### is\_static

(bool) For C++: is this declaration "static"

#### class gcc.ParmDecl

A subclass of gcc.Declaration indicating the declaration of a parameter to a function or method.

#### class gcc.ResultDecl

A subclass of *gcc.Declaration* declararing a dummy variable that will hold the return value from a function.

#### class gcc.VarDecl

A subclass of gcc. Declaration indicating the declaration of a variable (e.g. a global or a local).

#### initial

The initial value for this variable as a gcc. Constructor, or None

#### static

(boolean) Is this variable to be allocated with static storage?

#### class gcc.NamespaceDecl

A subclass of gcc. Declaration representing a C++ namespace

#### alias\_of

The gcc.NamespaceDecl which this namespace is an alias of or None if this namespace is not an alias.

#### declarations

**Note:** This attribute is only usable with non-alias namespaces. Accessing it on an alias will lead to a RuntimeError exception.

List of gcc.Declaration objects in this namespace. This attribute is only valid for nonaliases

#### namespaces

**Note:** This attribute is only usable with non-alias namespaces. Accessing it on an alias will lead to a RuntimeError exception.

List of gcc.NamespaceDecl objects nested in this namespace. This attribute is only valid for non-aliases

#### lookup (name)

Locate the given name within the namespace, returning a gcc. Tree or None

#### unalias()

Always returns a *gcc.NamespaceDecl* object which is not an alias. Returns self if this namespace is not an alias.

### 12.3 Types

#### class gcc.Type

A subclass of gcc. Tree indicating a type

Corresponds to the *tcc\_type* value of *enum tree\_code\_class* within GCC's own C sources.

#### name

The gcc.IdentifierNode for the name of the type, or None.

#### pointer

The gcc.PointerType representing the (this\_type \*) type

#### attributes

The user-defined attributes on this type (using GCC's *\_\_attribute* syntax), as a dictionary (mapping from attribute names to list of values). Typically this will be the empty dictionary.

#### sizeof

sizeof() this type, as an int, or raising TypeError for those types which don't have a well-defined size

**Note:** This attribute is not usable from within *lto1*; attempting to use it there will lead to a *RuntimeError* exception.

Additional attributes for various gcc. Type subclasses:

#### const

(Boolean) Does this type have the *const* modifier?

#### const\_equivalent

The gcc. Type for the const version of this type

#### volatile

(Boolean) Does this type have the volatile modifier?

#### volatile\_equivalent

The gcc. Type for the volatile version of this type

#### restrict

(Boolean) Does this type have the restrict modifier?

#### restrict\_equivalent

The gcc. Type for the restrict version of this type

#### unqualified\_equivalent

The gcc. Type for the version of this type that does not have any qualifiers.

The standard C types are accessible via class methods of *gcc*. *Type*. They are only created by GCC after plugins are loaded, and so they're only visible during callbacks, not during the initial run of the code. (yes, having them as class methods is slightly clumsy).

Each of the following returns a *gcc*. *Type* instance representing the given type (or None at startup before any passes, when the types don't yet exist)

Class method	С Туре
gcc.Type.void()	void
gcc.Type.size_t()	size_t
gcc.Type.char()	char
gcc.Type.signed_char()	signed char
gcc.Type.unsigned_char()	unsigned char
gcc.Type.double()	double
gcc.Type.float()	float
gcc.Type.short()	short
gcc.Type.unsigned_short()	unsigned short
gcc.Type.int()	int
gcc.Type.unsigned_int()	unsigned int
gcc.Type.long()	long
gcc.Type.unsigned_long()	unsigned long
gcc.Type.long_double()	long double
gcc.Type.long_long()	long long
gcc.Type.unsigned_long_long()	unsigned long long
gcc.Type.int128()	int128
gcc.Type.unsigned_int128()	unsigned int128
gcc.Type.uint32()	uint32
gcc.Type.uint64()	uint64

#### class gcc.IntegerType

Subclass of gcc. Type, adding a few properties:

#### unsigned

(Boolean) True for 'unsigned', False for 'signed'

#### precision

(int) The precision of this type in bits, as an int (e.g. 32)

#### signed\_equivalent

The gcc.IntegerType for the signed version of this type

**Note:** This attribute is not usable from within *lto1*; attempting to use it there will lead to a *RuntimeError* exception.

#### unsigned\_equivalent

The gcc.IntegerType for the unsigned version of this type

**Note:** This attribute is not usable from within *lto1*; attempting to use it there will lead to a *RuntimeError* exception.

#### max\_value

The maximum possible value for this type, as a gcc. IntegerCst

#### min\_value

The minimum possible value for this type, as a gcc. IntegerCst

#### class gcc.FloatType

Subclass of gcc. Type representing C's float and double types

#### precision

(int) The precision of this type in bits (32 for *float*; 64 for *double*)

#### class gcc.PointerType

Subclass of gcc. Type representing a pointer type, such as an *int* \*

#### dereference

The gcc. Type that this type points to. In the above example (int \*), this would be the int type.

#### class gcc.EnumeralType

Subclass of gcc. Type representing an enumeral type.

#### values

A list of tuple representing the constants defined in this enumeration. Each tuple consists of two elements; the first being the name of the constant, a gcc.IdentifierNode; and the second being the value, a gcc.Constant.

#### class gcc.ArrayType

Subclass of gcc. Type representing an array type. For example, in a C declaration such as:

char buf[16]

we have a gcc. VarDec1 for buf, and its type is an instance of gcc. ArrayType, representing char [16].

#### dereference

The gcc. Type that this type points to. In the above example, this would be the *char* type.

#### range

The gcc. Type that represents the range of the array's indices. If the array has a known range, then this will ordinarily be an gcc. IntegerType whose min\_value and max\_value are the (inclusive) bounds of the array. If the array does not have a known range, then this attribute will be None.

That is, in the example above, *range.min\_val* is 0, and *range.max\_val* is 15.

But, for a C declaration like:

extern char array[];

the type's range would be None.

#### class gcc.VectorType

#### dereference

The gcc. Type that this type points to

#### class gcc.FunctionType

Subclass of *gcc*. *Type* representing the type of a given function (or or a typedef to a function type, e.g. for callbacks).

See also gcc.FunctionType

The type attribute holds the return type.

#### is\_variadic

True if this type represents a variadic function. Note that for a variadic function, the final ... argument is not explicitly represented in *argument\_types*.

#### argument\_types

A tuple of gcc. Type instances, representing the function's argument types

#### gccutils.get\_nonnull\_arguments(funtype)

This is a utility function for working with the "nonnull" custom attribute on function types:

http://gcc.gnu.org/onlinedocs/gcc/Function-Attributes.html

Return a *frozenset* of 0-based integers, giving the arguments for which we can assume "nonnull-ness", handling the various cases of:

- the attribute isn't present (returning the empty frozenset)
- the attribute is present, without args (all pointer args are non-NULL)
- the attribute is present, with a list of 1-based argument indices (Note that the result is still 0-based)

#### class gcc.MethodType

Subclass of gcc. Type representing the type of a given method. Similar to gcc. FunctionType

The *type* attribute holds the return type.

#### argument\_types

A tuple of gcc. Type instances, representing the function's argument types

#### class gcc.RecordType

A compound type, such as a C struct

#### fields

The fields of this type, as a list of gcc.FieldDecl instances

#### methods

The methods of this type, as a list of gcc.MethodType instances

You can look up C structures by looking within the top-level *gcc.Block* within the current translation unit. For example, given this sample C code:

```
/* Example of a struct: */
struct test_struct {
    int a;
    char b;
    float c;
};
void foo()
{
}
```

then the following Python code:

```
import gcc
class TestPass(gcc.GimplePass):
    def execute(self, fn):
        print('fn: %r' % fn)
        for u in gcc.get_translation_units():
```

(continues on next page)

(continued from previous page)

```
for decl in u.block.vars:
               if isinstance(decl, gcc.TypeDecl):
                    # "decl" is a gcc.TypeDecl
                    # "decl.type" is a gcc.RecordType:
                   print(' type(decl): %s' % type(decl))
                   print(' type(decl.type): %s' % type(decl.type))
                   print(' decl.type.name: %r' % decl.type.name)
                   for f in decl.type.fields:
                       print('
                                type(f): %s' % type(f))
                                f.name: %r' % f.name)
                       print('
                       print('
                                   f.type: %s' % f.type)
                       print('
                                   type(f.type): %s' % type(f.type))
test_pass = TestPass(name='test-pass')
```

will generate this output:

```
fn: gcc.Function('foo')
 type(decl): <type 'gcc.TypeDecl'>
 type(decl.type): <type 'gcc.RecordType'>
 decl.type.name: gcc.IdentifierNode(name='test_struct')
   type(f): <type 'gcc.FieldDecl'>
     f.name: 'a'
     f.type: int
     type(f.type): <type 'gcc.IntegerType'>
   type(f): <type 'gcc.FieldDecl'>
     f.name: 'b'
     f.type: char
     type(f.type): <type 'gcc.IntegerType'>
   type(f): <type 'gcc.FieldDecl'>
     f.name: 'c'
      f.type: float
     type(f.type): <type 'gcc.RealType'>
```

# 12.4 Constants

class gcc.Constant

Subclass of gcc. Tree indicating a constant value.

Corresponds to the *tcc\_constant* value of *enum tree\_code\_class* within GCC's own C sources.

#### constant

The actual value of this constant, as the appropriate Python type:

Subclass	Python type
class ComplexCst	
class FixedCst	
class IntegerCst	int or long
class PtrmemCst	
class RealCst	float
class StringCst	str
class VectorCst	

# **12.5 Binary Expressions**

#### class gcc.Binary

Subclass of gcc. Tree indicating a binary expression.

Corresponds to the tcc\_binary value of enum tree\_code\_class within GCC's own C sources.

#### location

The gcc.Location for this binary expression

#### classmethod get\_symbol()

Get the symbol used in debug dumps for this gcc.Binary subclass, if any, as a str. A table showing these strings can be seen here.

Has subclasses for the various kinds of binary expression. These include:

Simple arithmetic:

Subclass	C/C++ operators	enum tree_code
class gcc.PlusExpr	+	PLUS_EXPR
class gcc.MinusExpr	-	MINUS_EXPR
class gcc.MultExpr	*	MULT_EXPR

Pointer addition:

Subclass	C/C++ operators	enum tree_code
class gcc.PointerPl	usExpr	POINTER_PLUS_EXPR

Various division operations:

Subclass	C/C++ operators
class gcc.TruncDivExr	
class gcc.CeilDivExpr	
class gcc.FloorDivExpr	
class gcc.RoundDivExpr	

The remainder counterparts of the above division operators:

Subclass	C/C++ operators
class gcc.TruncModExpr	
class gcc.CeilModExpr	
class gcc.FloorModExpr	
class gcc.RoundModExpr	

Division for reals:

Subclass	C/C++ operators
class gcc.RdivExpr	

Division that does not need rounding (e.g. for pointer subtraction in C):

Subclass	C/C++ operators
class gcc.ExactDivExpr	

Max and min:

Subclass	C/C++ operators
class gcc.MaxExpr	
class gcc.MinExpr	

Shift and rotate operations:

Subclass	C/C++ operators
class gcc.LrotateExpr	
class gcc.LshiftExpr	<<, <<=
class gcc.RrotateExpr	
class gcc.RshiftExpr	>>,>>=

Bitwise binary expressions:

Subclass	C/C++ operators
class gcc.BitAndExpr	&, &= (bitwise "and")
class gcc.BitIorExpr	I, I= (bitwise "or")
class gcc.BitXorExpr	^, ^= (bitwise "xor")

Other gcc.Binary subclasses:

Subclass	Usage
class gcc.CompareExpr	
class gcc.CompareGExpr	
class gcc.CompareLExpr	
class gcc.ComplexExpr	
class gcc.MinusNomodExpr	
class gcc.PlusNomodExpr	
class gcc.RangeExpr	
class gcc.UrshiftExpr	
class gcc.VecExtractevenExpr	
class gcc.VecExtractoddExpr	
<pre>class gcc.VecInterleavehighExpr</pre>	
class gcc.VecInterleavelowExpr	
class gcc.VecLshiftExpr	
<pre>class gcc.VecPackFixTruncExpr</pre>	
class gcc.VecPackSatExpr	
class gcc.VecPackTruncExpr	
class gcc.VecRshiftExpr	
class gcc.WidenMultExpr	
class gcc.WidenMultHiExpr	
class gcc.WidenMultLoExpr	
class gcc.WidenSumExpr	

# 12.6 Unary Expressions

#### class gcc.Unary

Subclass of gcc. Tree indicating a unary expression (i.e. taking a single argument).

Corresponds to the *tcc\_unary* value of *enum tree\_code\_class* within GCC's own C sources.

#### operand

The operand of this operator, as a gcc. Tree.

#### location

The gcc.Location for this unary expression

#### classmethod get\_symbol()

Get the symbol used in debug dumps for this gcc. Unary subclass, if any, as a str. A table showing these strings can be seen *here*.

Subclasses include:

Subclass	Meaning; C/C++ operators
class gcc.AbsExpr	Absolute value
class gcc.AddrSpaceConvertExpr	Conversion of pointers between address spaces
class gcc.BitNotExpr	~ (bitwise "not")
class gcc.CastExpr	
class gcc.ConjExpr	For complex types: complex conjugate
<pre>class gcc.ConstCastExpr</pre>	
class gcc.ConvertExpr	
class gcc.DynamicCastExpr	
class gcc.FixTruncExpr	Convert real to fixed-point, via truncation
class gcc.FixedConvertExpr	
class gcc.FloatExpr	Convert integer to real
class gcc.NegateExpr	Unary negation
class gcc.NoexceptExpr	
class gcc.NonLvalueExpr	
class gcc.NopExpr	
class gcc.ParenExpr	
class gcc.ReducMaxExpr	
class gcc.ReducMinExpr	
class gcc.ReducPlusExpr	
<pre>class gcc.ReinterpretCastExpr</pre>	
class gcc.StaticCastExpr	
class gcc.UnaryPlusExpr	Chapter 12. gcc.Tree and its subclasse

# 12.7 Comparisons

#### class gcc.Comparison

Subclass of gcc. Tree for comparison expressions

Corresponds to the *tcc\_comparison* value of *enum tree\_code\_class* within GCC's own C sources.

#### location

The gcc. Location for this comparison

#### classmethod get\_symbol()

Get the symbol used in debug dumps for this gcc.Comparison subclass, if any, as a str. A table showing these strings can be seen here.

Subclasses include:

Subclass	C/C++ operators
class EqExpr	==
class GeExpr	>=
class GtExpr	>
class LeExpr	<=
class LtExpr	<
class LtgtExpr	
class NeExpr	!=
class OrderedExpr	
class UneqExpr	
class UngeExpr	
class UngtExpr	
class UnleExpr	
class UnltExpr	
class UnorderedExpr	

## 12.8 References to storage

#### class gcc.Reference

Subclass of gcc. Tree for expressions involving a reference to storage.

Corresponds to the tcc\_reference value of enum tree\_code\_class within GCC's own C sources.

#### location

The gcc.Location for this storage reference

#### classmethod get\_symbol()

Get the symbol used in debug dumps for this gcc. Reference subclass, if any, as a str. A table showing these strings can be seen *here*.

#### class gcc.ArrayRef

A subclass of gcc.Reference for expressions involving an array reference:

```
unsigned char buffer[4096];
...
/* The left-hand side of this gcc.GimpleAssign is a gcc.ArrayRef: */
buffer[42] = 0xff;
```

#### array

The gcc. Tree for the array within the reference (gcc. VarDecl('buffer') in the example above)

#### index

The gcc. Tree for the index within the reference (gcc.IntegerCst(42) in the example above)

#### class gcc.ComponentRef

A subclass of gcc. Reference for expressions involving a field lookup.

This can mean either a direct field lookup, as in:

```
struct mystruct s;
...
s.idx = 42;
```

or dereferenced field lookup:

```
struct mystruct *p;
...
p->idx = 42;
```

#### target

The gcc. Tree for the container of the field (either s or \*p in the examples above)

#### field

The gcc.FieldDecl for the field within the target.

#### class gcc.MemRef

A subclass of gcc.Reference for expressions involving dereferencing a pointer:

int p, \*q; ... p = \*q;

#### operand

The gcc. Tree for the expression describing the target of the pointer

Other subclasses of gcc.Reference include:

Subclass	C/C++ operators
class ArrayRangeRef	
class AttrAddrExpr	
class BitFieldRef	
class ImagpartExpr	
class IndirectRef	
class MemberRef	
class OffsetRef	
class RealpartExpr	
class ScopeRef	
class TargetMemRef	
class UnconstrainedArrayRef	
class ViewConvertExpr	

# 12.9 Other expression subclasses

#### class gcc.Expression

Subclass of gcc. Tree indicating an expression that doesn't fit into the other categories.

Corresponds to the *tcc\_expression* value of *enum tree\_code\_class* within GCC's own C sources.

#### location

The gcc. Location for this expression

#### classmethod get\_symbol()

Get the symbol used in debug dumps for this *gcc.Expression* subclass, if any, as a *str*. A table showing these strings can be seen *here*.

Subclasses include:

Subclass	C/C++ operators
class gcc.AddrExpr	
class gcc.AlignofExpr	
class gcc.ArrowExpr	
class gcc.AssertExpr	
class gcc.AtEncodeExpr	
class gcc.BindExpr	
class gcc.CMaybeConstExpr	
class gcc.ClassReferenceExpr	
class gcc.CleanupPointExpr	
class gcc.CompoundExpr	
class gcc.CompoundLiteralExpr	
class gcc.CondExpr	
class gcc.CtorInitializer	
class gcc.DlExpr	
class gcc.DotProdExpr	
class gcc.DotstarExpr	
class gcc.EmptyClassExpr	
	Continued on next page

Continued on next page

	from previous page
Subclass	C/C++ operators
class gcc.ExcessPrecisionExpr	
class gcc.ExprPackExpansion	
class gcc.ExprStmt	
class gcc.FdescExpr	
class gcc.FmaExpr	
class gcc.InitExpr	
class gcc.MessageSendExpr	
class gcc.ModifyExpr	
class gcc.ModopExpr	
class gcc.MustNotThrowExpr	
class gcc.NonDependentExpr	
class gcc.NontypeArgumentPack	
class gcc.NullExpr	
class gcc.NwExpr	
class gcc.ObjTypeRef	
class gcc.OffsetofExpr	
	Continued on next page

Table 1 – continued from previous page

Subclass	C/C++ operators
class gcc.PolynomialChrec	
class gcc.PostdecrementExpr	
class gcc.PostincrementExpr	
class gcc.PredecrementExpr	
class gcc.PredictExpr	
class gcc.PreincrementExpr	
class gcc.PropertyRef	
class gcc.PseudoDtorExpr	
class gcc.RealignLoad	
class gcc.SaveExpr	
class gcc.ScevKnown	
class gcc.ScevNotKnown	
class gcc.SizeofExpr	
class gcc.StmtExpr	
class gcc.TagDefn	
class gcc.TargetExpr	
	Continued on next page

Table 1 – continued from previous page

Continued on next page

	d from previous page
Subclass	C/C++ operators
class gcc.TemplateIdExpr	
class gcc.ThrowExpr	
class gcc.TruthAndExpr	
class gcc.TruthAndifExpr	
class gcc.TruthNotExpr	
class gcc.TruthOrExpr	
class gcc.TruthOrifExpr	
class gcc.TruthXorExpr	
class gcc.TypeExpr	
class gcc.TypeidExpr	
class gcc.VaArgExpr	
class gcc.VecCondExpr	
class gcc.VecDlExpr	
class gcc.VecInitExpr	
class gcc.VecNwExpr	
class gcc.WidenMultMinusExpr	
	Continued on next page

Table 1 – continued from previous page

Subclass	C/C++ operators
class gcc.WidenMultPlusExpr	
class gcc.WithCleanupExpr	
class gcc.WithSizeExpr	

TODO

# 12.10 Statements

#### class gcc.Statement

A subclass of gcc. Tree for statements

Corresponds to the *tcc\_statement* value of *enum tree\_code\_class* within GCC's own C sources.

#### class gcc.CaseLabelExpr

A subclass of gcc. Statement for the case and default labels within a switch statement.

low

- for single-valued case labels, the value, as a gcc. Tree
- for range-valued case labels, the lower bound, as a gcc. Tree
- None for the default label

#### high

For range-valued case labels, the upper bound, as a gcc. Tree.

None for single-valued case labels, and for the default label

#### target

The target of the case label, as a gcc.LabelDecl

### 12.11 SSA Names

#### class gcc.SsaName

A subclass of *gcc.Tree* representing a variable references during SSA analysis. New SSA names are created every time a variable is assigned a new value.

#### var

The variable being referenced, as a gcc. VarDecl or gcc. ParmDecl

#### def\_stmt

The gcc. Gimple statement which defines this SSA name

#### version

An int value giving the version number of this SSA name

# CHAPTER 13

## Gimple statements

#### class gcc.Gimple

A statement, in GCC's Gimple representation.

The \_\_str\_\_ method is implemented using GCC's own pretty-printer for gimple, so e.g.:

str(stmt)

might return:

'D.3259 = (long unsigned int) i;'

#### loc

Source code location of this statement, as a gcc. Location (or None)

#### block

The lexical block holding this statement, as a gcc. Tree

#### exprtype

The type of the main expression computed by this statement, as a *gcc.Tree* (which might be gcc. VoidType)

#### str\_no\_uid

A string representation of this statement, like str(), but without including any internal UIDs.

This is intended for use in selftests that compare output against some expected value, to avoid embedding values that change into the expected output.

For example, given an assignment to a temporary, the *str(stmt)* for the gcc.GimpleAssign might be:

```
'D.3259 = (long unsigned int) i;'
```

where the UID "3259" is liable to change from compile to compile, whereas the *stmt.str\_no\_uid* has value:

'D.xxxx = (long unsigned int) i;'

which won't arbitrarily change each time.

walk\_tree (callback, \*args, \*\*kwargs)

Visit all gcc. Tree nodes associated with this statement, potentially more than once each. This will visit both the left-hand-side and right-hand-side operands of the statement (if any), and recursively visit any of their child nodes.

For each node, the callback is invoked, supplying the node, and any extra positional and keyword arguments passed to *walk\_tree*:

callback(node, \*args, \*\*kwargs)

If the callback returns a true value, the traversal stops, and that *gcc.Tree* is the result of the call to *walk\_tree*. Otherwise, the traversal continues, and *walk\_tree* eventually returns *None*.

gcc. Gimple has various subclasses, each corresponding to the one of the kinds of statement within GCC's internal representation.

The following subclasses have been wrapped for use from Python scripts:

Subclass	Meaning
gcc.GimpleAsm	One or more inline assembly statements
gcc.GimpleAssign	An assignment of an expression to an l-value:
	LHS = RHS1 EXPRCODE RHS2;
gcc.GimpleCall	A function call:
	[ LHS = ] FN(ARG1,, ARGN);
gcc.GimpleCond	A conditional jump, of the form:
	<pre>if (LHS EXPRCODE RHS) goto TRUE_LABEL_</pre>
gcc.GimpleLabel	A label statement (jump target):
	LABEL:
gcc.GimpleNop	The "do nothing" statement
gcc.GimplePhi	Used in the SSA passes:
	LHS = PHI <arg1,, argn="">;</arg1,,>
gcc.GimpleReturn	A "return" statement:
	RETURN [RETVAL];
gcc.GimpleSwitch	A switch statement:
	switch (INDEXVAR)
	{
	case LAB1:; break;
	 case LABN:; <b>break</b> ;
	default:
	}

There are some additional subclasses that have not yet been fully wrapped by the Python plugin (email the gcc-pythonplugin's mailing list if you're interested in working with these):

Subclass	Meaning
gcc.GimpleBind	A lexical scope
gcc.GimpleCatch	An exception handler
gcc.GimpleDebug	A debug statement
gcc.GimpleEhDispatch	Used in exception-handling
gcc.GimpleEhFilter	Used in exception-handling
gcc.GimpleEhMustNotThrow	Used in exception-handling
gcc.GimpleErrorMark	A dummy statement used for handling internal errors
gcc.GimpleGoto	An unconditional jump
gcc.GimpleOmpAtomicLoad	Used for implementing OpenMP
gcc.GimpleOmpAtomicStore	(ditto)
gcc.GimpleOmpContinue	(ditto)
gcc.GimpleOmpCritical	(ditto)
gcc.GimpleOmpFor	(ditto)
gcc.GimpleOmpMaster	(ditto)
gcc.GimpleOmpOrdered	(ditto)
gcc.GimpleOmpParallel	(ditto)
gcc.GimpleOmpReturn	(ditto)
gcc.GimpleOmpSection	(ditto)
gcc.GimpleOmpSections	(ditto)
gcc.GimpleOmpSectionsSwitch	(ditto)
gcc.GimpleOmpSingle	(ditto)
gcc.GimpleOmpTask	(ditto)
gcc.GimplePredict	A hint for branch prediction
gcc.GimpleResx	Resumes execution after an exception
gcc.GimpleTry	A try/catch or try/finally statement
gcc.GimpleWithCleanupExpr	Internally used when generating GIMPLE

## class gcc.GimpleAsm

Subclass of gcc. Gimple: a fragment of inline assembler code.

## string

The inline assembler code, as a str.

## class gcc.GimpleAssign

Subclass of gcc. Gimple: an assignment of an expression to an l-value:

LHS = RHS1 EXPRCODE RHS2;

## lhs

Left-hand-side of the assignment, as a gcc. Tree

## rhs

The operands on the right-hand-side of the expression, as a list of *gcc.Tree* instances (either of length 1 or length 2, depending on the expression).

## exprcode

The kind of the expression, as an gcc. Tree subclass (the type itself, not an instance)

## class gcc.GimpleCall

Subclass of gcc. Gimple: an invocation of a function, potentially assigning the result to an l-value:

[ LHS = ] FN(ARG1, ..., ARGN);

### lhs

Left-hand-side of the assignment, as a gcc. Tree, or None

## rhs

The operands on the right-hand-side of the expression, as a list of gcc. Tree instances

### fn

The function being called, as a gcc. Tree

### fndecl

The declaration of the function being called (if any), as a gcc. Tree

#### args

The arguments for the call, as a list of gcc. Tree

### noreturn

(boolean) Has this call been marked as not returning? (e.g. a call to exit)

### class gcc.GimpleReturn

Subclass of gcc.Gimple: a "return" statement, signifying the end of a gcc.BasicBlock:

RETURN [RETVAL];

### retval

The return value, as a gcc. Tree, or None.

### class gcc.GimpleCond

Subclass of gcc. Gimple: a conditional jump, of the form:

if (LHS EXPRCODE RHS) goto TRUE\_LABEL else goto FALSE\_LABEL

#### lhs

Left-hand-side of the comparison, as a gcc. Tree

#### exprcode

The comparison predicate, as a *gcc.Comparison* subclass (the type itself, not an instance). For example, the gcc.GimpleCond statement for this fragment of C code:

**if** (a == b)

would have stmt.exprcode == gcc.EqExpr

### rhs

The right-hand-side of the comparison, as a gcc. Tree

#### true\_label

The gcc.LabelDecl node used as the jump target for when the comparison is true

### false\_label

The gcc.LabelDecl node used as the jump target for when the comparison is false

Note that a C conditional of the form:

```
if (some_int) {suiteA} else {suiteB}
```

is implicitly expanded to:

if (some\_int != 0) {suiteA} else {suiteB}

and this becomes a gcc.GimpleCond with *lhs* as the integer, *exprcode* as *<type* 'gcc.NeExpr'>, and *rhs* as gcc.IntegerCst(0).

## class gcc.GimplePhi

Subclass of *gcc.Gimple* used in the SSA passes: a "PHI" or "phoney" function, for merging the various possible values a variable can have based on the edge that we entered this *gcc.BasicBlock* on:

LHS = PHI <ARG1, ..., ARGN>;

#### lhs

Left-hand-side of the assignment, as a gcc. SsaName

## args

A list of (gcc.Tree, gcc.Edge) pairs representing the possible (expr, edge) inputs. Each *expr* is either a gcc.SsaName or a gcc.Constant

## class gcc.GimpleSwitch

Subclass of gcc. Gimple: a switch statement, signifying the end of a gcc. BasicBlock:

```
switch (INDEXVAR)
{
  case LAB1: ...; break;
  ...
  case LABN: ...; break;
  default: ...
```

### indexvar

The index variable used by the switch statement, as a gcc. Tree

#### labels

The labels of the switch statement, as a list of gcc.CaseLabelExpr.

The initial label in the list is always the default.

## class gcc.GimpleLabel

Subclass of gcc. Gimple, representing a "label" statement:

.. py:attribute:: labels

The underlying gcc.LabelDecl node representing this jump target

## class gcc.GimpleAssign

Subclass of gcc. Gimple: an assignment of an expression to an l-value:

LHS = RHS1 EXPRCODE RHS2;

### lhs

Left-hand-side of the assignment, as a gcc. Tree

### rhs

The operands on the right-hand-side of the expression, as a list of *gcc.Tree* instances (either of length 1 or length 2, depending on the expression).

### exprcode

The kind of the expression, as an *gcc*. *Tree* subclass (the type itself, not an instance)

## class gcc.GimpleNop

Subclass of gcc. Gimple, representing a "do-nothing" statement (a.k.a. "no operation").

# CHAPTER 14

# Optimization passes

# 14.1 Working with existing passes

GCC organizes the optimization work it does as "passes", and these form trees: passes can have both successors and child passes.

There are actually five "roots" to this tree:

- The gcc.Pass holding all "lowering" passes, invoked per function within the callgraph, to turn high-level GIMPLE into lower-level forms (this wraps all\_lowering\_passes within gcc/passes.c).
- The gcc.Pass holding all "small IPA" passes, working on the whole callgraph (IPA is "Interprocedural Analysis"; all\_small\_ipa\_passes within gcc/passes.c)
- The gcc.Pass holding all regular IPA passes (all\_regular\_ipa\_passes within gcc/passes.c)
- The gcc.Pass holding those passes relating to link-time-optimization (all\_lto\_gen\_passes within gcc/passes.c)
- The "all other passes" gcc.Pass catchall, holding the majority of the passes. These are called on each function within the call graph (all\_passes within gcc/passes.c)

## classmethod gcc.Pass.get\_roots()

Returns a 5-tuple of *gcc.Pass* instances, giving the 5 top-level passes within GCC's tree of passes, in the order described above.

## classmethod gcc.Pass.get\_by\_name(name)

Get the gcc.Pass instance for the pass with the given name, raising ValueError if it isn't found

## class gcc.Pass

This wraps one of GCC's struct opt\_pass \* instances.

Beware: "pass" is a reserved word in Python, so use e.g. ps as a variable name for an instance of gcc.Pass

### name

The name of the pass, as a string

### sub

The first child pass of this pass (if any)

### next

The next sibling pass of this pass (if any)

## properties\_required

## properties\_provided

## properties\_destroyed

Currently these are int bitfields, expressing the flow of data betweeen the various passes.

They can be accessed using bitwise arithmetic:

```
if ps.properties_provided & gcc.PROP_cfg:
    print(fn.cfg)
```

## Here are the bitfield flags:

Mask	Meaning	Which	Which	
		pass sets	pass	
		this up?	clears	
			this?	
gcc.PROP_g	infspille <u>e</u> any GIMPLE grammar allowed?	(the fron-	"expand"	
		tend)		
gcc.PROP_g	inhlakecluftrol flow been lowered?	"lower"	"expand"	
	inhateeketeption-handling been lowered?	"eh"	"expand"	
-	for the gcc.Function have a non-None "cfg"?	"cfg"	"*free_cfg"	
gcc.PROP_r	efDroenwood haves data on which functions reference	"*refer-	(none)	
	which variables? (Dataflow analysis, aka DFA).	enced_vars"		
	This flag was removed in GCC 4.8			
gcc.PROP_s	sals the GIMPLE in SSA form?	"ssa"	"expand"	
gcc.PROP_r	oHave_allgesitical edges within the CFG been split?	"crited"	(none)	
gcc.PROP_r	tlls the function now in RTL form? (rather than	"expand"	"*clean_state"	,
	GIMPLE-SSA)			
gcc.PROP_g	in Hake_ Open MP directives been lowered into explicit	"om-	"expand"	
	calls to the runtime library (libgomp)	plower"		
gcc.PROP_c	fgAayowe reorganizing the CFG into a more efficient	"into_cfglay	oütõutof_cfglayoi	ut"
	order?			
gcc.PROP_g	inhipake_heperations on complex numbers been lowered	"cplxlower"	"cplxlower0"	
	to scalar operations?			

## static\_pass\_number

(int) The number of this pass, used as a fragment of the dump file name. This is assigned automatically for custom passes.

## dump\_enabled

(boolean) Is dumping enabled for this pass? Set this attribute to *True* to enable dumping. Not available from GCC 4.8 onwards

There are four subclasses of gcc.Pass:

## class gcc.GimplePass

Subclass of *gcc*. *Pass*, signifying a pass called per-function on the GIMPLE representation of that function.

### class gcc.RtlPass

Subclass of gcc. Pass, signifying a pass called per-function on the RTL representation of that function.

## class gcc.SimpleIpaPass

Subclass of gcc. Pass, signifying a pass called once (not per-function)

```
class gcc. IpaPass
```

Subclass of gcc. Pass, signifying a pass called once (not per-function)

# 14.2 Creating new optimization passes

You can create new optimization passes. This involves three steps:

- subclassing the appropriate gcc.Pass subclass (e.g. gcc.GimplePass)
- creating an instance of your subclass
- registering the instance within the pass tree, relative to another pass

Here's an example:

```
# Here's the (trivial) implementation of our new pass:
class MyPass(gcc.GimplePass):
    # This is optional.
    # If present, it should return a bool, specifying whether or not
    # to execute this pass (and any child passes)
    def gate(self, fun):
        print('gate() called for %r' % fun)
        return True
    def execute(self, fun):
        print('execute() called for %r' % fun)
    # We now create an instance of the class:
    my_pass = MyPass(name='my-pass')
    # ...and wire it up, after the "cfg" pass:
    my_pass.register_after('cfg')
```

For gcc. GimplePass and gcc. RtlPass, the signatures of gate and execute are:

gate (self, fun)
execute (self, fun)

where fun is a gcc. Function.

For gcc. SimpleIpaPass and gcc. IpaPass, the signature of gate and execute are:

gate (self)
execute (self)

**Warning:** Unfortunately it doesn't appear to be possible to implement *gate()* for *gcc.IpaPass* yet; for now, the *gate()* method on such passes will not be called. See http://gcc.gnu.org/bugzilla/show\_bug.cgi?id=54959

If an unhandled exception is raised within gate or execute, it will lead to a GCC error:

```
/home/david/test.c:36:1: error: Unhandled Python exception raised calling 'execute'_
→method
Traceback (most recent call last):
File "script.py", line 79, in execute
dot = gccutils.tree_to_dot(fun)
NameError: global name 'gccutils' is not defined
```

gcc.Pass.register\_after(name[, instance\_number=0])

Given the name of another pass, register this gcc. Pass to occur immediately after that other pass.

If the other pass occurs multiple times, the pass will be inserted at the specified instance number, or at every instance, if supplied 0.

**Note:** The other pass must be of the same kind as this pass. For example, if it is a subclass of *gcc*. *GimplePass*, then this pass must also be a subclass of *gcc*. *GimplePass*.

If they don't match, GCC won't be able to find the other pass, giving an error like this:

ccl: fatal error: pass 'ssa' not found but is referenced by new pass 'my-ipa-pass'

where we attempted to register a gcc. IpaPass subclass relative to 'ssa', which is a gcc. GimplePass

```
gcc.Pass.register_before(name, instance_number=0))
```

As above, but this pass is registered immediately before the referenced pass.

gcc.Pass.replace(name[, instance\_number=0])
As above, but replace the given pass. This method is included for completeness; the result is unlikely to work
well.

# 14.3 Dumping per-pass information

GCC has a logging framework which supports per-pass logging ("dump files").

By default, no logging is done; dumping must be explicitly enabled.

Dumping of passes can be enabled from the command-line in groups:

- *-fdump-tree-all* enables dumping for all gcc. GimplePass (both builtin, and custom ones from plugins)
- -fdump-rtl-all is similar, but for all gcc.Rt1Pass
- -fdump-ipa-all as above, but for all gcc. IpaPass and gcc. SimpleIpaPass

For more information, see http://gcc.gnu.org/onlinedocs/gcc/Debugging-Options.html

It's not possible to directly enable dumping for a custom pass from the command-line (it would require adding new GCC command-line options). However, your script *can* directly enable dumping for a custom pass by writing to the *dump\_enabled* attribute (perhaps in response to the arguments passed to plugin, or a driver script).

If enabled for a pass, then a file is written to the same directory as the output file, with a name based on the input file and the pass number.

For example, given a custom gcc. Pass with name 'test-pass', then when input.c is compiled to build/output.o:

\$ gcc -fdump-tree-all -o build/output.o src/input.c

then a dump file *input.c.225t.test-pass* will be written to the directory *build*. In this case, 225 is the *static\_pass\_number* field, "*t*" signifies a tree pass, with the pass name appearing as the suffix.

gcc.dump(obj)

Write str() of the argument to the current dump file. No newlines or other whitespace are added.

Note that dumping is disabled by default; in this case, the call will do nothing.

```
gcc.get_dump_file_name()
```

Get the name of the current dump file.

If called from within a pass for which dumping is enabled, it will return the filename in string form.

If dumping is disabled for this pass, it will return None.

The typical output of a dump file will contain:

;; Function bar (bar)
(dumped information when handling function bar goes here)
;; Function foo (foo)
(dumped information when handling function foo goes here)

For example:

```
class TestPass(gcc.GimplePass):
    def execute(self, fun):
        # Dumping of strings:
        gcc.dump('hello world')
        # Dumping of other objects:
        gcc.dump(42)
ps = TestPass(name='test-pass')
ps.register_after('cfg')
ps.dump_enabled = True
```

### would have a dump file like this:

```
;; Function bar (bar)
hello world42
;; Function foo (foo)
hello world42
```

Alternatively, it can be simpler to create your own logging system, given that one can simply open a file and write to it.

### gcc.get\_dump\_base\_name()

Get the base file path and name prefix for GCC's dump files.

You can use this when creating non-standard logfiles and other output.

For example, the libcpychecker code can write HTML reports on reference-counting errors within a function, writing the output to a file named:

given fun, a gcc. Function.

By default, this is the name of the input file, but within the output file's directory. (It can be overridden using the *-dumpbase* command-line option).

# CHAPTER 15

# Working with callbacks

One way to work with GCC from the Python plugin is via callbacks. It's possible to register callback functions, which will be called when various events happen during compilation.

For example, it's possible to piggyback off of an existing GCC pass by using gcc.PLUGIN\_PASS\_EXECUTION to piggyback off of an existing GCC pass.

gcc.register\_callback (event\_id, function [, extraargs], \*\*kwargs)

Wire up a python function as a callback. It will be called when the given event occurs during compilation. For some events, the callback will be called just once; for other events, the callback is called once per function within the source code being compiled. In the latter case, the plugin passes a *gcc.Function* instance as a parameter to your callback, so that you can work on it:

The exact arguments passed to your callback vary: consult the documentation for the particular event you are wiring up to (see below).

You can pass additional arguments when registering the callback - they will be passed to the callback after any normal arguments. This is denoted in the descriptions of events below by *\*extraargs*.

You can also supply keyword arguments: they will be passed on as keyword arguments to the callback. This is denoted in the description of events below by *\*\*kwargs*.

The various events are exposed as constants within the gcc module and directly wrap GCC's plugin mechanism.

The following GCC events are currently usable from the Python plugin via gcc.register\_callback():

ID	Meaning
gcc.PLUGIN_ATTRIBUTES	For creating custom GCC attributes
gcc.PLUGIN_PRE_GENERICIZE	For working with the AST in the C and C++ frontends
gcc.PLUGIN_PASS_EXECUTION	Called before each pass is executed
gcc.PLUGIN_FINISH_UNIT	At the end of working with a translation unit (aka source file)
gcc.PLUGIN_FINISH_TYPE	After a type has been parsed
gcc.PLUGIN_FINISH_DECL	After a declaration has been parsed (GCC 4.7 or later)
gcc.PLUGIN_FINISH	Called before GCC exits

### gcc.PLUGIN\_ATTRIBUTES

Called when GCC is creating attributes for use with its non-standard \_\_attribute\_\_(()) syntax.

If you want to create custom GCC attributes, you should register a callback on this event and call gcc. register\_attribute() from within that callback, so that they are created at the same time as the GCC's built-in attributes.

No arguments are passed to your callback other than those that you supply yourself when registering it:

(\**extraargs*, \*\**kwargs*)

See creating custom GCC attributes for examples and more information.

## gcc.PLUGIN\_PASS\_EXECUTION

Called when GCC is about to run one of its passes.

Arguments passed to the callback are:

(ps, fun, \*extraargs, \*\*kwargs)

where *ps* is a *gcc.Pass* and *fun* is a *gcc.Function*. Your callback will typically be called many times: there are many passes, and each can be invoked zero or more times per function (in the code being compiled)

More precisely, some passes have a "gate check": the pass first checks a condition, and only executes if the condition is true.

Any callback registered with gcc.PLUGIN\_PASS\_EXECUTION will get called if this condition succeeds.

The actual work of the pass is done after the callbacks return.

In pseudocode:

```
if pass.has_gate_condition:
    if !pass.test_gate_condition():
        return
invoke_all_callbacks()
actually_do_the_pass()
```

For passes working on individual functions, all of the above is done per-function.

To connect to a specific pass, you can simply add a conditional based on the name of the pass:

```
import gcc
def my_callback(ps, fun):
    if ps.name != '*warn_function_return':
        # Not the pass we want
        return
    # Do something here
    print(fun.decl.name)
```

(continues on next page)

(continued from previous page)

## gcc.PLUGIN\_PRE\_GENERICIZE

Arguments passed to the callback are:

(fndecl, \*extraargs, \*\*kwargs)

where *fndecl* is a *gcc*. *Tree* representing a function declaration within the source code being compiled.

## gcc.PLUGIN\_FINISH\_UNIT

Called when GCC has finished compiling a particular translation unit.

Arguments passed to the callback are:

(\*extraargs, \*\*kwargs)

## gcc.PLUGIN\_FINISH\_DECL

Note: Only available in GCC 4.7 onwards.

Called when GCC has finished compiling a declaration (variables, functions, parameters to functions, types, etc)

Arguments passed to the callback are:

(decl, \*extraargs, \*\*kwargs)

where *decl* is a gcc.Declaration.

## gcc.PLUGIN\_FINISH\_TYPE

Called when GCC has finished parsing a type. Arguments to the callback are:

(type, \*extraargs, \*\*kwargs)

where *type* is a *gcc*. *Type*.

## gcc.PLUGIN\_FINISH

Called before GCC exits.

Arguments passed to the callback are:

(\*extraargs, \*\*kwargs)

The remaining GCC events aren't yet usable from the plugin; an attempt to register a callback on them will lead to an exception being raised. Email the gcc-python-plugin's mailing list if you're interested in working with these):

ID	Meaning
gcc.PLUGIN_PASS_MANAGER_SETUP	To hook into pass manager
gcc.PLUGIN_INFO	Information about the plugin
gcc.PLUGIN_GGC_START	For interacting with GCC's garbage collector
gcc.PLUGIN_GGC_MARKING	(ditto)
gcc.PLUGIN_GGC_END	(ditto)
gcc.PLUGIN_REGISTER_GGC_ROOTS	(ditto)
gcc.PLUGIN_REGISTER_GGC_CACHES	(ditto)
gcc.PLUGIN_START_UNIT	Called before processing a translation unit (aka source file)
gcc.PLUGIN_PRAGMAS	For registering pragmas
gcc.PLUGIN_ALL_PASSES_START	Called before the first pass of the "all other passes" gcc.Pass
	catchall
gcc.PLUGIN_ALL_PASSES_END	Called after last pass of the "all other passes" gcc. Pass catchall
gcc.PLUGIN_ALL_IPA_PASSES_START	Called before the first IPA pass
gcc.PLUGIN_ALL_IPA_PASSES_END	Called after last IPA pass
gcc.PLUGIN_OVERRIDE_GATE	Provides a way to disable a built-in pass
gcc.PLUGIN_EARLY_GIMPLE_PASSES_ST	ART
gcc.PLUGIN_EARLY_GIMPLE_PASSES_EN	þ
gcc.PLUGIN_NEW_PASS	

# CHAPTER 16

# Creating custom GCC attributes

GNU C supports a non-standard \_\_attribute\_\_(()) syntax for marking declarations with additional information that may be of interest to the optimizer, and for checking the correctness of the code.

The GCC Python plugin allows you to create custom attributes, which may be of use to your scripts: you can use this to annotate C code with additional information. For example, you could create a custom attribute for functions describing the interaction of a function on mutex objects:

```
extern void some_function(void)
   __attribute__((claims_mutex("io")));
extern void some_other_function(void)
   __attribute__((releases_mutex("io")));
```

and use this in a custom code-checker.

Custom attributes can take string and integer parameters. For example, the above custom attributes take a single string parameter. A custom attribute can take more than one parameter, or none at all.

To create custom attributes from Python, you need to wire up a callback response to the *gcc.PLUGIN\_ATTRIBUTES* event:

This callback should then call *gcc.register\_attribute()* to associate the name of the attribute with a Python callback to be called when the attribute is encountered in C code.

gcc.register\_attribute(name, min\_length, max\_length, decl\_required, type\_required, function\_type\_required, callable)

Registers a new GCC attribute with the given *name*, usable in C source code via \_\_attribute\_\_(()).

Parameters

- **name** (*str*) the name of the new attribute
- min\_length (*int*) the minimum number of arguments expected when the attribute is used

- **max\_length** (*int*) the maximum number of arguments expected when the attribute is used (-1 for no maximum)
- decl\_required -
- type\_required -
- function\_type\_required -
- **callable** (*a callable object*, *such as a function*) the callback to be invoked when the attribute is seen

In this example, we can simply print when the attribute is seen, to verify that the callback mechanism is working:

Putting it all together, here is an example Python script for the plugin:

```
import gcc
# Verify that we can register custom attributes:
def attribute_callback_for_claims_mutex(*args):
    print('attribute_callback_for_claims_mutex called: args: %s' % (args, ))
def attribute_callback_for_releases_mutex(*args):
    print ('attribute_callback_for_releases_mutex_called: args: %s' % (args,...
→))
def register_our_attributes():
    gcc.register_attribute('claims_mutex',
                           1, 1,
                           False, False, False,
                           attribute_callback_for_claims_mutex)
    gcc.register_attribute('releases_mutex',
                           1, 1,
                           False, False, False,
                           attribute_callback_for_releases_mutex)
# Wire up our callback:
gcc.register_callback(gcc.PLUGIN_ATTRIBUTES,
                      register_our_attributes)
```

Compiling this test C source file:

leads to this output from the script:

# 16.1 Using the preprocessor to guard attribute usage

Unfortunately, the above C code will only work when it is compiled with the Python script that adds the custom attributes.

You can avoid this by using *gcc.define\_macro()* to pre-define a preprocessor name (e.g. "WITH\_ATTRIBUTE\_CLAIMS\_MUTEX") at the same time as when you define the attribute:

```
import gcc
def attribute_callback_for_claims_mutex(*args):
    print('attribute_callback_for_claims_mutex called: args: %s' % (args, ))
def attribute_callback_for_releases_mutex(*args):
    print('attribute_callback_for_releases_mutex called: args: %s' % (args,__
\rightarrow))
def register_our_attributes():
    gcc.register_attribute('claims_mutex',
                           1, 1,
                           False, False, False,
                           attribute_callback_for_claims_mutex)
    gcc.define_macro('WITH_ATTRIBUTE_CLAIMS_MUTEX')
    gcc.register_attribute('releases_mutex',
                            1, 1,
                           False, False, False,
                           attribute_callback_for_releases_mutex)
    gcc.define_macro('WITH_ATTRIBUTE_RELEASES_MUTEX')
# Wire up our callback:
gcc.register_callback(gcc.PLUGIN_ATTRIBUTES,
```

(continues on next page)

(continued from previous page)

```
register_our_attributes)
```

This way the user can write this C code instead, and have it work both with and without the Python script:

```
#if defined(WITH_ATTRIBUTE_CLAIMS_MUTEX)
 #define CLAIMS_MUTEX(x) __attribute__((claims_mutex(x)))
#else
 #define CLAIMS_MUTEX(x)
#endif
#if defined(WITH_ATTRIBUTE_RELEASES_MUTEX)
#define RELEASES_MUTEX(x) __attribute__((releases_mutex(x)))
#else
#define RELEASES_MUTEX(x)
#endif
/* Function declarations with custom attributes: */
extern void some_function(void)
    CLAIMS_MUTEX("io");
extern void some_other_function(void)
    RELEASES_MUTEX("io");
extern void yet_another_function(void)
    CLAIMS_MUTEX("db")
    CLAIMS_MUTEX("io")
    RELEASES_MUTEX("io");
```

giving this output from the script:

# CHAPTER 17

# Usage example: a static analysis tool for CPython extension code

**Note:** This code is under heavy development, and still contains bugs. It is not unusual to see Python tracebacks when running the checker. You should verify what the checker reports before acting on it: it could be wrong.

An example of using the plugin is a static analysis tool I'm working on which checks the C source of CPython extension modules for common coding errors.

This was one of my main motivations for writing the GCC plugin, and I often need to extend the plugin to support this use case.

For this reason, the checker is embedded within the gcc-python source tree itself for now:

- gcc-with-cpychecker is a harness script, which invokes GCC, adding the arguments necessary to use the Python plugin, using the *libcpychecker* Python code
- the *libcpychecker* subdirectory contains the code that does the actual work
- various test cases (in the source tree, below *tests/cpychecker*)

# 17.1 gcc-with-cpychecker

gcc-with-cpychecker is a harness script, which invokes GCC, adding the arguments necessary to use the Python plugin, using the *libcpychecker* Python code

You should be able to use the checker on arbitrary CPython extension code by replacing "gcc" with "gcc-withcpychecker" in your build with something like:

make CC=/path/to/built/plugin/gcc-with-cpychecker

to override the Makefile variable CC.

You may need to supply an absolute path, especially if the "make" recursively invokes "make" within subdirectories (thus having a different working directory).

Similarly, for projects that use distutils, the code is typically built with an invocation like this:

python setup.py build

This respects the environment variable *CC*, so typically you can replace the above with something like this in order to add the additional checks:

CC=/path/to/built/plugin/gcc-with-cpychecker python setup.py build

## 17.1.1 Additional arguments for gcc-with-cpychecker

```
--maxtrans <int>
```

Set the maximum number of transitions to consider within each function before pruning the analysis tree. You may need to increase this limit for complicated functions.

--dump-json

Dump a JSON representation of any problems. For example, given a function *foo.c*, if any warnings or errors are found in function *bar*, a file *foo.c.bar.json* will be written out in JSON form.

# 17.2 Reference-count checking

The checker attempts to analyze all possible paths through each function, tracking the various PyObject \* objects encountered.

For each path through the function and PyObject\*, it determines what the reference count ought to be at the end of the function, issuing warnings for any that are incorrect.

The warnings are in two forms: the classic textual output to GCC's standard error stream, together with an HTML report indicating the flow through the function, in graphical form.

For example, given this buggy C code:

```
PyObject *
test(PyObject *self, PyObject *args)
{
    PyObject *list;
   PyObject *item;
    list = PyList_New(1);
    if (!list)
        return NULL;
   item = PyLong_FromLong(42);
    /* This error handling is incorrect: it's missing an
       invocation of Py_DECREF(list): */
    if (!item)
        return NULL;
    /* This steals a reference to item; item is not leaked when we get here: */
    PyList_SetItem(list, 0, item);
    return list;
}
```

the checker emits these messages to stderr:

```
input.c: In function 'test':
input.c:38:1: warning: ob_refcnt of '*list' is 1 too high [enabled by default]
input.c:38:1: note: was expecting final ob_refcnt to be N + 0 (for some unknown N)
```

(continues on next page)

(continued from previous page)

```
input.c:38:1: note: but final ob_refcnt is N + 1
input.c:27:10: note: PyListObject allocated at:
                                                    list = PyList New(1);
input.c:27:10: note: when PyList_New() succeeds at: list = PyList_New(1);
input.c:27:10: note: ob_refcnt is now refs: 1 + N where N >= 0
input.c:28:8: note: taking False path at:
                                             if (!list)
input.c:30:10: note: reaching:
                                item = PyLong_FromLong(42);
input.c:30:10: note: when PyLong_FromLong() fails at:
                                                          item = PyLong_FromLong(42);
input.c:33:8: note: taking True path at:
                                             if (!item)
input.c:34:9: note: reaching:
                                      return NULL;
input.c:38:1: note: returning
input.c:24:1: note: graphical error report for function 'test' written out to 'input.
→c.test-refcount-errors.html'
```

along with this HTML report (as referred to by the final line on stderr):

File: input.c Function: test Error: ob\_refcnt of '\*list' is 1 too high 22 Pv0biect \* 23 test(Py0bject \*self, Py0bject \*args) 24 { Py0bject \*list; 25 26 PyObject \*item; 27 list = PyList\_New(1); when PyList\_New() succeeds PyListObject allocated at: list = PyList\_New(1); ob\_refcnt is now refs: 1 + N where N >= 0 28 if (!list) taking False path 29 return NULL; 30 item = PyLong\_FromLong(42); when PyLong FromLong() fails 31 This error handling is incorrect: it's missing an vocation of Py DECREF(list): \*/ 32 33 if (!item) taking True path 34 return NULL; 35 This steals a reference to item; item is not leaked when we get here: \*/ PyList SetItem(list, 0, item); 36 37 return list; 38 } ob refent of '\*list' is 1 too high was expecting final ob\_refent to be N + 0 (for some unknown N) but final ob\_refcnt is N + 1

The HTML report is intended to be relatively self-contained, and thus easy to attach to bug tracking systems (it embeds its own CSS inline, and references the JavaScript it uses via URLs to the web).

**Note:** The arrow graphics in the HTML form of the report are added by using the JSPlumb JavaScript library to generate HTML 5 <canvas> elements. You may need a relatively modern browser to see them.

**Note:** The checker tracks reference counts in an abstract way, in two parts: a part of the reference count that it knows about within the context of the function, along with a second part: all of the other references held by the rest of the program.

For example, in a call to PyInt\_FromLong(0), it is assumed that if the call succeeds, the object has a reference count of 1 + N, where N is some unknown amount of other references held by the rest of the program. The checker knows that  $N \ge 0$ .

If the object is then stored in an opaque container which is known to increment the reference count, the checker can say that the reference count is then 1 + (N+1).

If the function then decrements the reference count (to finish transferring the reference to the opaque container), the checker now treats the object as having a reference count of 0 + (N+1): it no longer owns any references on the object, but the reference count is actually unchanged relative to the original 1 + N amount. It also knows, given that  $N \ge 0$  that the actual reference count is  $\ge 1$ , and thus the object won't (yet) be deallocated.

## 17.2.1 Assumptions and configuration

For any function returning a PyObject\*, it assumes that the PyObject\* should be either a new reference to an object, or NULL (with an exception set) - the function's caller should "own" a reference to that object. For all other PyObject\*, it assumes that there should be no references owned by the function when the function terminates.

It will assume this behavior for any function (or call through a function pointer) that returns a PyObject\*.

It is possible to override this behavior using custom compiler attributes as follows:

## Marking functions that return borrowed references

The checker provides a custom GCC attribute:

```
__attribute__((cpychecker_returns_borrowed_ref))
```

which can be used to mark function declarations:

```
/* The checker automatically defines this preprocessor name when creating
    the custom attribute: */
#if defined(WITH_CPYCHECKER_RETURNS_BORROWED_REF_ATTRIBUTE)
    #define CPYCHECKER_RETURNS_BORROWED_REF \
    __attribute__((cpychecker_returns_borrowed_ref))
#else
    #define CPYCHECKER_RETURNS_BORROWED_REF
#endif
PyObject *foo(void)
    CPYCHECKER_RETURNS_BORROWED_REF;
```

Given the above, the checker will assume that invocations of foo() are returning a borrowed reference (or NULL), rather than a new reference. It will also check that this is that case when verifying the implementation of foo() itself.

## Marking functions that steal references to their arguments

The checker provides a custom GCC attribute:

```
_attribute__((cpychecker_steals_reference_to_arg(n)))
```

which can be used to mark function declarations:

```
/* The checker automatically defines this preprocessor name when creating
    the custom attribute: */
#if defined(WITH_CPYCHECKER_STEALS_REFERENCE_TO_ARG_ATTRIBUTE)
    #define CPYCHECKER_STEALS_REFERENCE_TO_ARG(n) \
    __attribute__((cpychecker_steals_reference_to_arg(n)))
#else
    #define CPYCHECKER_STEALS_REFERENCE_TO_ARG(n)
#endif
extern void foo(PyObject *obj)
    CPYCHECKER_STEALS_REFERENCE_TO_ARG(1);
```

Given the above, the checker will assume that invocations of foo() steal a reference to the first argument (obj). It will also verify that this is the case when analyzing the implementation of foo() itself.

More then one argument can be marked:

```
extern void bar(int i, PyObject *obj, int j, PyObject *other)
CPYCHECKER_STEALS_REFERENCE_TO_ARG(2)
CPYCHECKER_STEALS_REFERENCE_TO_ARG(4);
```

The argument indices are 1-based (the above example is thus referring to obj and to other).

All such arguments to the attribute should be PyObject \* (or a pointer to a derived structure type).

It is assumed that such references are stolen for all possible outcomes of the function - if a function can either succeed or fail, the reference is stolen in both possible worlds.

# 17.3 Error-handling checking

The checker has knowledge of much of the CPython C API, and will generate a trace tree containing many of the possible error paths. It will issue warnings for code that appears to not gracefully handle an error.

```
(TODO: show example)
```

As noted above, it assumes that any function that returns a PyObject \* can return can either NULL (setting an exception), or a new reference. It knows about much of the other parts of the CPython C API, including many other functions that can fail.

The checker will emit warnings for various events:

- if it detects a dereferencing of a NULL value
- if a NULL value is erroneously passed to various CPython API entrypoints which are known to implicitly dereference those arguments (which would lead to a segmentation fault if that code path were executed):

(continued from previous page)

- if it detects that an uninitialized local variable has been used
- if it detects access to an object that has been deallocated, or such an object being returned:

```
input.c: In function 'test':
input.c:43:1: warning: returning pointer to deallocated memory
input.c:29:15: note: when PyLong_FromLong() succeeds at:
                                                            PyObject *tmp =
\rightarrow PyLong_FromLong(0x1000);
input.c:31:8: note: taking False path at:
                                              if (!tmp) {
input.c:39:5: note: reaching: Py_DECREF(tmp);
input.c:39:5: note: when taking False path at:
                                                   Py_DECREF(tmp);
input.c:39:5: note: reaching:
                                 Py_DECREF(tmp);
input.c:39:5: note: calling tp_dealloc on PyLongObject allocated at input.c:29.
         Py_DECREF(tmp);
⊶at:
input.c:42:5: note: reaching:
                                return tmp;
input.c:43:1: note: returning
input.c:39:5: note: memory deallocated here
input.c:27:1: note: graphical error report for function 'returning_dead_object'_
↔written out to 'input.c.test.html'
```

# 17.4 Errors in exception-handling

The checker keeps track of the per-thread exception state. It will issue a warning about any paths through functions returning a PyObject\* that return NULL for which the per-thread exception state has not been set:

input.c: In function 'test': input.c:32:5: warning: returning (PyObject\*)NULL without setting an exception

The checker does not emit the warning for cases where it is known that such behavior is acceptable. Currently this covers functions used as tp\_iternext callbacks of a PyTypeObject.

If you have a helper function that always sets an exception, you can mark this property using a custom GCC attribute:

```
__attribute__((cpychecker_sets_exception))
```

which can be used to mark function declarations.

```
/* The checker automatically defines this preprocessor name when creating
    the custom attribute: */
#if defined(WITH_CPYCHECKER_SETS_EXCEPTION_ATTRIBUTE)
    #define CPYCHECKER_SETS_EXCEPTION \
    __attribute__((cpychecker_sets_exception))
#else
    #define CPYCHECKER_SETS_EXCEPTION
#endif

extern void raise_error(const char *msg)
    CPYCHECKER_SETS_EXCEPTION;
```

Given the above, the checker will know that an exception is set whenever a call to *raise\_error()* occurs. It will also verify that *raise\_error()* actually behaves this way when compiling the implementation of *raise\_error*.

There is an analogous attribute for the case where a function returns a negative value to signify an error, where the exception state is set whenever a **negative** value is returned:

```
_attribute__((cpychecker_negative_result_sets_exception))
```

which can be used to mark function declarations.

```
/* The checker automatically defines this preprocessor name when creating
    the custom attribute: */
#if defined(WITH_CPYCHECKER_NEGATIVE_RESULT_SETS_EXCEPTION_ATTRIBUTE)
    #define CPYCHECKER_NEGATIVE_RESULT_SETS_EXCEPTION \
    __attribute__((cpychecker_negative_result_sets_exception))
#else
    #define CPYCHECKER_NEGATIVE_RESULT_SETS_EXCEPTION
#endif
extern int foo(void)
    CPYCHECKER_NEGATIVE_RESULT_SETS_EXCEPTION;
```

Given the above, the checker will know that an exception is raised whenever a call to *foo* returns a negative value. It will also verify that *foo* actually behaves this way when compiling the implementation of *foo*.

The checker already knows about many of the functions within the CPython API which behave this way.

# 17.5 Format string checking

The checker will analyze some Python APIs that take format strings and detect mismatches between the number and types of arguments that are passed in, as compared with those described by the format string.

It currently verifies the arguments to the following API entrypoints:

- PyArg\_ParseTuple
- PyArg\_ParseTupleAndKeywords
- PyArg\_Parse
- Py\_BuildValue
- PyObject\_CallFunction
- PyObject\_CallMethod

along with the variants that occur if you define PY\_SSIZE\_T\_CLEAN before #include <Python.h>.

For example, type mismatches between int vs long can lead to flaws when the code is compiled on big-endian 64-bit architectures, where sizeof(int) != sizeof(long) and the in-memory layout of those types differs from what you might expect.

The checker will also issue a warning if the list of keyword arguments in a call to PyArg\_ParseTupleAndKeywords is not NULL-terminated.

**Note:** All of the various "#" codes in these format strings are affected by the presence of the macro  $PY\_SSIZE\_T\_CLEAN$ . If the macro was defined before including Python.h, the various lengths for these format codes are of C type  $Py\_ssize\_t$  rather than *int*.

This behavior was clarified in the Python 3 version of the C API documentation, though the Python 2 version of the API docs leave the matter of which codes are affected somewhat ambiguous.

Nevertheless, the API does work this way in Python 2: all format codes with a "#" do work this way.

Internally, the C preprocessor converts such function calls into invocations of:

- \_PyArg\_ParseTuple\_SizeT
- \_PyArg\_ParseTupleAndKeywords\_SizeT

The checker handles this behavior correctly, by checking "#" codes in the regular functions against *int* and those in the modified functions against *Py\_ssize\_t*.

## 17.5.1 Associating PyTypeObject instances with compile-time types

The "O!" format code to PyArg\_ParseTuple takes a PyTypeObject followed by the address of an object. This second argument can point to a PyObject\*, but it can also point to a pointer to a derived class.

For example, CPython's own implementation contains code like this:

in which the input argument is written out into the PyUnicodeObject\*, provided that it is indeed a unicode instance.

When the cpychecker verifies the types in this format string it verifies that the run-time type of the PyTypeObject matches the compile-time type (PyUnicodeObject \*). It is able to do this since it contains hard-coded associations between these worlds for all of Python's built-in types: for the above case, it "knows" that PyUnicode\_Type is associated with PyUnicodeObject.

If you need to provide a similar association for an extension type, the checker provides a custom GCC attribute:

```
_attribute__((cpychecker_type_object_for_typedef(typename)))
```

which can be used to mark PyTypeObject instance, giving the name of the typedef that PyObject instances of that type can be safely cast to.

```
/* The checker automatically defines this preprocessor name when creating
    the custom attribute: */
#if defined(WITH_CPYCHECKER_TYPE_OBJECT_FOR_TYPEDEF_ATTRIBUTE)
    #define CPYCHECKER_TYPE_OBJECT_FOR_TYPEDEF(typename) \
    __attribute__((cpychecker_type_object_for_typedef(typename)))
#else
    /* This handles the case where we're compiling with a "vanilla"
        compiler that doesn't supply this attribute: */
    #define CPYCHECKER_TYPE_OBJECT_FOR_TYPEDEF(typename)
#endif
/* Define some PyObject subclass, as both a struct and a typedef */
struct OurObjectStruct {
    PyObject_HEAD
    /* other fields */
};
```

(continues on next page)

(continued from previous page)

```
typedef struct OurObjectStruct OurExtensionObject;
/*
    Declare the PyTypeObject, using the custom attribute to associate it with
    the typedef above:
    */
extern PyTypeObject UserDefinedExtension_Type
    CPYCHECKER_TYPE_OBJECT_FOR_TYPEDEF("OurExtensionObject");
```

Given the above, the checker will associate the given PyTypeObject with the given typedef.

# 17.6 Verification of PyMethodDef tables

The checker will verify the types within tables of PyMethodDef initializers: the callbacks are typically cast to PyCFunction, but the exact type needs to correspond to the flags given. For example (METH\_VARARGS | METH\_KEYWORDS) implies a different function signature to the default, which the vanilla C compiler has no way of verifying.

```
BUG: there's a mismatch between the signature of the callback and
that implied by ml_flags below.
*/
static PyObject *widget_display(PyObject *self, PyObject *args);
static PyMethodDef widget_methods[] = {
    {"display",
      (PyCFunction)widget_display,
      (METH_VARARGS | METH_KEYWORDS), /* ml_flags */
    NULL},
    {NULL, NULL, 0, NULL} /* terminator */
};
```

Given the above, the checker will emit an error like this:

1+

```
input.c:59:6: warning: flags do not match callback signature for 'widget_display'_

within PyMethodDef table

input.c:59:6: note: expected ml_meth callback of type "PyObject (fn) (someobject *,_

PyObject *args, PyObject *kwargs)" due to METH_KEYWORDS flag (3 arguments)

input.c:59:6: note: actual type of underlying callback: struct PyObject * <Tc53>_

\leftrightarrow (struct PyObject *, struct PyObject *) (2 arguments)

input.c:59:6: note: see http://docs.python.org/c-api/structures.html#PyMethodDef
```

It will also warn about tables of PyMethodDef initializers that are lacking a NULL sentinel value to terminate the iteration:

```
static PyMethodDef widget_methods[] = {
    {"display",
      (PyCFunction)widget_display,
      0, /* ml_flags */
    NULL},

    /* BUG: this array is missing a NULL value to terminate
      the list of methods, leading to a possible segfault
```

(continues on next page)

(continued from previous page)

at run-time \*/

};

Given the above, the checker will emit this warning:

```
input.c:39:6: warning: missing NULL sentinel value at end of PyMethodDef table
```

# 17.7 Additional tests

• the checker will verify the argument lists of invocations of PyObject\_CallFunctionObjArgs and PyObject\_CallMethodObjArgs, checking that all of the arguments are of the correct type (PyObject\* or subclasses), and that the list is NULL-terminated:

# 17.8 Limitations and caveats

Compiling with the checker is significantly slower than with "vanilla" gcc. I have been focussing on correctness and features, rather than optimization. I hope that it will be possible to greatly speed up the checker via ahead-of-time compilation of the Python code (e.g. using Cython).

The checker does not yet fully implement all of C: expect to see Python tracebacks when it encounters less common parts of the language. (We'll fix those bugs as we come to them)

The checker has a rather simplistic way of tracking the flow through a function: it builds a tree of all possible traces of execution through a function. This brings with it some shortcomings:

- In order to guarantee that the analysis terminates, the checker will only track the first time through any loop, and stop analysing that trace for subsequent iterations. This appears to be good enough for detecting many kinds of reference leaks, especially in simple wrapper code, but is clearly suboptimal.
- In order to avoid combinatorial explosion, the checker will stop analyzing a function once the trace tree gets sufficiently large. When it reaches this cutoff, a warning is issued:

To increase this limit, see the *--maxtrans* option.

• The checker doesn't yet match up similar traces, and so a single bug that affects multiple traces in the trace tree can lead to duplicate error reports.

Only a subset of the CPython API has been modelled so far. The functions known to the checker are:

PyArg\_Parse and \_PyArg\_Parse\_SizeT, PyArg\_ParseTuple and \_PyArg\_ParseTuple\_SizeT, PyArg\_ParseTupleAndKeywords and \_PyArg\_ParseTupleAndKeywords\_SizeT, PyArg\_UnpackTuple, Py\_AtExit, PyBool\_FromLong, Py\_BuildValue and \_Py\_BuildValue\_SizeT, PyCallable\_Check, PyCapsule\_GetPointer, Py-CObject\_AsVoidPtr, PyCObject\_FromVoidPtr, PyCObject\_FromVoidPtrAndDesc, PyCode\_New, PyDict\_GetItem,

PyDict GetItemString, PyDict New, PyDict SetItem, PyDict SetItemString, PyDict Size, PyErr Format, Py-Err\_NewException, PyErr\_NoMemory, PyErr\_Occurred, PyErr\_Print, PyErr\_PrintEx, PyErr\_SetFromErrno, PyErr SetFromErrnoWithFilename, PyErr SetNone, PyErr SetObject, PyErr SetString, PyErr WarnEx, PyEval\_CallMethod, PyEval\_CallObjectWithKeywords, PyEval\_InitThreads, PyEval\_RestoreThread, PyEval\_SaveThread, Py\_FatalError, PyFile\_SoftSpace, PyFile\_WriteObject, PyFile\_WriteString, Py\_Finalize, PyFrame New, Py GetVersion, PyGILState Ensure, PyGILState Release, PyImport AddModule, PyImport AppendInittab, PyImport ImportModule, Py Initialize, Py InitModule4 64, PyInt AsLong, PyInt FromLong, PyList Append, PyList GetItem, PyList New, PyList SetItem, PyList Size, PyLong FromLong, Py-Long FromLongLong, PyLong FromString, PyLong FromVoidPtr, PyMapping Size, PvMem Free. PyMem\_Malloc, PyModule\_AddIntConstant, PyModule\_AddObject, PyModule\_AddStringConstant,, Py-Module\_GetDict, PyNumber\_Int, PyNumber\_Remainer, PyObject\_AsFileDescriptor, PyObject\_Call, PyObject\_CallFunction and \_PyObject\_CallFunction\_SizeT, PyObject\_CallFunctionObjArgs, PyObject\_CallMethod and \_PyObject\_CallMethod\_SizeT, PyObject\_CallMethodObjArgs, PyObject\_CallObject, PyObject\_GetAttr, PyObject\_GetAttrString, PyObject\_GetItem, PyObject\_GenericGetAttr, PyObject\_GenericSetAttr, PyObject\_HasAttrString, PyObject\_IsTrue, \_PyObject\_New, PyObject\_Repr, PyObject\_SetAttr, PyObject\_SetAttrString, PyObject\_Str, PyOS\_snprintf, PyRun\_SimpleFileExFlags, PyRun\_SimpleStringFlags, PySequence\_Concat, PySequence\_DelItem, PySequence\_GetItem, PySequence\_GetSlice, PySequence\_SetItem, PySequence\_Size, PyString AsString, PyString Concat, PyString ConcatAndDel, PyString FromFormat, PyString FromString, PyString FromStringAndSize, PyString InternFromString, PyString Size, PyStructSequence InitType, PyStruct-Sequence New, PySys GetObject, PySys SetObject, PyTraceBack Here, PyTuple GetItem, PyTuple New, PyTuple\_Pack, PyTuple\_SetItem, PyTuple\_Size, PyType\_IsSubtype, PyType\_Ready, PyUnicodeUCS4\_AsUTF8String, PyUnicodeUCS4\_DecodeUTF8, PyWeakref\_GetObject

The checker also has some knowledge about these SWIG-generated functions: SWIG\_Python\_ErrorType, SWIG\_Python\_SetErrorMsg

and of this Cython-generated function: \_\_Pyx\_GetStdout

# 17.9 Ideas for future tests

Here's a list of some other C coding bugs I intend for the tool to detect:

- tp\_traverse errors (which can mess up the garbage collector); missing it altogether, or omitting fields
- errors in GIL-handling
  - lock/release mismatches
  - missed opportunities to release the GIL (e.g. compute-intensive functions; functions that wait on IO/syscalls)

Ideas for other tests are most welcome (patches even more so!)

We will probably need various fallbacks and suppression modes for turning off individual tests (perhaps pragmas, perhaps compile-line flags, etc)

# 17.10 Reusing this code for other projects

It may be possible to reuse the analysis engine from cpychecker for other kinds of analysis - hopefully the pythonspecific parts are relatively self-contained. Email the gcc-python-plugin's mailing list if you're interested in adding verifiers for other kinds of code.

# 17.11 Common mistakes

Here are some common mistakes made using the CPython extension API, along with the fixes.

## 17.11.1 Missing Py\_INCREF() on Py\_None

The following is typically incorrect: a method implementation is required to return a new reference, but this code isn't incrementing the reference count on Py\_None.

```
PyObject*
some_method(PyObject *self, PyObject *args)
{
    [...snip...]
    /* BUG: loses a reference to Py_None */
    return Py_None;
}
```

If called enough, this could cause Py\_None to be deallocated, crashing the interpreter:

Fatal error: deallocating None

The Py\_RETURN\_NONE macro takes care of incrementing the reference count for you:

```
PyObject*
some_method(PyObject *self, PyObject *args)
{
    [...snip...]
    /* Fixed version of the above: */
    Py_RETURN_NONE;
}
```

## 17.11.2 Reference leak in Py\_BuildValue

Py\_BuildValue with "O" adds a new reference on the object for use by the new tuple, hence the following code leaks the reference already owned on the object:

```
/* BUG: reference leak: */
return Py_BuildValue("0", some_object_we_own_a_ref_on);
```

Py\_BuildValue with "N" steals the reference (and copes with it being NULL by propagating the exception):

```
/* Fixed version of the above: */
return Py_BuildValue("N", some_object_we_own_a_ref_on);
```

# CHAPTER 18

# Success Stories

If you use the gcc python plugin to improve your code, we'd love to hear about it. If you want to share a success story here, please email the plugin's mailing list.

# 18.1 The GNU Debugger

Bugs found in gdb by compiling it with the plugin's gcc-with-cpychecker script:

- http://sourceware.org/bugzilla/show\_bug.cgi?id=13308
- http://sourceware.org/bugzilla/show\_bug.cgi?id=13309
- http://sourceware.org/bugzilla/show\_bug.cgi?id=13310
- http://sourceware.org/bugzilla/show\_bug.cgi?id=13316
- http://sourceware.org/ml/gdb-patches/2011-06/msg00376.html
- http://sourceware.org/ml/gdb-patches/2011-10/msg00391.html
- http://sourceware.org/bugzilla/show\_bug.cgi?id=13331

Tom Tromey also wrote specialized Python scripts to use the GCC plugin to locate bugs within GDB.

One of his scripts analyzes gdb's resource-management code, which found some resource leaks and a possible crasher:

• http://sourceware.org/ml/gdb-patches/2011-06/msg00408.html

The other generates a whole-program call-graph, annotated with information on gdb's own exception-handling mechanism. A script then finds places where these exceptions were not properly integrated with gdb's embedded Python support:

- http://sourceware.org/ml/gdb/2011-11/msg00002.html
- http://sourceware.org/bugzilla/show\_bug.cgi?id=13369

# 18.2 LibreOffice

Stephan Bergmann wrote a script to analyze LibreOffice's source code, detecting a particular usage pattern of C++ method calls:

- https://fedorahosted.org/pipermail/gcc-python-plugin/2011-December/000136.html
- https://bugs.freedesktop.org/show\_bug.cgi?id=43460

# 18.3 psycopg

Daniele Varrazzo used the plugin's *gcc-with-cpychecker* script on psycopg, the popular Python interface to Post-greSQL, and was able to find and fix numerous subtle errors:

- https://fedorahosted.org/pipermail/gcc-python-plugin/2012-March/000229.html
- http://initd.org/psycopg/articles/2012/03/29/psycopg-245-released/

# 18.4 pycups

Bugs found in the Python bindings for the CUPS API by compiling it with the plugin's gcc-with-cpychecker script:

• https://fedorahosted.org/pycups/ticket/17

# 18.5 python-krbV

Bug found in the Python bindings for the Kerberos 5 API by compiling it with the plugin's gcc-with-cpychecker script:

https://fedorahosted.org/python-krbV/ticket/1

# 18.6 Bugs found in itself

Bugs found and fixed in the gcc Python plugin itself, by running the the plugin's *gcc-with-cpychecker* script when compiling another copy:

- various reference counting errors:
  - http://git.fedorahosted.org/git/?p=gcc-python-plugin.git;a=commitdiff;h= a9f48fac24a66c77007d99bf23f2eab188eb909e
  - http://git.fedorahosted.org/git/?p=gcc-python-plugin.git;a=commitdiff;h= 2922ad81c8e0ea954d462433ecc83d86d9ebab68
  - http://git.fedorahosted.org/git/?p=gcc-python-plugin.git;a=commitdiff;h= 4642a564e03c9e2c8114bca206205ad9c8fbc308>
- bad format string: https://fedorahosted.org/pipermail/gcc-python-plugin/2011-August/000065.html
- minor const-correctness error: http://git.fedorahosted.org/git/?p=gcc-python-plugin.git;a=commitdiff;h= 4fe4a83288e04be35a96d0bfec332197fb32c358

# CHAPTER 19

# Getting Involved

The plugin's web site is this GitHub repository:

https://github.com/davidmalcolm/gcc-python-plugin

The primary place for discussion of the plugin is the mailing list: https://fedorahosted.org/mailman/listinfo/gcc-python-plugin

A pre-built version of the HTML documentation can be seen at:

http://readthedocs.org/docs/gcc-python-plugin/en/latest/index.html

The project's mailing list is here: https://fedorahosted.org/mailman/listinfo/gcc-python-plugin

# 19.1 Ideas for using the plugin

Here are some ideas for possible uses of the plugin. Please email the plugin's mailing list if you get any of these working (or if you have other ideas!). Some guesses as to the usefulness and difficulty level are given in parentheses after some of the ideas. Some of them might require new attributes, methods and/or classes to be added to the plugin (to expose more of GCC internals), but you can always ask on the mailing list if you need help.

• extend the libcpychecker code to add checking for the standard C library. For example, given this buggy C code:

```
int foo() {
    FILE *src, *dst;
    src = fopen("source.txt", "r");
    if (!src) return -1;
    dst = fopen("dest.txt", "w");
    if (!dst) return -1; /* <<<< BUG: this error-handling leaks "src" */
    /* etc, copy src to dst (or whatever) */
}</pre>
```

it would be great if the checker could emit a compile-time warning about the buggy error-handling path above (or indeed any paths through functions that leak *FILE*\*, file descriptors, or other resources). The way to do this

(I think) is to add a new *Facet* subclass to libcpychecker, analogous to the *CPython* facet subclass that already exists (though the facet handling is probably rather messy right now). (useful but difficult, and a lot of work)

• extend the libcpychecker code to add checking for other libraries. For example:

- reference-count checking within glib and gobject

(useful for commonly-used C libraries but difficult, and a lot of work)

- detection of C++ variables with non-trivial constructors that will need to be run before *main* globals and static locals (useful, ought to be fairly easy)
- finding unused parameters in definitions of non-virtual functions, so that they can be removed possibly removing further dead code. Some care would be needed for function pointers. (useful, ought to be fairly easy)
- detection of bad format strings (see e.g. https://lwn.net/Articles/478139/)
- compile gcc's own test suite with the cpychecker code, to reuse their coverage of C and thus shake out more bugs in the checker (useful and easy)
- a new PyPy gc root finder, running inside GCC (useful for PyPy, but difficult)
- reimplement GCC-XML in Python (probably fairly easy, but does anyone still use GCC-XML now that GCC supports plugins?)
- .gir generation for GObject Introspection (unknown if the GNOME developers are actually interested in this though)
- create an interface that lets you view the changing internal representation of each function as it's modified by the various optimization pases: lets you see which passes change a given function, and what the changes are (might be useful as a teaching tool, and for understanding GCC)
- add array bounds checking to C (to what extent can GCC already do this?)
- taint mode for GCC! e.g. detect usage of data from network/from disk/etc; identify certain data as untrusted, and track how it gets used; issue a warning (very useful, but very difficult: how does untainting work? what about pointers and memory regions? is it just too low-level?)
- implement something akin to PyPy's pygame-based viewer, for viewing control flow graphs and tree structures: an OpenGL-based GUI giving a fast, responsive UI for navigating the data - zooming, panning, search, etc. (very useful, and fairly easy)
- generation of pxd files for Cython (useful for Cython, ought to be fairly easy)
- reverse-engineering a .py or .pyx file from a .c file: turning legacy C Python extension modules back into Python or Cython sources (useful but difficult)

# 19.2 Tour of the C code

The plugin's C code heavily uses Python's extension API, and so it's worth knowing this API if you're going to hack on this part of the project. A good tutorial for this can be seen here:

http://docs.python.org/extending/index.html

and detailed notes on it are here:

http://docs.python.org/c-api/index.html

Most of the C "glue" for creating classes and registering their methods and attributes is autogenerated. Simple C oneliners tend to appear in the autogenerated C files, whereas longer implementations are broken out into a hand-written C file. Adding new methods and attributes to the classes requires editing the appropriate generate-\*.py script to wire up the new entrypoint. For very simple attributes you can embed the C code directly there, but anything that's more than a one-liner should have its implementation in the relevant C file.

For example, to add new methods to a gcc. Cfg you'd edit:

- generate-cfg-c.py to add the new methods and attributes to the relevant tables of callbacks
- gcc-python-wrappers.h to add declarations of the new C functions
- gcc-python-cfg.c to add the implementations of the new C functions

Please try to make the API "Pythonic".

My preference with getters is that if the implementation is a simple field lookup, it should be an attribute (the "getter" is only implicit, existing at the C level):

print(bb.loopcount)

whereas if getting the result involves some work, it should be an explicit method of the class (where the "getter" is explicit at the Python level):

print(bb.get\_loop\_count())

# 19.3 Using the plugin to check itself

Given that the *cpychecker* code implements new error-checking for Python C code, and that the underlying plugin is itself an example of such code, it's possible to build the plugin once, then compile it with itself (using CC=gcc-with-cpychecker as a Makefile variable:

\$ make CC=/path/to/a/clean/build/of/the/plugin/gcc-with-cpychecker

Unfortunately it doesn't quite compile itself cleanly right now.

# 19.4 Test suite

There are three test suites:

- *testcpybuilder.py*: a minimal test suite which is used before the plugin itself is built. This verifies that the *cpybuilder* code works.
- *make test-suite* (aka *run-test-suite.py*): a test harness and suite which was written for this project. See the notes below on patches.
- make testcpychecker and testcpychecker.py: a suite based on Python's unittest module

# 19.5 Debugging the plugin's C code

The *gcc* binary is a harness that launches subprocesses, so it can be fiddly to debug. Exactly what it launches depend on the inputs and options. Typically, the subprocesses it launches are (in order):

- cc1 or cc1plus: The C or C++ compiler, generating a .s assember file.
- *as*: The assembler, converting a .s assembler file to a .o object file.

• *collect2*: The linker, turning one or more .o files into an executable (if you're going all the way to building an *a.out*-style executable).

The easiest way to debug the plugin is to add these parameters to the gcc command line (e.g. to the end):

-wrapper gdb,--args

Note the lack of space between the comma and the -args.

e.g.:

./gcc-with-python examples/show-docs.py test.c -wrapper gdb,--args

This will invoke each of the subprocesses in turn under gdb: e.g. *cc1*, *as* and *collect2*; the plugin runs with *cc1* (*cc1plus* for C++ code).

For example:

Another way to do it is to add "-v" to the gcc command line (verbose), so that it outputs the commands that it's running. You can then use this to launch:

\$ gdb --args ACTUAL PROGRAM WITH ACTUAL ARGS

to debug the subprocess that actually loads the Python plugin.

For example:

\$ gcc -v -fplugin=\$(pwd)/python.so -fplugin-arg-python-script=test.py test.c

on my machine emits this:

```
Using built-in specs.
COLLECT_GCC=gcc
COLLECT_LTO_WRAPPER=/usr/libexec/gcc/x86_64-redhat-linux/4.6.1/lto-wrapper
Target: x86_64-redhat-linux
Configured with: ../configure --prefix=/usr --mandir=/usr/share/man --infodir=/usr/
--enable-shared --enable-threads=posix --enable-checking=release --with-system-zlib -
→enable-linker-build-id --enable-languages=c, c++, objc, obj-c++, java, fortran, ada, go,
→lto --enable-plugin --enable-java-awt=gtk --disable-dssi --with-java-home=/usr/lib/
-jvm/java-1.5.0-gcj-1.5.0.0/jre --enable-libgcj-multifile --enable-java-maintainer-
→mode --with-ecj-jar=/usr/share/java/eclipse-ecj.jar --disable-libjava-multilib -
-with-ppl --with-cloog --with-tune=generic --with-arch_32=i686 --build=x86_64-redhat-
→linux
Thread model: posix
gcc version 4.6.1 20110908 (Red Hat 4.6.1-9) (GCC)
COLLECT_GCC_OPTIONS='-v' '-fplugin=/home/david/coding/gcc-python/gcc-python/
→march=x86-64'
```

(continues on next page)

(continued from previous page)

```
/usr/libexec/gcc/x86_64-redhat-linux/4.6.1/cc1 -quiet -v -iplugindir=/usr/lib/gcc/

$\Delta x86_64-redhat-linux/4.6.1/plugin test.c -iplugindir=/usr/lib/gcc/x86_64-redhat-

$\Delta linux/4.6.1/plugin -quiet -dumpbase test.c -mtune=generic -march=x86-64 -auxbase_

$\Delta test -version -fplugin=/home/david/coding/gcc-python/gcc-python/contributing/python.

$\Delta so -fplugin-arg-python-script=test.py -o /tmp/cc1Z3b95.s

(output of the script follows)
```

This allows us to see the line in which *cc1* is invoked: in the above example, it's the final line before the output from the script:

We can then take this line and rerun this subprocess under gdb by adding gdb - args to the front like this:

This approach to obtaining a debuggable process doesn't seem to work in the presence of *ccache*, in that it writes to a temporary directory with a name that embeds the process ID each time, which then gets deleted. I've worked around this by uninstalling ccache, but apparently setting:

CCACHE\_DISABLE=1

before invoking gcc -v ought to also work around this.

I've also been running into this error from gdb:

```
[Thread debugging using libthread_db enabled]
Cannot find new threads: generic error
```

Apparently this happens when debugging a process that uses dlopen to load a library that pulls in libpthread (as does gcc when loading in my plugin), and a workaround is to link cc1 with -lpthread

The workaround I've been using (to avoid the need to build my own gcc) is to use LD\_PRELOAD, either like this:

LD\_PRELOAD=libpthread.so.0 gdb --args ARGS GO HERE...

or this:

(gdb) set environment LD\_PRELOAD libpthread.so.0

## 19.5.1 Handy tricks

Given a (PyGccTree\*) named "self":

(gdb) call debug\_tree(self->t)

will use GCC's prettyprinter to dump the embedded (tree\*) and its descendants to stderr; it can help to put a breakpoint on that function too, to explore the insides of that type.

# **19.6 Patches**

The project doesn't have any copyright assignment requirement: you get to keep copyright in any contributions you make, though AIUI there's an implicit licensing of such contributions under the GPLv3 or later, given that any contribution is a derived work of the plugin, which is itself licensed under the GPLv3 or later. I'm not a lawyer, though.

The Python code within the project is intended to be usable with both Python 2 and Python 3 without running 2to3: please stick to the common subset of the two languages. For example, please write print statements using parentheses:

```
print(42)
```

Under Python 2 this is a *print* statement with a parenthesized number: (42) whereas under Python 3 this is an invocation of the *print* function.

Please try to stick PEP-8 for Python code, and to PEP-7 for C code (rather than the GNU coding conventions).

In C code, I strongly prefer to use multiline blocks throughout, even where single statements are allowed (e.g. in an "if" statement):

```
if (foo()) {
    bar();
}
```

as opposed to:

```
if (foo())
    bar();
```

since this practice prevents introducing bugs when modifying such code, and the resulting "diff" is much cleaner.

A good patch ought to add test cases for the new code that you write, and documentation.

The test cases should be grouped in appropriate subdirectories of "tests". Each new test case is a directory with an:

- *input.c* (or *input.cc* for C++)
- script.py exercising the relevant Python code
- stdout.txt containing the expected output from the script.

For more realistic examples of test code, put them below *tests/examples*; these can be included by reference from the docs, so that we have documentation that's automatically verified by *run-test-suite.py*, and users can use this to see the relationship between source-code constructs and the corresponding Python objects.

More information can be seen in *run-test-suite.py* 

By default, *run-test-suite.py* will invoke all the tests. You can pass it a list of paths and it run all tests found in those paths and below.

You can generate the "gold" stdout.txt by hacking up this line in run-test-suite.py:

out.check\_for\_diff(out.actual, err.actual, p, args, 'stdout', 0)

so that the final 0 is a 1 (the "writeback" argument to *check\_for\_diff*). There may need to be a non-empty stdout.txt file in the directory for this to take effect though.

Unfortunately, this approach over-specifies the selftests, making them rather "brittle". Improvements to this approach would be welcome.

To directly see the GCC command line being invoked for each test, and to see the resulting stdout and stderr, add *–show* to the arguments of *run-test-suite.py*.

For example:

```
$ python run-test-suite.py tests/plugin/diagnostics --show
tests/plugin/diagnostics: gcc -c -o tests/plugin/diagnostics/output.o -fplugin=/home/
→diagnostics/script.py -Wno-format tests/plugin/diagnostics/input.c
tests/plugin/diagnostics/input.c: In function 'main':
tests/plugin/diagnostics/input.c:23:1: error: this is an error (with positional args)
tests/plugin/diagnostics/input.c:23:1: error: this is an error (with keyword args)
tests/plugin/diagnostics/input.c:25:1: warning: this is a warning (with positional_
→args) [-Wdiv-by-zero]
tests/plugin/diagnostics/input.c:25:1: warning: this is a warning (with keyword args)
→[-Wdiv-by-zero]
tests/plugin/diagnostics/input.c:23:1: error: a warning with some embedded format_
→strings %s and %i
tests/plugin/diagnostics/input.c:25:1: warning: this is an unconditional warning_
\rightarrow [enabled by default]
tests/plugin/diagnostics/input.c:25:1: warning: this is another unconditional warning.
\rightarrow [enabled by default]
expected error was found: option must be either None, or of type gcc.Option
tests/plugin/diagnostics/input.c:23:1: note: This is the start of the function
tests/plugin/diagnostics/input.c:25:1: note: This is the end of the function
OK
1 success; 0 failures; 0 skipped
```

# CHAPTER 20

# Documentation

We use Sphinx for documentation, which makes it easy to keep the documentation up-to-date. For notes on how to document Python in the .rst form accepted by Sphinx, see e.g.:

http://sphinx.pocoo.org/domains.html#the-python-domain

# CHAPTER 21

# Miscellanea

The following odds and ends cover the more esoteric aspects of GCC, and are documented here for completeness. They may or may not be useful when writing scripts.

# 21.1 Interprocedural analysis (IPA)

GCC builds a "call graph", recording which functions call which other functions, and it uses this for various optimizations.

It is constructed by the "\*build\_cgraph\_edges" pass.

In case it's of interest, it is available via the following Python API:

```
gcc.get_callgraph_nodes()
```

Get a list of all gcc. CallgraphNode instances

#### gccutils.callgraph\_to\_dot()

Return the GraphViz source for a rendering of the current callgraph, as a string.

Here's an example of such a rendering:

#### class gcc.CallgraphNode

#### decl

The gcc.FunctionDecl for this node within the callgraph

## callees

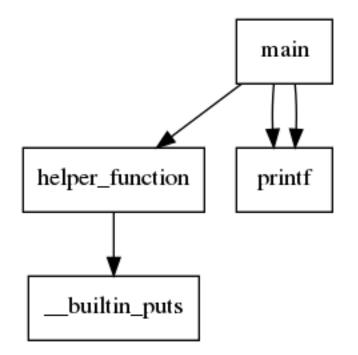
The function calls made by this function, as a list of gcc.CallgraphEdge instances

#### callers

The places that call this function, as a list of gcc.CallgraphEdge instances

Internally, this wraps a *struct cgraph\_node* \*

class gcc.CallgraphEdge



#### caller

The function that makes this call, as a gcc. CallgraphNode

#### callee

The function that is called here, as a gcc.CallgraphNode

```
call_stmt
```

The gcc.GimpleCall statement for the function call

```
Internally, this wraps a struct cgraph_edge *
```

# 21.2 Whole-program Analysis via Link-Time Optimization (LTO)

You can enable GCC's "link time optimization" feature by passing -flto.

When this is enabled, gcc adds extra sections to the compiled .o file containing the SSA-Gimple internal representation of every function, so that this SSA representation is available at link-time. This allows gcc to inline functions defined in one source file into functions defined in another source file at link time.

Although the feature is intended for optimization, we can also use it for code analysis, and it's possible to run the Python plugin at link time.

This means we can do interprocedural analysis across multiple source files.

**Warning:** Running a gcc plugin from inside link-time optimization is rather novel, and you're more likely to run into bugs. See e.g. http://gcc.gnu.org/bugzilla/show\_bug.cgi?id=54962

An invocation might look like this:

gcc **\** -flto **\** 

(continues on next page)

(continued from previous page)

```
-flto-partition=none \
-v \
-fplugin=PATH/TO/python.so \
-fplugin-arg-python-script=PATH/TO/YOUR/SCRIPT.py \
INPUT-1.c \
INPUT-2.c \
...
INPUT-n.c
```

Looking at the above options in turn:

- · -flto enables link-time optimization
- -flto-partition=none: by default, gcc with LTO partitions the code and generates summary information for each partition, then combines the results of the summaries (known as "WPA" and "LTRANS" respectively). This appears to be of use for optimization, but to get at the function bodies, for static analysis, you should pass this option, which instead gathers all the code into one process.
- -v means "verbose" and is useful for seeing all of the subprograms that gcc invokes, along with their command line options. Given the above options, you should see invocations of cc1 (the C compiler), collect2 (the linker) and *lto1* (the link-time optimizer).

For example,

```
$ ./gcc-with-python \
examples/show-lto-supergraph.py \
-flto \
-flto-partition=none \
tests/examples/lto/input-*.c
```

will render a bitmap of the supergraph like this:

#### gcc.is\_lto()

Return type bool

Determine whether or not we're being invoked during link-time optimization (i.e. from within the *lto1* program)

**Warning:** The underlying boolean is not set up until passes are being invoked: it is always *False* during the initial invocation of the Python script.

# 21.3 Inspecting GCC's command-line options

GCC's command-line options are visible from Python scripts as instances of gcc. Option.

```
class gcc.Option
```

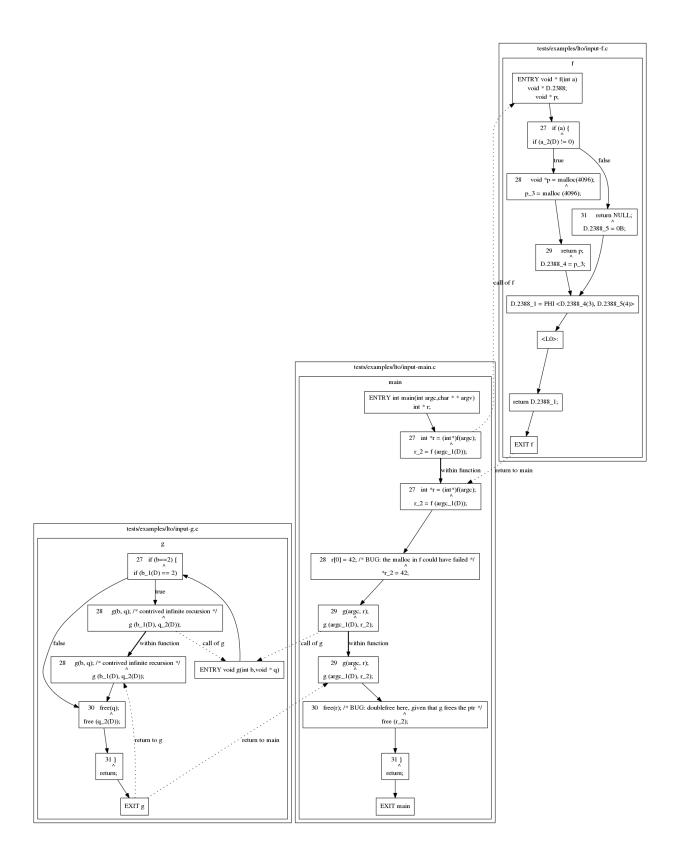
Wrapper around one of GCC's command-line options.

You can locate a specific option using its text attribute:

option = gcc.Option('-Wdiv-by-zero')

The plugin will raise a ValueError if the option is not recognized.

It does not appear to be possible to create new options from the plugin.



#### text

(string) The text used at the command-line to affect this option e.g. -Werror.

#### help

(string) The help text for this option (e.g. "Warn about uninitialized automatic variables")

#### is\_enabled

(bool) Is this option enabled?

**Note:** Unfortunately, for many options, the internal implementation makes it difficult to extract this. The plugin will raise a *NotImplementedError* exception when querying this attribute for such an option.

Calling *gcc.warning()* with such an option will lead to GCC's warning machinery treating the option as enabled and emitting a warning, regardless of whether or not the option was actually enabled.

It appears that this must be fixed on an option-by-option basis within the plugin.

#### is\_driver

(bool) Is this a driver option?

#### is\_optimization

(bool) Does this option control an optimization?

## is\_target

(bool) Is this a target-specific option?

#### is\_warning

(bool) Does this option control a warning message?

Internally, the class wraps GCC's enum opt\_code (and thus a struct cl\_option)

```
gcc.get_option_list()
```

Returns a list of all gcc. Option instances.

```
gcc.get_option_dict()
```

Returns a dictionary, mapping from the option names to gcc. Option instances

# 21.4 Working with GCC's tunable parameters

GCC has numerous tunable parameters, which are integer values, tweakable at the command-line by:

--param <name>=<value>

A detailed description of the current parameters (in GCC 4.6.0) can be seen at http://gcc.gnu.org/onlinedocs/gcc-4.6.0/ gcc/Optimize-Options.html#Optimize-Options (search for "–param" on that page; there doesn't seem to be an anchor to the list)

The parameters are visible from Python scripts using the following API:

```
gcc.get_parameters()
```

Returns a dictionary, mapping from the option names to gcc.Parameter instances

```
class gcc.Parameter
```

#### option

(string) The name used with the command-line -param switch to set this value

current\_value (int/long)

default\_value
 (int/long)

min\_value (int/long) The minimum acceptable value

max\_value

(int/long) The maximum acceptable value, if greater than min\_value

help

(string) A short description of the option.

# 21.5 Working with the preprocessor

For languages that support a preprocessor, it's possible to inject new "built-in" macros into the compilation from a Python script.

The motivation for this is to better support the creation of custom attributes, by creating preprocessor names that can be tested against.

#### gcc.define\_macro(argument)

Defines a preprocessor macro with the given argument, which may be of use for code that needs to test for the presence of your script. The argument can either be a simple name, or a name with a definition:

gcc.define\_macro("SOMETHING") # define as the empty string
gcc.define\_macro("SOMETHING=72")

This function can only be called from within specific event callbacks, since it manipulates the state of the preprocessor for a given source file.

For now, only call it in a handler for the event *gcc.PLUGIN\_ATTRIBUTES*:

```
import gcc
def attribute_callback_for_claims_mutex(*args):
    print('attribute_callback_for_claims_mutex called: args: %s' % (args, ))
def attribute_callback_for_releases_mutex(*args):
    print('attribute_callback_for_releases_mutex_called: args: %s' % (args, ))
def register_our_attributes():
    gcc.register_attribute('claims_mutex',
                           1, 1,
                           False, False, False,
                           attribute_callback_for_claims_mutex)
    gcc.define_macro('WITH_ATTRIBUTE_CLAIMS_MUTEX')
    gcc.register_attribute('releases_mutex',
                           1, 1,
                           False, False, False,
                           attribute_callback_for_releases_mutex)
    gcc.define_macro('WITH_ATTRIBUTE_RELEASES_MUTEX')
# Wire up our callback:
```

(continues on next page)

(continued from previous page)

# 21.6 Version handling

```
gcc.get_gcc_version()
```

Get the gcc. Version for this version of GCC

```
gcc.get_plugin_gcc_version()
```

Get the gcc. Version that this plugin was compiled with

Typically the above will be equal (the plugin-loading mechanism currently checks for this, and won't load the plugin otherwise).

On my machine, running this currently gives:

#### class gcc.Version

Information on the version of GCC being run. The various fields are accessible by name and by index.

#### basever

(string) On my machine, this has value:

```
'4.6.0'
```

#### datestamp

(string) On my machine, this has value:

'20110321'

#### devphase

(string) On my machine, this has value:

'Red Hat 4.6.0-0.15'

#### revision

(string) On my machine, this is the empty string

#### configuration\_arguments

(string) On my machine, this has value:

```
'../configure --prefix=/usr --mandir=/usr/share/man --infodir=/usr/share/info_

--with-bugurl=http://bugzilla.redhat.com/bugzilla --enable-bootstrap --

-enable-shared --enable-threads=posix --enable-checking=release --with-

-system-zlib --enable-__cxa_atexit --disable-libunwind-exceptions --enable-

-gnu-unique-object --enable-linker-build-id --enable-languages=c,c++,objc,

-obj-c++,java,fortran,ada,go,lto --enable-plugin --enable-java-awt=gtk --

-disable-dssi --with-java-home=/usr/lib/jvm/java-1.5.0-gcj-1.5.0.0/jre --

-enable-libgcj-multifile --enable-java-maintainer-mode --with-ecj-jar=/usr/

-share/java/eclipse-ecj.jar --disable-libjava-multilib --with-ppl --with-

-cloog --with-tune=generic --with-arch_32=i686 --build=x86_64-redhat-linux'
```

Internally, this is a wrapper around a *struct plugin\_gcc\_version* 

#### gcc.GCC\_VERSION

(int) This corresponds to the value of GCC\_VERSION within GCC's internal code: (MAJOR \* 1000) + MI-NOR:

GCC version	Value of gcc.GCC_VERSION
4.6	4006
4.7	4007
4.8	4008
4.9	4009

# 21.7 Register Transfer Language (RTL)

## class gcc.Rtl

A wrapper around GCC's struct rtx\_def type: an expression within GCC's Register Transfer Language

#### loc

The gcc.Location of this expression, or None

#### operands

The operands of this expression, as a tuple. The precise type of the operands will vary by subclass.

There are numerous subclasses. However, this part of the API is much less polished than the rest of the plugin.

# CHAPTER 22

# **Release Notes**

# 22.1 0.16

This releases adds support for gcc 7 and gcc 8 (along with continued support for gcc 4.6, 4.7, 4.8, 4.9, 5 and 6).

The upstream location for the plugin has moved from fedorahosted.org to https://github.com/davidmalcolm/gcc-python-plugin

Additionally, this release contains the following improvements:

- add gcc.RichLocation for GCC 6 onwards
- gcc.Location
  - add caret, start, finish attributes for GCC 7 onwards
  - add gcc.Location.offset\_column() method

# 22.2 0.15

This releases adds support for gcc 6 (along with continued support for gcc 4.6, 4.7, 4.8, 4.9 and 5).

Additionally, this release contains the following improvements (contributed by Tom Tromey; thanks Tom):

- document gcc.PLUGIN\_FINISH\_TYPE
- document gcc.EnumeralType; add 'values' attribute
- · add unqualified\_equivalent to gcc.Type subclasses
- · preserve qualifiers when adding more qualifiers
- fix include for gcc 4.9.2
- handle variadic function types

# 22.3 0.14

This releases adds support for gcc 5 (along with continued support for gcc 4.6, 4.7, 4.8 and 4.9).

# 22.4 0.13

The major features in this release are:

- gcc 4.9 compatibility
- · a major revamping to the HTML output from gcc-with-cpychecker

New dependency: lxml. The new HTML output format uses lxml internally.

## 22.4.1 Changes to the GCC Python Plugin

#### GCC 4.9 compatibility

This release of the plugin adds support for gcc 4.9 (along with continued support for gcc 4.6, 4.7 and gcc 4.8). Building against 4.9 requires a GCC 4.9 with the fix for GCC bug 63410 applied.

## **Other fixes**

- fixed a build-time incompatibility with Python 3.3.0
- various internal bug fixes:
  - bug in garbage-collector integration (https://bugzilla.redhat.com/show\_bug.cgi?id=864314)
  - the test suite is now parallelized (using multiprocessing)
- improvements to Makefile
- improvements to documentation
- add gcc.Location.in\_system\_header attribute

## 22.4.2 Improvements to gcc-with-cpychecker

The major improvement to gcc-with-cpychecker is a big revamp of the output.

A new "v2" HTML report is available, written to SOURCE\_NAME.v2.html e.g. demo.c.v2.html:

The new HTML report is easier to read in the presence of complicated control flow. It also include links to the API documentation for calls made to the CPython API.

For both old-style and new-style reports, the wording of the messages has been clarified:

- Reference-count tracking messages now largely eliminate the 0 + N where N >= gobbledegook, since this was confusing to everyone (including me). Instead, error reports talk about references as owned vs borrowed references e.g.
  - "refs: 1 owned"
  - "refs: 0 owned 1 borrowed"

resorting to ranges:

GCC	Python Plugin	Filename: tests/cpychecker/refcounts/	multiple-returns/input.c	Function: test	Report: <u>1</u>	€ ⇒		
	memory leak: ob_refcnt of '*dictA' is 1 too high Report: 1							
27 Py0	)bject *							
28 tes	t(PyObject *self,	PyObject *args)	when PvDict	New() succeeds		32		
29 {			, _					
30	PyObject *dictA;		'*dictA' was	allocated at: dict	A = PyDict_Ne	w0;		
31	PyObject *dictB;							
32	dictA = <u>PyDict_N</u>		taking False ;	path		33		
• 33	if (!dictA) retu	rn NULL;	Caking raise	Jach				
34 35	14 diata and bee	a material of 1 */						
35	/* dictA now nas	a refcnt of 1 */	when PyDict_	New() fails		37		
• 37	dictB = <u>PyDict N</u>	ew():						
38	if (!dictB) retu		taking True path			38		
39	11 (141010) 1014	(1022)	<b>J</b> .					
40	/* the above err	or-handling code leaks the ref on dic	LA '/	final owned ob_re				
41		, , , , , , , , , , , , , , , , , , ,	since nothing r	eferences it but f	inal ob_refcnt	is refs: 1		
42	<pre>Py_DECREF(dictA)</pre>	;	owned					
43								
44	return dictB;							
45 }								

refs: 0 owned + B borrowed where 1 <= B <=  $0 \times 80000000$ 

only where necessary.

- Reports now add memory leak: and future use-after-free: prefixes where appropriate, to better indicate the issue.
- Objects are referred to more in terms the user is likely to understand e.g. \*dictA rather than PyDictObject.

The checker also reports better source locations in its messages e.g. in the presence of multiple return statements (https://fedorahosted.org/gcc-python-plugin/ticket/58).

#### Other improvements

- Add a new test script: *tests/examples/find-global-state*, showing examples of finding global state in the code being compiled.
- handle PySequence\_DelItem()
- fix bug in handling of PyRun\_SimpleStringFlags()
- fix issue with handling of PyArg\_ParseTuple() (https://fedorahosted.org/gcc-python-plugin/ticket/50)
- although we don't model the internals of C++ exceptions, fix things so we don't crash with a traceback in the absense of -fno-exceptions (https://fedorahosted.org/gcc-python-plugin/ticket/51)

## 22.4.3 Contributors

Thanks to Buck Golemon, Denis Efremov, Philip Herron, and Tom Tromey for their contributions to this release.

# 22.5 0.12

# 22.5.1 Changes to the GCC Python Plugin

## GCC 4.8 compatibility

This release of the plugin adds support for gcc 4.8 (along with continued support for gcc 4.7 and gcc 4.6).

## gcc-c-api

The source tree contains a new component: gcc-c-api. This provides a wrapper library *libgcc-c-api.so* that hides much of the details of GCC's internals (such as the binary layout of structures, and the differences between GCC 4.6 through 4.8).

I plan for this to eventually be its own project, aiming at providing a stable API and ABI for working with GCC, once it has proven itself in the context of the python plugin.

The API provides an XML description of itself, which should greatly simplify the job of generating bindings for accessing GCC internals from other languages.

## Link-Time Optimization support

The plugin can now be used with GCC's Link-Time Optimization feature (LTO), allowing whole-program visualizations and analysis.

For example, you can rendering a whole-program "supergraph" of control flow graphs using this invocation:

```
$ ./gcc-with-python \
examples/show-lto-supergraph.py \
-flto \
-flto-partition=none \
tests/examples/lto/input-*.c
```

which will render a bitmap of the supergraph like this:

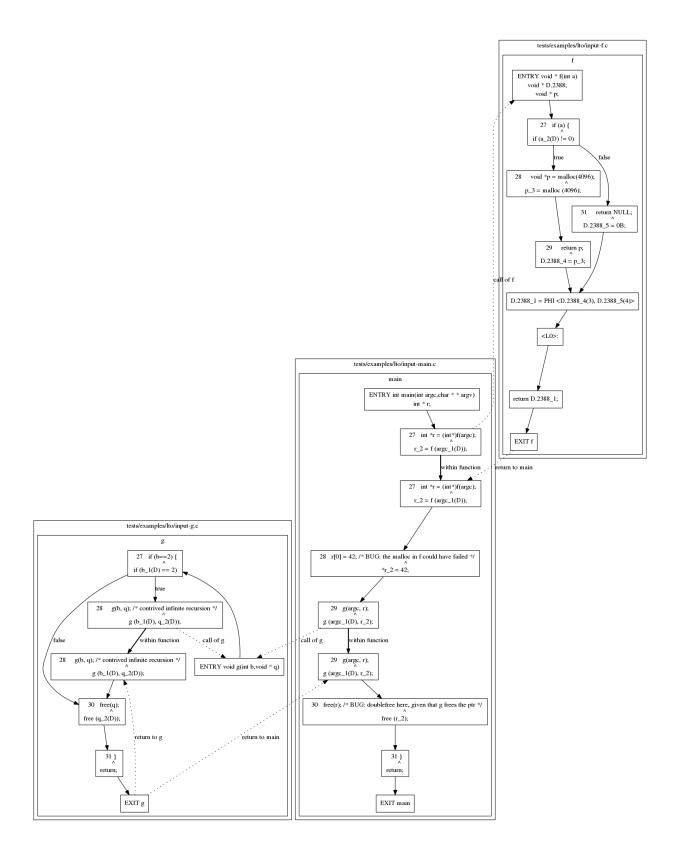
## **API improvements**

Sane repr() implementations have been added to the following classes: gcc.CaseLabelExpr gcc. GimpleLabel gcc.BasicBlock gcc.SsaName gcc.ArrayRef gcc.ComponentRef gcc. PointerType gcc.IntegerType gcc.Location

gcc.Location instances can now be compared and sorted. They are ordered alphabetically by file, then by line number, then by column)

## **Other fixes**

- the Makefile has a "make install" target (at last)
- prevent forkbomb when running with CC=gcc-with-cpychecker
- fixed memory leak within gcc.Gimple.walk\_tree()



- ensure that the result of *gcc.Cfg.basic\_blocks* can't contain any *None* items (which used to sometimes happen when certain optimizations had occurred).
- run-test-suite.py now has a -show option, giving more verbose information on what the test suite is doing
- fix hashing and equality for gcc.Function and gcc.Gimple
- fix gcc.IntegerCst.\_\_hash\_\_() and ensure it compares sanely against int
- ensure that equivalent gcc.ComponentRef objects have the same hash and are equal
- ensure there is a unique gcc.CallgraphEdge for each underlying edge, and a unique gcc.Cfg for each underlying control flow graph
- add a "label" attribute to gcc.GimpleLabel
- add gcc.GCC\_VERSION

## 22.5.2 Internal improvements to gcc-with-cpychecker

- fix exception on pointer comparisons
- fix exception on int-to-float casts
- fix traceback when analyzing a callsite that discards the LHS when an Outcome.returns() a value
- fix two different exceptions when casting an integer value to a pointer
- add example of refcounting bugs to "make demo"
- fix a traceback seen on bogus uses of Py\_XDECREF()

# 22.6 0.11

## 22.6.1 Changes to the GCC Python Plugin

The main change in this release is support for compiling the plugin with a C++ compiler. Recent versions of GCC 4.7 are now built with C++ rather than C, meaning that plugins must also be built with C++ (since all of GCC's internal symbols are name-mangled). This release fixes the plugin's Makefile so that it autodetects whether the plugin needs to be built with a C or C++ compiler and (I hope) does the right thing automatically. I've also made the necessary changes to the C source code of the plugin so that it is compilable as either language.

This should enable the plugin to now be usable with recent builds of gcc 4.7.\* (along with gcc 4.6).

The plugin doesn't yet support gcc 4.8 prereleases.

Other fixes:

- there is now a unique gcc. Edge wrapper for each underlying edge in GCC's control flow graphs, rather than the old erroneous behavior of having multiple identical duplicate wrappers.
- fixed missing documentation for gcc. SsaName, and gcc. Edge's true\_value and false\_value flags

## 22.6.2 Internal improvements to gcc-with-cpychecker

The CPython static analysis code shipped with the plugin contains a detailed description of the behavior of the CPython API (e.g. which arguments will lead to a segfault if NULL, and why; the possible outcomes of a call and their impact on reference-counts; etc).

However, these descriptions were tightly bound to implementation details of the checker.

This release introduces a new internal API to the analyzer for describing the possible behaviors of CPython API entrypoints, in an attempt to decouple these descriptions from the checker, and ports many of the descriptions to using it.

These changes shouldn't be visible to users of the checker, but should make future maintenance much easier.

# 22.7 0.10

Thanks to Buck Golemon, Daniele Varrazzo, David Narvaez, Eevee, Jason Mueller, Kevin Pyle, Matt Rice and Tom Tromey for their contributions to this release.

## 22.7.1 Changes to the GCC Python Plugin

- The plugin can now be used with Python 3.3 (fixing Unicode issues and dict-ordering assumptions).
- The plugin now exposes inline assembler to Python scripts via gcc. GimpleAsm.
- There is a new gccutils.sorted\_callgraph() function to get the callgraph in topologically-sorted order.
- The test suite has been reworked to fix issues with checkouts on OS X case-insensitive filesystems.
- C++ support: support for locating the global namespace (aka "::"), for locating declarations and child namespaces within a namespace, and aliases.
- gcc.Declaration now has an is\_builtin attribute
- · Numerous improvements to the plugin's Makefile

## 22.7.2 Improvements to gcc-with-cpychecker

• By default, the refcount checker is now only run on code that includes <Python.h> (implemented by checking if the "PyObject" typedef exists).

This greatly speeds up compilation of large projects for which the Python extension modules are only a small subset of the source tree.

• Added some custom attributes for marking functions that set an exception, either always, or when returning a negative value:

```
__attribute__((cpychecker_negative_result_sets_exception))
__attribute__((cpychecker_sets_exception))
```

• Improve descriptions of ranges: rather than emitting descriptions with the rather vague "value", such as:

when considering range: 1 <= value <= 0x7ffffff

instead try to embed a descriptive name for the value, such as:

when considering range: 1 <= n <= 0x7ffffff

## Mass recompile of Fedora 17's Python extension code

I ran the reference-count checker on all of the C/C++ Python extension modules in Fedora 17 and reported hundreds of genuine problems, many of which have been fixed.

In the process of doing this I found and fixed many problems in the checker itself. For example:

- the checker now understand's GCC's *\_\_builtin\_expect*, fixing various false reports about dereferencing NULL pointers when running the checker on Cython-generated code in python-lxml-2.3
- added descriptions of part of SWIG and Cython's internal APIs to suppress some false positives seen with SWIG and Cython-generated code.
- tweak the refcount rules to fix some false positives where the checker erroneously considered the case of a deallocation by:

Py\_DECREF (obj);

where "obj" provably had other references not owned by the function being analyzed, and thus for the case where  $obj-ob_refcnt > 1$  the deallocation could not happen.

The plugin also now has a triaging script which can examine all of the errors within a build and provide a report, showing all of them in prioritized categories.

The source tree now contains helper scripts for conducting such a mass recompile.

## **Pyscopg support**

Daniele Varrazzo used the checker extensively on psycopg, the popular Python interface to PostgreSQL, and was able to find and fix numerous subtle errors:

- https://fedorahosted.org/pipermail/gcc-python-plugin/2012-March/000229.html
- http://initd.org/psycopg/articles/2012/03/29/psycopg-245-released/

## Experimental new error visualization

The checker can now dump its internal representation in JSON form, via a new *-dump-json* option, and an experimental new renderer can generate HTML from this. An example can be seen here:

http://fedorapeople.org/~dmalcolm/gcc-python-plugin/2012-03-19/example/example.html

This is still a work-in-progress

## C++ support

The checker is now able to run on C++ code: support has been added for methods, references, "this", destructors, the *gcc.GimpleNop* operation.

## **Coverage of the CPython API**

The format code handling for Py\_BuildValue was missing support for the following codes:

- 'u' and 'u#'
- 'f' and 'd'
- 'D'

• 'c'

In addition, the handling for 's#' and 'z#' had a bug in which it erroneously expected an int\* or Py\_ssize\_t\*, rather than just a int or Py\_ssize\_t.

This release fixes these issues, and gives full coverage of all valid format codes for Py\_BuildValue in Python 2.

This release adds heuristics for the behavior of the following CPython API entrypoints:

- PyCode\_New
- PyCObject\_FromVoidPtrAndDesc
- PyDict\_Size
- PyErr\_Clear
- PyEval\_CallMethod
- Py\_FatalError
- PyFile\_SoftSpace, PyFile\_WriteObject, and PyFile\_WriteString
- PyFloat\_AsDouble and PyFloat\_FromDouble
- PyFrame\_New
- Py\_GetVersion
- PyImport\_AddModule
- PyIter\_Next
- PyNumber\_Int, PyNumber\_Remainder
- PyObject\_CallObject, PyObject\_GetAttr, PyObject\_GetAttrString, PyObject\_GetItem, PyObject\_SetAttr, and PyObject\_SetAttrString
- PyOS\_snprintf
- PyString\_InternFromString
- PySequence\_Concat, PySequence\_GetSlice, PySequence\_SetItem, PySequence\_Size
- PySys\_GetObject
- PyTraceBack\_Here
- PyTuple\_GetItem
- PyUnicodeUCS4\_DecodeUTF8
- PyWeakref\_GetObject

along with various other bugfixes.

# 22.8 0.9

# 22.8.1 Changes to the GCC Python Plugin

The plugin now works with GCC 4.7 prereleases (ticket #21).

The plugin is now integrated with GCC's garbage collector: Python wrapper objects keep their underlying GCC objects alive when GCC's garbage collector runs, preventing segfaults that could occur if the underlying objects were swept away from under us (ticket #1).

It's now possible to attach Python callbacks to more GCC events: *gcc.PLUGIN\_FINISH*, gcc.PLUGIN\_GGC\_START, gcc.PLUGIN\_GGC\_MARKING, gcc.PLUGIN\_GGC\_FINISH, *gcc.PLUGIN\_FINISH\_DECL* (gcc 4.7)

gcc.ArrayType has gained a "range" attribute, allowing scripts to detect out-of-bounds conditions in array-handling.

A number of memory leaks were fixed: these were found by running the plugin on itself.

Various documentation improvements (ticket #6, ticket #31).

## 22.8.2 Improvements to gcc-with-cpychecker

The gcc-with-cpychecker tool has received some deep internal improvements in this release.

The logic for analyzing the outcome of comparisons has been rewritten for this release, fixing some significant bugs that could lead to the analyzer incorrectly deciding whether or not a block of code was reachable.

Similarly, the logic for detecting loops has been rewritten, elimininating a bug in which the checker would prematurely stop analyzing loops with complicated termination conditions, and not analyze the body of the loop.

Doing so extended the reach of the checker, and enabled it to find the memory leaks referred to above.

In addition, the checker now emits more detailed information on the ranges of possible values it's considering when a comparison occurs against an unknown value:

The checker should do a better job of identifying PyObject subclasses. Previously it was treating any struct beginning with "ob\_refcnt" and "ob\_type" as a Python object (with some tweaks for python 3 and debug builds). It now also covers structs that begin with a field that's a PyObject (or subclass), since these are likely to also be PyObject subclasses.

#### Usage of deallocated memory

Previously, the checker would warn about paths through a function that could return a pointer to deallocated memory, or which tried to read through such a pointer. With this release, the checker will now also warn about paths through a function in which a pointer to deallocated memory is passed to a function.

For example, given this buggy code:

```
extern void some_function(PyObject *);
void
test(PyObject *self, PyObject *args)
{
    /* Create an object: */
    PyObject *tmp = PyLong_FromLong(0x1000);
```

(continues on next page)

(continued from previous page)

```
if (!tmp) {
    return;
}
/*
    Now decref the object. Depending on what other references are owned
    on the object, it can reach a refcount of zero, and thus be deallocated:
    */
Py_DECREF(tmp);
    /* BUG: the object being returned may have been deallocated */
some_function(tmp);
```

the checker will emit this warning:

```
input.c: In function 'test':
input.c:45: warning: passing pointer to deallocated memory as argument 1 of function_
→at input.c:45: memory deallocated at input.c:42 [enabled by default]
input.c:32: note: when PyLong_FromLong() succeeds at:
                                                         PyObject *tmp = PyLong_
→FromLong(0x1000);
input.c:34: note: taking False path at:
                                           if (!tmp) {
input.c:42: note: reaching: Py_DECREF(tmp);
input.c:42: note: when taking False path at:
                                                Py_DECREF(tmp);
input.c:42: note: reaching: Py_DECREF(tmp);
input.c:42: note: calling tp_dealloc on PyLongObject allocated at input.c:32 at:
→Py_DECREF(tmp);
input.c:45: note: reaching:
                               foo(tmp);
input.c:30: note: graphical error report for function 'passing_dead_object_to_function
↔' written out to 'input.c.test-refcount-errors.html'
```

#### Coverage of the CPython API

This release adds heuristics for the behavior of the following CPython API entrypoints:

- PyString\_Concat
- PyString\_ConcatAndDel

along with various other bugfixes and documentation improvements.

# 22.9 0.8

Thanks to David Narvaez and Tom Tromey for their code contributions to this release.

## 22.9.1 Changes to the GCC Python Plugin

## Initial C++ support

This release adds the beginnings of C++ support: gcc.FunctionDecl instances now have a "fullname" attribute, along with "is\_public", "is\_private", "is\_protected", "is\_static" booleans.

For example, given this code:

```
namespace Example {
    struct Coord {
        int x;
        int y;
    };
    class Widget {
    public:
        void set_location(const struct Coord& coord);
    };
};
```

*set\_location*'s fullname is:

'void Example::Widget::set\_location(const Example::Coord&)'

This is only present when the plugin is invoked from the C++ frontend (*cc1plus*), gracefully handling the case when we're invoked from other language frontends.

Similarly, gcc.MethodType has gained an "argument\_types" attribute.

#### **Unconditional warnings**

The gcc.warning() function in previous versions of the plugin required an "option" argument, such as gcc. Option('-Wformat')

It's now possible to emit an unconditional warning, by supplying *None* for this argument, which is now the default value:

gcc.warning(func.start, 'this is an unconditional warning')

\$ ./gcc-with-python script.py input.c input.c:25:1: warning: this is an unconditional warning [enabled by default]

which will be an error if -Werror is supplied as a command-line argument to gcc:

```
$ ./gcc-with-python script.py -Werror input.c
input.c:25:1: error: this is an unconditional warning [-Werror]
```

## 22.9.2 Improvements to gcc-with-cpychecker

The *"libcpychecker"* Python code is a large example of using the plugin: it extends GCC with code that tries to detect various bugs in CPython extension modules.

As of this release, all of the errors emitted by the tool have been converted to warnings. This should make *gcc-with-cpychecker* more usable as a drop-in replacement for *gcc*: the first source file with a refcounting error should no longer terminate the build (unless the program uses –Werror, of course).

#### Verification of PyMethodDef tables

This release adds checking of tables of PyMethodDef initialization values, used by Python extension modules for binding C functions to Python methods.

The checker will verify that the signatures of the callbacks match the flags, and that the such tables are NULL terminated:

#### Coverage of the CPython API

When the checker warns about code that can erroneously pass NULL to various CPython API entrypoints which are known to implicitly dereference those arguments, the checker will now add an explanatory note about why it is complaining.

For example:

The checker will now verify the argument lists of invocations of PyObject\_CallFunctionObjArgs and PyObject\_CallMethodObjArgs, checking that all of the arguments are of the correct type (PyObject\* or subclasses), and that the list is NULL-terminated:

This release also adds heuristics for the behavior of the following CPython API entrypoints:

- PyArg\_Parse
- PyCObject\_{As,From}VoidPtr
- PyCallable\_Check
- PyCapsule\_GetPointer
- PyErr\_{NewException,SetNone,WarnEx}
- PyEval\_CallObjectWithKeywords
- PyEval\_{Save,Restore}Thread (and thus the Py\_{BEGIN,END}\_ALLOW\_THREADS macros)
- PyList\_{GetItem,Size}
- PyLong\_FromLongLong
- PyMapping\_Size

- PyModule\_GetDict
- PyObject\_AsFileDescriptor
- PyObject\_Call{Function,FunctionObjArgs,MethodObjArgs}
- PyObject\_Generic{Get,Set}Attr
- PyString\_Size
- PyTuple\_Pack
- PyUnicode\_AsUTF8String
- Py\_AtExit

## **Bug fixes**

• gcc-with-cpychecker will now try harder on functions that are too complicated to fully handle. Previously, when a function was too complicated for the reference-count tracker to fully analyze, it would give up, performing no analysis. The checker will now try to obtain at least some subset of the list of all traces through the function, and analyze those. It will still note that the function was too complicated to fully analyze.

Given that we do a depth-first traversal of the tree, and that "success" transitions are typically visited before "failure" transitions, this means that it should at least analyze the trace in which all functions calls succeed, together with traces in which some of the later calls fail.

• the reference-count checker now correctly handles "static" *PyObject*\* local variables: a *static PyObject* \* local preserves its value from call to call, and can thus permanently own a reference.

Fixes a false-positive seen in psycopg2-2.4.2 (*psycopg/psycopgmodule.c:psyco\_GetDecimalType*) where the refcount checker erroneously reported that a reference was leaked.

• the checker for Py\_BuildValue("O") (and "S" and "N") was being too strict, requiring a (PyObject\*). Although it's not explicitly documented, it's clear that these can also accept pointers to any PyObject subclass.

Fixes a false positive seen when running gcc-with-cpychecker on coverage-3.5.1b1.tar.gz, in which *coverage/tracer.c:Tracer\_trace* passes a PyFrameObject\* as an argument to such a call.

• the reference-count checker now correctly suppresses reports about "leaks" for traces that call a function that never return (such as *abort()*).

Fixes a false positive seen in rpm-4.9.1.2 in a handler for fatal errors: (in python/rpmts-py.c:die) where the checker erroneously reported that a reference was leaked.

- *tp\_iternext* callbacks are allowed to return NULL without setting an exception. The reference-count checker will now notice if a function is used in such a role, and suppress warnings about such behavior.
- fixed various Python tracebacks (tickets #14, #19, #20, #22, #23, #24, #25)
- various other fixes

# 22.10 0.7

This is a major update to the GCC Python plugin.

The main example script, cpychecker, has seen numerous improvements, and has now detected many referencecounting bugs in real-world CPython extension code. The usability and signal:noise ratio is greatly improved over previous releases.

# 22.10.1 Changes to the GCC Python Plugin

It's now possible to create custom GCC attributes from Python, allowing you to add custom high-level annotation to a C API, and to write scripts that will verify these properties. It's also possible to inject preprocessor macros from Python. Taken together, this allows code like this:

```
#if defined(WITH_ATTRIBUTE_CLAIMS_MUTEX)
 #define CLAIMS_MUTEX(x) __attribute__((claims_mutex(x)))
#else
 #define CLAIMS_MUTEX(x)
#endif
#if defined(WITH_ATTRIBUTE_RELEASES_MUTEX)
#define RELEASES_MUTEX(x) __attribute__((releases_mutex(x)))
#else
#define RELEASES_MUTEX(x)
#endif
/* Function declarations with custom attributes: */
extern void some_function(void)
    CLAIMS_MUTEX("io");
extern void some_other_function (void)
    RELEASES_MUTEX("io");
extern void yet_another_function(void)
    CLAIMS_MUTEX("db")
    CLAIMS_MUTEX("io")
    RELEASES_MUTEX("io");
```

Other improvements:

- gcc's debug dump facilities are now exposed via a Python API
- it's now possible to run Python commands in GCC (rather than scripts) using -fplugin-arg-python-command
- improvements to the "source location" when reporting on an unhandled Python exception. Amongst other tweaks, it's now possible for a script to override this, which the cpychecker uses, so that if it can't handle a particular line of C code, the GCC error report gives that location before reporting the Python traceback (making debugging much easier).
- "switch" statements are now properly wrapped at the Python level (gcc.GimpleSwitch)
- C bitfields are now wrapped at the Python level
- gcc.Type instances now have a "sizeof" attribute, and an "attributes" attribute.
- · added a gcc.Gimple.walk\_tree method, to make it easy to visit all nodes relating to a statement
- added a new example: spell-checking all string literals in code

## 22.10.2 Improvements to "cpychecker"

The "libcpychecker" Python code is a large example of using the plugin: it extends GCC with code that tries to detect various bugs in CPython extension modules.

The cpychecker analyzes the paths that can be followed through a C function, and verifies various properties, including reference-count handling.

As of this release, the pass has found many reference-counting bugs in real-world code. You can see a list of the bugs that it has detected at:

http://gcc-python-plugin.readthedocs.org/en/latest/success.html

The checker is now *almost* capable of fully handling the C code within the gcc python plugin itself.

The checker has also been reorganized to (I hope) make it easy to add checking for other libraries and APIs.

#### Major rewrite of reference-count tracking

I've rewritten the internals of how reference counts are tracked: the code now makes a distinction betweeen all of the reference that can be analysed within a single function, versus all of the other references that may exist in the rest of the program.

This allows us to know for an object e.g. that the function doesn't directly own any references, but that the reference count is still > 0 (a "borrowed reference"), as compared to the case where the function owns a reference, but we don't know of any in the rest of the program (this is typical when receiving a "new reference" e.g. from a function call to a constructor).

Within the reference-count checker, we now look for memory locations that store references to objects. If those locations not on the stack, then the references they store are now assumed to legally count towards the ob\_refcnt that the function "owns". This is needed in order to correctly handle e.g. the PyList\_SET\_ITEM() macro, which directly writes to the list's ob\_item field, "stealing" a reference: we can detect these references, and count them towards the ob\_refcnt value.

The checker can now detect types that look like PyObject subclasses at the C level (by looking at the top-most fields), and uses this information in various places.

The checker now exposes custom GCC attributes allowing you to mark APIs that have non-standard reference-handling behavior:

```
PyObject *foo(void)
CPYCHECKER_RETURNS_BORROWED_REF;
extern void bar(int i, PyObject *obj, int j, PyObject *other)
CPYCHECKER_STEALS_REFERENCE_TO_ARG(2)
CPYCHECKER_STEALS_REFERENCE_TO_ARG(4);
```

It also exposes an attribute allowing you to the run-time and compile-time type information for a Python extension class:

## Function calls with NULL-pointer arguments

The checker knows about various CPython API hooks that will crash on NULL pointer arguments, and will emit warnings when it can determine a path through the code that will lead to a definite call with a NULL value.

## **Dereferences of uninitialized pointers**

The checker will now complain about paths through a function for which it can prove that an uninitialized pointer will be dereferenced.

## **Error-reporting improvements**

The error-reporting machinery can generate HTML reports: see e.g.: http://readthedocs.org/docs/gcc-python-plugin/en/latest/cpychecker.html#reference-count-checking and http://dmalcolm.livejournal.com/6560.html

The checker can now annotate its HTML (and textual) reports with information showing how some pertinent aspect of the program's state changes during a particular path through a function.

For example, when reporting on reference-counting errors, the HTML report showing the flow through the function will now display all changes to an object's ob\_referit, together with all changes to what the value ought to be (e.g. due to pointers being stored to persistent memory locations):

```
File:
                               input.c
 Function: test
 Error:
                               ob_refcnt of '*list' is 1 too high
22 Pv0bject *
23 test(Py0bject *self, Py0bject *args)
24 {
25
                            Py0bject *list;
26
                            PyObject *item;
27
                              list = PyList_New(1);
                                    when PyList_New() succeeds
                                    PyListObject allocated at:
                                                                                                                         list = PyList New(1);
                                    observed for the second secon
28
                              if (!list)
                                    taking False path
29
                                            return NULL;
30
                              item = PyLong_FromLong(42);
                                    when PyLong_FromLong() fails
31
                                        This error handling is incorrect: it's missing an
                                              vocation of Py_DECREF(list): */
32
33
                                          (!item)
                              if
                                    taking True path
34
                                              return NULL;
35
                                          This steals a reference to item; item is not leaked when we get here: */
36
                            PyList_SetItem(list, 0, item);
37
                            return list;
38 }
                                    ob_refent of '*list' is 1 too high
                                    was expecting final ob_refert to be N + 0 (for some unknown N)
                                    but final ob_refcnt is N + 1
```

Similarly, when reporting on exception-handling errors, it now displays the "history" of changes to the thread-local exception state.

There's also a debug mode which dumps \_everything\_ that changes within the report, which is helpful for debugging the checker itself.

The error report will attempt to use the most representative name for a leaked object, using a variable name or a C expression fragment as appropriate.

The checker will attempt to combine duplicate error reports, so that it will only emit one error for all of the various traces of execution that exhibit a particular reference-counting bug.

Finally, when writing out an HTML report, the path to the HTML is now noted within gcc's regular stderr messages.

## Signal:noise ratio improvements

To suppress various false-positives that I commonly ran into on real code, the checker now makes certain assumptions:

- When encountering an unknown function that returns a PyObject\*, the checker assumes that it will either return a new reference to a sane object (with a sane ob\_type), or return NULL and set the thread-local exception state.
- The checker assumes that a PyObject\* argument to a function is non-NULL and has a >0 refcount, and has a sane ob\_type (e.g. with a sane refcount and tp\_dealloc)
- When dereferencing a pointer that it has no knowledge about (e.g. a pointer field in a structure), the checker now assumes that it's non-NULL, unless it knows that NULL is a definite possibility i.e. it optimistically assumes that you know what you're doing (this could be turned into a command-line option). Note that for the cases where we know that the pointer can \_definitely\_ be NULL, an error will still be reported (e.g. when considering the various possible return values for a function known to be able to return NULL).

## **Coverage of the CPython API**

I've gone through much of the CPython API, "teaching" the checker about the reference-count semantics of each API call (and which calls will crash if fed a NULL pointer). This involves writing a simple fragment of Python code for each function, which describes the various different affects that the call can have on the internal state within the callee.

#### This release adds support for calls to the following:

- \_PyObject\_New
- Py\_{Initialize|Finalize}
- Py\_InitModule4
- PyArg\_ParseTuple[AndKeywords], and the PY\_SSIZE\_T\_CLEAN variants (only partial coverage so far: "O", "O!" should work though)
- PyArg\_UnpackTuple
- PyBool\_FromLong
- Py\_BuildValue and the PY\_SSIZE\_T\_CLEAN variant (only partial coverage so far)
- PyDict\_{GetItem,GetItemString,New,SetItem,SetItemString}
- PyErr\_{Format,NoMemory,Occurred,Print,PrintEx,SetFromErrno[WithFilename], SetObject,SetString}
- PyEval\_InitThreads
- PyGILState\_{Ensure,Release}
- PyImport\_{AppendInittab,ImportModule}

- PyInt\_{AsLong,FromLong}
- PyList\_Append
- PyLong\_{FromString,FromVoidPtr}
- PyMem\_{Malloc,Free}
- PyModule\_Add{IntConstant,Object,StringConstant}
- PyObject\_{Call,CallMethod,HasAttrString,IsTrue,Repr,Str}
- PyRun\_{SimpleFileExFlags,SimpleStringFlags}
- PySequence\_GetItem
- PyString\_{AsString,FromFormat,FromString,FromStringAndSize}
- PyStructSequence\_{InitType,New}
- PySys\_SetObject
- PyTuple\_{New,SetItem,Size}
- PyType\_{IsSubtype,Ready}

I've been targetting those API entrypoints that I use myself in the plugin; this is one area which is particularly amenable to patching, for anyone who wants to get involved. I've also added a (disabled) hook that complains about Python API entrypoints that weren't explicitly handled, to make it easy to find gaps in our coverage of the CPython API.

## Other user-visible improvments

- There's now a "gcc-with-cpychecker" harness, to make it easier to invoke GCC with the cpychecker code from e.g. Makefiles
- The checker now respects \_\_attribute((nonnull)) on function arguments when detecting NULL pointers
- Handle functions that don't return (e.g. "exit")
- Number the unknown heap regions, to clarify things when there's more than one

## Internal improvements

- The cpychecker now has some protection against combinatorial explosion for functions that have very large numbers of possible routes through them. For such functions, the checker will emit a note on stderr and not attempt to find reference-counting bugs in the function.
- The cpychecker is now done as a custom pass (rather than by wiring up a callback associated with every pass)
- I've tuned the logging within the checker, eliminating some CPU/memory consumption issues seen when analysing complicated C code. In particular, the log message arguments are now only expanded when logging is enabled (previously this was happening all the time).
- Lots of other internal improvements and bug fixes (e.g. handling of arrays vs pointers, static vs auto local variables, add missing handlers for various kinds of C expression, lots of work on improving the readability of error messages)

# CHAPTER 23

# Appendices

The following contain tables of reference material that may be useful when writing scripts.

# 23.1 All of GCC's passes

This diagram shows the various GCC optimization passes, arranged vertically, showing child passes via indentation.

The lifetime of the various properties that they maintain is shown, giving the pass that initially creates the data (if any), the pass that destroys it (if any), and each pass that requires a particular property (based on the PROP\_\* flags).

These tables contain the same information. The diagram and tables were autogenerated, using GCC 4.6.0

# 23.1.1 The lowering passes

Pass Name	Required properties	Provided properties	Destroyed properties
*warn_unused_result	gimple_any		
*diagnose_omp_blocks	gimple_any		
mudflap1	gimple_any		
omplower	gimple_any	gimple_lomp	
lower	gimple_any	gimple_lcf	
ehopt	gimple_lcf		
eh	gimple_lcf	gimple_leh	
cfg	gimple_leh	cfg	
*warn_function_return	cfg		
*build_cgraph_edges	cfg		

# 23.1.2 The "small IPA" passes

Pass Name	Required properties	Provided properties	Destroyed properties
*free_lang_data	gimple_any, gimple_lcf, gimple_leh, cfg		
visibility			
early_local_cleanups			
> *free_cfg_annotations	cfg		
> *init_datastructures	cfg		
> ompexp	gimple_any		
> *referenced_vars	gimple_leh, cfg	referenced_vars	
> ssa	cfg, referenced_vars	ssa	
> veclower	cfg		
> *early_warn_uninitialized	ssa		
> *rebuild_cgraph_edges	cfg		
> inline_param	-		
> einline			
> early_optimizations			
>> *remove_cgraph_callee_edges			
>> copyrename	cfg, ssa		
>> ccp	cfg, ssa		
>> forwprop	cfg, ssa		
>> ealias	cfg, ssa		
>> esra	cfg, ssa		
>> copyprop	cfg, ssa		
>> mergephi	cfg, ssa		
>> cddce	cfg, ssa		
>>eipa_sra			
>> tailr	cfg, ssa		
>> switchconv	cfg, ssa		
>> ehcleanup	gimple_lcf		
>> profile	cfg		
>> local-pure-const			
>> fnsplit	cfg		
> release_ssa	ssa		
> *rebuild_cgraph_edges	cfg		
> inline_param			
tree_profile_ipa			
> feedback_fnsplit	cfg		
increase_alignment			
matrix-reorg			
emutls	cfg, ssa		

# 23.1.3 The "regular IPA" passes

Pass Name	Required properties	Provided proper-	Destroyed proper-
		ties	ties
whole-	gimple_any, gimple_lcf, gimple_leh,		
program	cfg		
ipa-profile			
ср			
cdtor			
inline			
pure-const			
static-var			
type-escape-			
var			
pta			
ipa_struct_reorg			

# 23.1.4 Passes generating Link-Time Optimization data

Pass Name	Required properties	Provided ties	proper-	Destroyed ties	proper-
lto_gimple_out	gimple_any, gimple_lcf, gimple_leh, cfg				
lto_decls_out					

#### 23.1.5 The "all other passes" catch-all

Pass Name	Required properties	Provided properties	Destroyed properties
ehdisp	gimple_any, gimple_lcf, gimple_leh, cfg		
*all_optimizations			
> *remove_cgraph_callee_edges			
> *strip_predict_hints	cfg		
> copyrename	cfg, ssa		
> cunrolli	cfg, ssa		
> ccp	cfg, ssa		
> forwprop	cfg, ssa		
> cdce	cfg, ssa		
> alias	cfg, ssa		
> retslot	ssa		
> phiprop	cfg, ssa		
> fre	cfg, ssa		
> copyprop	cfg, ssa		
> mergephi	cfg, ssa		
> vrp	ssa		
> dce	cfg, ssa		
> cselim	cfg, ssa		
> ifcombine	cfg, ssa		
> phiopt	cfg, ssa		

Pass Name	Required properties	Provided properties	Destroyed properties
> tailr	cfg, ssa		
> ch	cfg, ssa		
> stdarg	cfg, ssa		
> cplxlower	ssa	gimple_lcx	
> sra	cfg, ssa		
> copyrename	cfg, ssa		
> dom	cfg, ssa		
> phicprop	cfg, ssa		
> dse	cfg, ssa		
> reassoc	cfg, ssa		
> dce	cfg, ssa		
> forwprop	cfg, ssa		
> phiopt	cfg, ssa		
> objsz	cfg, ssa		
> ccp	cfg, ssa		
> copyprop	cfg, ssa		
> sincos	ssa		
> bswap	ssa ssa		
> crited	cfg	no crit edges	
> pre	cfg cfg, ssa, no_crit_edges	no_crit_edges	
> sink	cfg, ssa, no_crit_edges		
> loop	cfg cfg		
> loopinit	cfg		
>> lim			
	cfg		
>> copyprop	cfg, ssa		
>> dceloop >> unswitch	cfg, ssa		
	cfg		
>> sccp	cfg, ssa		
>> *record_bounds	cfg, ssa		
>> ckdd	cfg, ssa		
>>ldist	cfg, ssa		
>> copyprop	cfg, ssa		
>> graphite0	cfg, ssa		
>>> graphite	cfg, ssa		
>>> lim	cfg		
>>> copyprop	cfg, ssa		
>>> dceloop	cfg, ssa		
>> ivcanon	cfg, ssa		
>> ifcvt	cfg, ssa		
>> vect	cfg, ssa		
>>> veclower2	cfg		
>>> dceloop	cfg, ssa		
>> pcom	cfg		
>> cunroll	cfg, ssa		
>> slp	cfg, ssa		
>> parloops	cfg, ssa		
>> aprefetch	cfg, ssa		
>> ivopts	cfg, ssa		
>>loopdone	cfg		

Table 2 - continued from pre	evious page
------------------------------	-------------

Pass Name	Required properties	Provided properties	Destroyed properties
> recip	ssa		
> reassoc	cfg, ssa		
> vrp	ssa		
> dom	cfg, ssa		
> phicprop > cddce	cfg, ssa		
	cfg, ssa		
> tracer > uninit			
	ssa		
> dse	cfg, ssa		
> forwprop	cfg, ssa		
> phiopt	cfg, ssa		
> fab	cfg, ssa		
> widening_mul	ssa		
> tailc	cfg, ssa		
> copyrename	cfg, ssa		
> uncprop	cfg, ssa		
> local-pure-const			
cplxlower0	cfg	gimple_lcx	
ehcleanup	gimple_lcf		
resx	gimple_lcf		
nrv	cfg, ssa		
mudflap2	gimple_leh, cfg, ssa		
optimized	cfg		
	-		
*warn_function_noreturn	cfg		
expand	cfg gimple_leh, cfg, ssa, gimple_lcx	rtl	gimple_any, gimple_lcf, gimp
expand *rest_of_compilation	•	rtl	gimple_any, gimple_lcf, gimp
expand	gimple_leh, cfg, ssa, gimple_lcx	rtl	gimple_any, gimple_lcf, gimp
expand *rest_of_compilation	gimple_leh, cfg, ssa, gimple_lcx	rtl	gimple_any, gimple_lcf, gimp
expand *rest_of_compilation > *init_function	gimple_leh, cfg, ssa, gimple_lcx	rtl	gimple_any, gimple_lcf, gimp
expand *rest_of_compilation > *init_function > sibling	gimple_leh, cfg, ssa, gimple_lcx	rtl	gimple_any, gimple_lcf, gimp
expand *rest_of_compilation > *init_function > sibling > rtl eh	gimple_leh, cfg, ssa, gimple_lcx	rtl	gimple_any, gimple_lcf, gimp
expand *rest_of_compilation > *init_function > sibling > rtl eh > initvals	gimple_leh, cfg, ssa, gimple_lcx	rtl	gimple_any, gimple_lcf, gimp
expand *rest_of_compilation > *init_function > sibling > rtl eh > initvals > unshare	gimple_leh, cfg, ssa, gimple_lcx	rtl rtl cfglayout	gimple_any, gimple_lcf, gimp
expand *rest_of_compilation > *init_function > sibling > rtl eh > initvals > unshare > vregs > into_cfglayout	gimple_leh, cfg, ssa, gimple_lcx		gimple_any, gimple_lcf, gimp
expand *rest_of_compilation > *init_function > sibling > rtl eh > initvals > unshare > vregs > into_cfglayout > jump	gimple_leh, cfg, ssa, gimple_lcx		gimple_any, gimple_lcf, gimp
expand *rest_of_compilation > *init_function > sibling > rtl eh > initvals > unshare > vregs > into_cfglayout > jump > subreg1	gimple_leh, cfg, ssa, gimple_lcx		gimple_any, gimple_lcf, gimp
expand *rest_of_compilation > *init_function > sibling > rtl eh > initvals > unshare > vregs > into_cfglayout > jump	gimple_leh, cfg, ssa, gimple_lcx		gimple_any, gimple_lcf, gimp
expand *rest_of_compilation > *init_function > sibling > rtl eh > initvals > unshare > vregs > into_cfglayout > jump > subreg1 > dfinit > cse1	gimple_leh, cfg, ssa, gimple_lcx		gimple_any, gimple_lcf, gimp
expand *rest_of_compilation > *init_function > sibling > rtl eh > initvals > unshare > vregs > into_cfglayout > jump > subreg1 > dfinit > cse1 > fwprop1	gimple_leh, cfg, ssa, gimple_lcx rtl		gimple_any, gimple_lcf, gimp
expand *rest_of_compilation > *init_function > sibling > rtl eh > initvals > unshare > vregs > into_cfglayout > jump > subreg1 > dfinit > cse1 > fwprop1 > cprop	gimple_leh, cfg, ssa, gimple_lcx rtl		gimple_any, gimple_lcf, gimp
expand*rest_of_compilation> *init_function> sibling> rtl eh> initvals> unshare> vregs> into_cfglayout> jump> subreg1> dfinit> cse1> fwprop1> cprop> rtl pre	gimple_leh, cfg, ssa, gimple_lcx rtl 		gimple_any, gimple_lcf, gimp
expand *rest_of_compilation > *init_function > sibling > rtl eh > initvals > unshare > vregs > into_cfglayout > jump > subreg1 > dfinit > cse1 > fwprop1 > cprop > rtl pre > hoist	gimple_leh, cfg, ssa, gimple_lcx rtl 		gimple_any, gimple_lcf, gimp
expand *rest_of_compilation > *init_function > sibling > rtl eh > initvals > unshare > vregs > into_cfglayout > jump > subreg1 > dfinit > cse1 > fwprop1 > cprop > rtl pre > hoist > cprop	gimple_leh, cfg, ssa, gimple_lcx rtl 		gimple_any, gimple_lcf, gimp
expand*rest_of_compilation> *init_function> sibling> rtl eh> initvals> unshare> vregs> into_cfglayout> jump> subreg1> dfinit> cse1> fwprop1> cprop> rtl pre> hoist> cprop> store_motion	gimple_leh, cfg, ssa, gimple_lcx rtl 		gimple_any, gimple_lcf, gimp
expand*rest_of_compilation> *init_function> sibling> rtl eh> initvals> unshare> vregs> into_cfglayout> jump> subreg1> dfinit> cse1> fwprop1> cprop> rtl pre> hoist> cprop> store_motion> cse_local	gimple_leh, cfg, ssa, gimple_lcx rtl 		gimple_any, gimple_lcf, gimple_lcf, gimple_any, gimple_lcf, gimple_lcf, gimple_lcf, gimple_lcf, gimple_lcf, gimple_any, gimple
expand*rest_of_compilation> *init_function> sibling> rtl eh> initvals> unshare> vregs> into_cfglayout> jump> subreg1> dfinit> cse1> fwprop1> cprop> rtl pre> hoist> cprop> store_motion> cse_local> ce1	gimple_leh, cfg, ssa, gimple_lcx rtl 		gimple_any, gimple_lcf, gim
expand*rest_of_compilation> *init_function> sibling> rtl eh> initvals> unshare> vregs> into_cfglayout> jump> subreg1> dfinit> cse1> fwprop1> cprop> rtl pre> hoist> cprop> store_motion> cse_local> cel> reginfo	gimple_leh, cfg, ssa, gimple_lcx rtl 		gimple_any, gimple_lcf, gimple_lcf, gimple_any, gimple_lcf, gimple
expand*rest_of_compilation> *init_function> sibling> rtl eh> initvals> unshare> vregs> into_cfglayout> jump> subreg1> dfinit> cse1> fwprop1> cprop> rtl pre> hoist> cprop> store_motion> cse_local> ce1> reginfo> loop2	gimple_leh, cfg, ssa, gimple_lcx rtl 		gimple_any, gimple_lcf, gimp
expand*rest_of_compilation> *init_function> sibling> rtl eh> initvals> unshare> vregs> into_cfglayout> jump> subreg1> dfinit> cse1> fwprop1> cprop> rtl pre> hoist> cprop> store_motion> cse_local> cel> reginfo	gimple_leh, cfg, ssa, gimple_lcx rtl 		gimple_any, gimple_lcf, gimp

Table 2 – continued from previous page

Pass Name	Required properties	Provided properties	Destroyed properties
>>loop2_unswitch		<u> </u>	
>> loop2_unroll	+		+
>>loop2_doloop	+		+ +
>>loop2_done	+		+ +
> web	+		+ ,
> cprop	cfglayout	-	+
> cse2			1
>dse1			
> fwprop2			
> auto_inc_dec			1
> init-regs			
> ud dce			
> combine	cfglayout		
> ce2			
> bbpart	cfglayout		
> regmove			
> outof_cfglayout			cfglayout
> split1			
> subreg2			
> no-opt dfinit			
> *stack_ptr_mod			
> mode_sw			
> asmcons			
> sms			
> sched1			
> ira			
> *all-postreload	rtl		
>> postreload			
>> gcse2			
>> split2			
>> zee			
>> cmpelim			
>> btl1			
>> pro_and_epilogue			
>>dse2			
>> csa			
>> peephole2			
>>ce3			
>> rnreg			
>> cprop_hardreg			
>> rtl dce			
>> bbro			
>> btl2			
>> *leaf_regs			
>> split4			
>> sched2			
>> *stack_regs			
>>> split3			
>>> stack			

Required properties	Provided properties	Destroyed properties
		cfg
		rtl
· · · · · · · · · · · · · · · · · · ·	Required properties	1 10

Table 2 – continued from previous page

# 23.2 gcc. Tree operators by symbol

The following shows the symbol used for each expression subclass in debug dumps, as returned by the various *get\_symbol()* class methods.

There are some duplicates (e.g. - is used for both gcc.MinusExpr as an infix binary operator, and by gcc. NegateExpr as a prefixed unary operator).

Class	get_symbol()
gcc.AddrExpr	&
gcc.BitAndExpr	&
gcc.BitIorExpr	1
gcc.BitNotExpr	~
gcc.BitXorExpr	٨
gcc.CeilDivExpr	/[cl]
gcc.CeilModExpr	%[cl]
gcc.EqExpr	==
gcc.ExactDivExpr	/[ex]
gcc.FloorDivExpr	/[fl]
gcc.FloorModExpr	%[fl]
gcc.GeExpr	>=
gcc.GtExpr	>
gcc.IndirectRef	*
gcc.LeExpr	<=
gcc.LrotateExpr	<i>r</i> <<
gcc.LshiftExpr	<<
gcc.LtExpr	<
gcc.LtgtExpr	<>
gcc.MaxExpr	max
gcc.MinExpr	min
gcc.MinusExpr	-
Contin	ued on next page

23.2. gcc. Tree operators by symbol

Class	get_symbol()
gcc.ModifyExpr	=
gcc.MultExpr	*
gcc.NeExpr	!=
gcc.NegateExpr	-
gcc.OrderedExpr	ord
gcc.PlusExpr	+
gcc.PointerPlusExpr	+
gcc.PostdecrementExpr	_
gcc.PostincrementExpr	++
gcc.PredecrementExpr	_
gcc.PreincrementExpr	++
gcc.RdivExpr	/
gcc.ReducPlusExpr	r+
gcc.RoundDivExpr	/[rd]
gcc.RoundModExpr	%[rd]
gcc.RrotateExpr	<i>r&gt;&gt;</i>
gcc.RshiftExpr	>>
gcc.TruncDivExpr	1
gcc.TruncModExpr	%
gcc.TruthAndExpr	&&
gcc.TruthAndifExpr	&&
gcc.TruthNotExpr	!
gcc.TruthOrExpr	II
gcc.TruthOrifExpr	II
gcc.TruthXorExpr	۸
gcc.UneqExpr	<i>u</i> ==
gcc.UngeExpr	<i>u&gt;=</i>
gcc.UngtExpr	<i>u&gt;</i>
gcc.UnleExpr	<i>u</i> <=
gcc.UnltExpr	<i>u</i> <
gcc.UnorderedExpr	unord
gcc.VecLshiftExpr	<i>v</i> <<
gcc.VecRshiftExpr	<i>v&gt;&gt;</i>
gcc.WidenMultExpr	w*
gcc.WidenSumExpr	w+

Table 3 – continued from previous page

This document describes the Python plugin I've written for GCC. In theory the plugin allows you to write Python scripts that can run inside GCC as it compiles code, exposing GCC's internal data structures as a collection of Python classes and functions. The bulk of the document describes the Python API it exposes.

Hopefully this will be of use for writing domain-specific warnings, static analysers, and the like, and for rapid prototyping of new GCC features.

I've tried to stay close to GCC's internal representation, but using classes. I hope that the resulting API is pleasant to work with.

The plugin is a work-in-progress; the API may well change.

Bear in mind that writing this plugin has been the first time I have worked with the insides of GCC. I have only wrapped the types I have needed, and within them, I've only wrapped properties that seemed useful to me. There may well be plenty of interesting class and properties for instances that can be added (patches most welcome!). I may also

have misunderstood how things work.

Most of my development has been against Python 2 (2.7, actually), but I've tried to make the source code of the plugin buildable against both Python 2 and Python 3 (3.2), giving separate python2.so and python3.so plugins. (I suspect that it's only possible to use one or the other within a particular invocation of "gcc", due to awkward dynamic-linker symbol collisions between the two versions of Python).

The plugin is Free Software, licensed under the GPLv3 (or later).

# CHAPTER 24

Indices and tables

- genindex
- modindex
- search

#### Index

# Symbols

-dump-json

gcc-with-cpychecker command line option, 86 -maxtrans <int>

gcc-with-cpychecker command line option, 86 \_\_init\_\_() (gcc.Location method), 34

# A

add\_fixit\_replace() (gcc.RichLocation method), 34 addr (gcc.Tree attribute), 41 alias\_of (gcc.NamespaceDecl attribute), 45 args (gcc.GimpleCall attribute), 68 args (gcc.GimplePhi attribute), 69 argument\_types (gcc.FunctionType attribute), 49 argument\_types (gcc.MethodType attribute), 49 arguments (gcc.FunctionDecl attribute), 44 array (gcc.ArrayRef attribute), 58 ArrayRangeRef (built-in class), 59 AttrAddrExpr (built-in class), 59 attributes (gcc.Type attribute), 46

# В

basever (gcc.Version attribute), 115 basic\_blocks (gcc.Cfg attribute), 37 BitFieldRef (built-in class), 59 block (gcc.Gimple attribute), 65 block (gcc.TranslationUnitDecl attribute), 13

# С

call\_stmt (gcc.CallgraphEdge attribute), 110 callee (gcc.CallgraphEdge attribute), 110 callees (gcc.CallgraphNode attribute), 109 caller (gcc.CallgraphEdge attribute), 109 callers (gcc.CallgraphNode attribute), 109 callgraph\_node (gcc.FunctionDecl attribute), 45 caret (gcc.Location attribute), 34 cfg (gcc.Function attribute), 37 column (gcc.Location attribute), 33 complex (gcc.Edge attribute), 39 configuration\_arguments (gcc.Version attribute), 115 const, 46 const\_equivalent, 46 constant (gcc.Constant attribute), 50 current\_value (gcc.Parameter attribute), 113

### D

datestamp (gcc.Version attribute), 115 debug() (gcc.Tree method), 41 decl (gcc.CallgraphNode attribute), 109 decl (gcc.Function attribute), 37 decl (gcc.Variable attribute), 13 declarations (gcc.NamespaceDecl attribute), 45 def\_stmt (gcc.SsaName attribute), 64 default\_value (gcc.Parameter attribute), 114 dereference (gcc.ArrayType attribute), 48 dereference (gcc.VectorType attribute), 48 dereference (gcc.VectorType attribute), 48 dest (gcc.Edge attribute), 39 devphase (gcc.Version attribute), 115 dump\_enabled (gcc.Pass attribute), 72

# Е

end (gcc.Function attribute), 37 entry (gcc.Cfg attribute), 37 execute(), 73 exit (gcc.Cfg attribute), 37 exprcode (gcc.GimpleAssign attribute), 67, 69 exprcode (gcc.GimpleCond attribute), 68 exprtype (gcc.Gimple attribute), 65

# F

false\_label (gcc.GimpleCond attribute), 68 false\_value (gcc.Edge attribute), 39 field (gcc.ComponentRef attribute), 58 fields (gcc.RecordType attribute), 49 file (gcc.Location attribute), 33 finish (gcc.Location attribute), 34 fn (gcc.GimpleCall attribute), 68 fndecl (gcc.GimpleCall attribute), 68 fullname (gcc.FunctionDecl attribute), 44 funcdef\_no (gcc.Function attribute), 37 function (gcc.FunctionDecl attribute), 44

### G

gate(), 73 gcc-with-cpychecker command line option -dump-json, 86 -maxtrans <int>, 86 gcc.argument dict (built-in variable), 10 gcc.argument tuple (built-in variable), 11 gcc.ArrayRef (built-in class), 58 gcc.ArrayType (built-in class), 48 gcc.BasicBlock (built-in class), 38 gcc.Binary (built-in class), 51 gcc.Binary.gcc.BitAndExpr (built-in class), 53 gcc.Binary.gcc.BitIorExpr (built-in class), 53 gcc.Binary.gcc.BitXorExpr (built-in class), 53 gcc.Binary.gcc.CeilDivExpr (built-in class), 52 gcc.Binary.gcc.CeilModExpr (built-in class), 52 gcc.Binary.gcc.CompareExpr (built-in class), 54 gcc.Binary.gcc.CompareGExpr (built-in class), 54 gcc.Binary.gcc.CompareLExpr (built-in class), 54 gcc.Binary.gcc.ComplexExpr (built-in class), 54 gcc.Binary.gcc.ExactDivExpr (built-in class), 52 gcc.Binary.gcc.FloorDivExpr (built-in class), 52 gcc.Binary.gcc.FloorModExpr (built-in class), 52 gcc.Binary.gcc.LrotateExpr (built-in class), 53 gcc.Binary.gcc.LshiftExpr (built-in class), 53 gcc.Binary.gcc.MaxExpr (built-in class), 53 gcc.Binary.gcc.MinExpr (built-in class), 53 gcc.Binary.gcc.MinusExpr (built-in class), 51 gcc.Binary.gcc.MinusNomodExpr (built-in class), 54 gcc.Binary.gcc.MultExpr (built-in class), 51 gcc.Binary.gcc.PlusExpr (built-in class), 51 gcc.Binary.gcc.PlusNomodExpr (built-in class), 54 gcc.Binary.gcc.PointerPlusExpr (built-in class), 52 gcc.Binary.gcc.RangeExpr (built-in class), 54 gcc.Binary.gcc.RdivExpr (built-in class), 52 gcc.Binary.gcc.RoundDivExpr (built-in class), 52 gcc.Binary.gcc.RoundModExpr (built-in class), 52 gcc.Binary.gcc.RrotateExpr (built-in class), 53 gcc.Binary.gcc.RshiftExpr (built-in class), 53 gcc.Binary.gcc.TruncDivExr (built-in class), 52 gcc.Binary.gcc.TruncModExpr (built-in class), 52 gcc.Binary.gcc.UrshiftExpr (built-in class), 54 gcc.Binary.gcc.VecExtractevenExpr (built-in class), 54 gcc.Binary.gcc.VecExtractoddExpr (built-in class), 54 gcc.Binary.gcc.VecInterleavehighExpr (built-in class), 54 gcc.Binary.gcc.VecInterleavelowExpr (built-in class), 54 gcc.Binary.gcc.VecLshiftExpr (built-in class), 54 gcc.Binary.gcc.VecPackFixTruncExpr (built-in class), 54 gcc.Binary.gcc.VecPackSatExpr (built-in class), 54

gcc.Binary.gcc.VecRshiftExpr (built-in class), 54 gcc.Binary.gcc.WidenMultExpr (built-in class), 54 gcc.Binary.gcc.WidenMultHiExpr (built-in class), 54 gcc.Binary.gcc.WidenMultLoExpr (built-in class), 54 gcc.Binary.gcc.WidenSumExpr (built-in class), 54 gcc.Block (built-in class), 43 gcc.CallgraphEdge (built-in class), 109 gcc.CallgraphNode (built-in class), 109 gcc.CaseLabelExpr (built-in class), 64 gcc.Cfg (built-in class), 37 gcc.Comparison (built-in class), 57 gcc.Comparison.EqExpr (built-in class), 57 gcc.Comparison.GeExpr (built-in class), 57 gcc.Comparison.GtExpr (built-in class), 57 gcc.Comparison.LeExpr (built-in class), 57 gcc.Comparison.LtExpr (built-in class), 57 gcc.Comparison.LtgtExpr (built-in class), 57 gcc.Comparison.NeExpr (built-in class), 57 gcc.Comparison.OrderedExpr (built-in class), 57 gcc.Comparison.UneqExpr (built-in class), 57 gcc.Comparison.UngeExpr (built-in class), 57 gcc.Comparison.UngtExpr (built-in class), 57 gcc.Comparison.UnleExpr (built-in class), 57 gcc.Comparison.UnltExpr (built-in class), 57 gcc.Comparison.UnorderedExpr (built-in class), 57 gcc.ComponentRef (built-in class), 58 gcc.Constant (built-in class), 50 gcc.Constant.ComplexCst (built-in class), 51 gcc.Constant.FixedCst (built-in class), 51 gcc.Constant.IntegerCst (built-in class), 51 gcc.Constant.PtrmemCst (built-in class), 51 gcc.Constant.RealCst (built-in class), 51 gcc.Constant.StringCst (built-in class), 51 gcc.Constant.VectorCst (built-in class), 51 gcc.Declaration (built-in class), 44 gcc.define macro() (built-in function), 114 gcc.dump() (built-in function), 74 gcc.Edge (built-in class), 38 gcc.EnumeralType (built-in class), 48 gcc.error() (built-in function), 36 gcc.Expression (built-in class), 59 gcc.Expression.gcc.AddrExpr (built-in class), 60 gcc.Expression.gcc.AlignofExpr (built-in class), 60 gcc.Expression.gcc.ArrowExpr (built-in class), 60 gcc.Expression.gcc.AssertExpr (built-in class), 60 gcc.Expression.gcc.AtEncodeExpr (built-in class), 60 gcc.Expression.gcc.BindExpr (built-in class), 60 gcc.Expression.gcc.ClassReferenceExpr (built-in class), 60 gcc.Expression.gcc.CleanupPointExpr (built-in class), 60 gcc.Expression.gcc.CMaybeConstExpr (built-in class), 60 gcc.Expression.gcc.CompoundExpr (built-in class), 60

gcc.Binary.gcc.VecPackTruncExpr (built-in class), 54

gcc.Expression.gcc.CompoundLiteralExpr (built-in gcc.Expression.gcc.TruthXorExpr (built-in class), 63 class). 60 gcc.Expression.gcc.TypeExpr (built-in class), 63 gcc.Expression.gcc.CondExpr (built-in class), 60 gcc.Expression.gcc.TypeidExpr (built-in class), 63 gcc.Expression.gcc.CtorInitializer (built-in class), 60 gcc.Expression.gcc.VaArgExpr (built-in class), 63 gcc.Expression.gcc.DlExpr (built-in class), 60 gcc.Expression.gcc.VecCondExpr (built-in class), 63 gcc.Expression.gcc.DotProdExpr (built-in class), 60 gcc.Expression.gcc.VecDlExpr (built-in class), 63 gcc.Expression.gcc.DotstarExpr (built-in class), 60 gcc.Expression.gcc.VecInitExpr (built-in class), 63 gcc.Expression.gcc.EmptyClassExpr (built-in class), 60 gcc.Expression.gcc.VecNwExpr (built-in class), 63 gcc.Expression.gcc.ExcessPrecisionExpr (built-in class), gcc.Expression.gcc.WidenMultMinusExpr class), 63 61 gcc.Expression.gcc.ExprPackExpansion (built-in class), gcc.Expression.gcc.WidenMultPlusExpr (built-in class), 61 64 gcc.Expression.gcc.ExprStmt (built-in class), 61 gcc.Expression.gcc.WithCleanupExpr (built-in class), 64 gcc.Expression.gcc.FdescExpr (built-in class), 61 gcc.Expression.gcc.WithSizeExpr (built-in class), 64 gcc.FieldDecl (built-in class), 44 gcc.Expression.gcc.FmaExpr (built-in class), 61 gcc.Expression.gcc.InitExpr (built-in class), 61 gcc.FloatType (built-in class), 48 gcc.Expression.gcc.MessageSendExpr (built-in class), 61 gcc.Function (built-in class), 37 gcc.Expression.gcc.ModifyExpr (built-in class), 61 gcc.FunctionDecl (built-in class), 44 gcc.Expression.gcc.ModopExpr (built-in class), 61 gcc.FunctionType (built-in class), 48 gcc.Expression.gcc.MustNotThrowExpr (built-in class), gcc.FunctionType.gccutils.get nonnull arguments() 61 (built-in function), 49 gcc.Expression.gcc.NonDependentExpr (built-in class), gcc.GCC VERSION (built-in variable), 116 gcc.get\_callgraph\_nodes() (built-in function), 109 61 gcc.Expression.gcc.NontypeArgumentPack gcc.get dump base name() (built-in function), 75 (built-in gcc.get dump file name() (built-in function), 75 class). 61 gcc.Expression.gcc.NullExpr (built-in class), 61 gcc.get gcc version() (built-in function), 115 gcc.Expression.gcc.NwExpr (built-in class), 61 gcc.get\_global\_namespace() (built-in function), 13 gcc.Expression.gcc.ObjTypeRef (built-in class), 61 gcc.get\_option\_dict() (built-in function), 113 gcc.Expression.gcc.OffsetofExpr (built-in class), 61 gcc.get\_option\_list() (built-in function), 113 gcc.Expression.gcc.PolynomialChrec (built-in class), 62 gcc.get\_parameters() (built-in function), 113 gcc.Expression.gcc.PostdecrementExpr (built-in class), gcc.get\_plugin\_gcc\_version() (built-in function), 115 62 gcc.get\_translation\_units() (built-in function), 13 gcc.Expression.gcc.PostincrementExpr (built-in class), gcc.get\_variables() (built-in function), 13 gcc.Gimple (built-in class), 65 62 gcc.Expression.gcc.PredecrementExpr (built-in class), 62 gcc.GimpleAsm (built-in class), 67 gcc.Expression.gcc.PredictExpr (built-in class), 62 gcc.GimpleAssign (built-in class), 67, 69 gcc.Expression.gcc.PreincrementExpr (built-in class), 62 gcc.GimpleCall (built-in class), 67 gcc.Expression.gcc.PropertyRef (built-in class), 62 gcc.GimpleCond (built-in class), 68 gcc.Expression.gcc.PseudoDtorExpr (built-in class), 62 gcc.GimpleLabel (built-in class), 69 gcc.Expression.gcc.RealignLoad (built-in class), 62 gcc.GimpleNop (built-in class), 69 gcc.GimplePass (built-in class), 72 gcc.Expression.gcc.SaveExpr (built-in class), 62 gcc.Expression.gcc.ScevKnown (built-in class), 62 gcc.GimplePhi (built-in class), 68 gcc.Expression.gcc.ScevNotKnown (built-in class), 62 gcc.GimpleReturn (built-in class), 68 gcc.Expression.gcc.SizeofExpr (built-in class), 62 gcc.GimpleSwitch (built-in class), 69 gcc.Expression.gcc.StmtExpr (built-in class), 62 gcc.inform() (built-in function), 36 gcc.Expression.gcc.TagDefn (built-in class), 62 gcc.IntegerType (built-in class), 47 gcc.Expression.gcc.TargetExpr (built-in class), 62 gcc.IpaPass (built-in class), 73 gcc.Expression.gcc.TemplateIdExpr (built-in class), 63 gcc.is\_lto() (built-in function), 111 gcc.Expression.gcc.ThrowExpr (built-in class), 63 gcc.Location (built-in class), 33 gcc.Expression.gcc.TruthAndExpr (built-in class), 63 gcc.maybe\_get\_identifier() (built-in function), 13 gcc.Expression.gcc.TruthAndifExpr (built-in class), 63 gcc.MemRef (built-in class), 58 gcc.Expression.gcc.TruthNotExpr (built-in class), 63 gcc.MethodType (built-in class), 49 gcc.Expression.gcc.TruthOrExpr (built-in class), 63 gcc.NamespaceDecl (built-in class), 45 gcc.Expression.gcc.TruthOrifExpr (built-in class), 63 gcc.Option (built-in class), 111

(built-in

gcc.Parameter (built-in class), 113 gcc.ParmDecl (built-in class), 45 gcc.Pass (built-in class), 71 gcc.permerror() (built-in function), 36 gcc.PLUGIN ATTRIBUTES (built-in variable), 78 gcc.PLUGIN FINISH (built-in variable), 79 gcc.PLUGIN FINISH DECL (built-in variable), 79 gcc.PLUGIN FINISH TYPE (built-in variable), 79 gcc.PLUGIN FINISH UNIT (built-in variable), 79 gcc.PLUGIN\_PASS\_EXECUTION (built-in variable), 78 gcc.PLUGIN\_PRE\_GENERICIZE (built-in variable), 79 gcc.PointerType (built-in class), 48 gcc.RecordType (built-in class), 49 gcc.Reference (built-in class), 58 gcc.register\_attribute() (built-in function), 81 gcc.register\_callback() (built-in function), 77 gcc.ResultDecl (built-in class), 45 gcc.RichLocation (built-in class), 34 gcc.Rtl (built-in class), 116 gcc.RtlPass (built-in class), 72 gcc.set\_location() (built-in function), 10 gcc.SimpleIpaPass (built-in class), 73 gcc.SsaName (built-in class), 64 gcc.Statement (built-in class), 64 gcc.TranslationUnitDecl (built-in class), 13 gcc.Tree (built-in class), 41 gcc.Type (built-in class), 46 gcc.Unary (built-in class), 55 gcc.Unary.gcc.AbsExpr (built-in class), 56 gcc.Unary.gcc.AddrSpaceConvertExpr (built-in class), 56 gcc.Unary.gcc.BitNotExpr (built-in class), 56 gcc.Unary.gcc.CastExpr (built-in class), 56 gcc.Unary.gcc.ConjExpr (built-in class), 56 gcc.Unary.gcc.ConstCastExpr (built-in class), 56 gcc.Unary.gcc.ConvertExpr (built-in class), 56 gcc.Unary.gcc.DynamicCastExpr (built-in class), 56 gcc.Unary.gcc.FixedConvertExpr (built-in class), 56 gcc.Unary.gcc.FixTruncExpr (built-in class), 56 gcc.Unary.gcc.FloatExpr (built-in class), 56 gcc.Unary.gcc.NegateExpr (built-in class), 56 gcc.Unary.gcc.NoexceptExpr (built-in class), 56 gcc.Unary.gcc.NonLvalueExpr (built-in class), 56 gcc.Unarv.gcc.NopExpr (built-in class), 56 gcc.Unary.gcc.ParenExpr (built-in class), 56 gcc.Unary.gcc.ReducMaxExpr (built-in class), 56 gcc.Unary.gcc.ReducMinExpr (built-in class), 56 gcc.Unary.gcc.ReducPlusExpr (built-in class), 56 gcc.Unary.gcc.ReinterpretCastExpr (built-in class), 56 gcc.Unary.gcc.StaticCastExpr (built-in class), 56 gcc.Unary.gcc.UnaryPlusExpr (built-in class), 56 gcc.VarDecl (built-in class), 45 gcc.Variable (built-in class), 13 gcc.VectorType (built-in class), 48 gcc.Version (built-in class), 115

gcc.warning() (built-in function), 35 gccutils.callgraph\_to\_dot() (built-in function), 109 gccutils.get field by name() (built-in function), 14 gccutils.get\_global\_typedef() (built-in function), 13 gccutils.get global vardecl by name() (built-in function). 13 gccutils.get src for loc() (built-in function), 33 gccutils.get variables as dict() (built-in function), 13 gccutils.pformat() (built-in function), 42 gccutils.pprint() (built-in function), 43 get\_block\_for\_label() (gcc.Cfg method), 38 get\_by\_name() (gcc.Pass class method), 71 get roots() (gcc.Pass class method), 71 get\_symbol() (gcc.Binary class method), 51 get\_symbol() (gcc.Comparison class method), 57 get\_symbol() (gcc.Expression class method), 59 get\_symbol() (gcc.Reference class method), 58 get symbol() (gcc.Unary class method), 55 gimple (gcc.BasicBlock attribute), 38

#### Η

help (gcc.Option attribute), 113 help (gcc.Parameter attribute), 114 high (gcc.CaseLabelExpr attribute), 64

#### I

ImagpartExpr (built-in class), 59 in system header (gcc.Location attribute), 33 index (gcc.ArrayRef attribute), 58 index (gcc.BasicBlock attribute), 38 indexvar (gcc.GimpleSwitch attribute), 69 IndirectRef (built-in class), 59 initial (gcc.VarDecl attribute), 45 is\_artificial (gcc.Declaration attribute), 44 is builtin (gcc.Declaration attribute), 44 is\_driver (gcc.Option attribute), 113 is enabled (gcc.Option attribute), 113 is optimization (gcc.Option attribute), 113 is private (gcc.FunctionDecl attribute), 45 is protected (gcc.FunctionDecl attribute), 45 is public (gcc.FunctionDecl attribute), 45 is static (gcc.FunctionDecl attribute), 45 is\_target (gcc.Option attribute), 113 is\_variadic (gcc.FunctionType attribute), 48 is\_warning (gcc.Option attribute), 113

#### L

labels (gcc.GimpleSwitch attribute), 69 language (gcc.TranslationUnitDecl attribute), 13 lhs (gcc.GimpleAssign attribute), 67, 69 lhs (gcc.GimpleCall attribute), 67 lhs (gcc.GimpleCond attribute), 68 lhs (gcc.GimplePhi attribute), 69 line (gcc.Location attribute), 33 loc (gcc.Gimple attribute), 65 loc (gcc.Rtl attribute), 116 local\_decls (gcc.Function attribute), 37 location (gcc.Binary attribute), 51 location (gcc.Comparison attribute), 57 location (gcc.Declaration attribute), 44 location (gcc.Expression attribute), 59 location (gcc.Reference attribute), 58 location (gcc.Unary attribute), 55 lookup() (gcc.NamespaceDecl method), 46 low (gcc.CaseLabelExpr attribute), 64

### Μ

max\_value (gcc.IntegerType attribute), 47 max\_value (gcc.Parameter attribute), 114 MemberRef (built-in class), 59 methods (gcc.RecordType attribute), 49 min\_value (gcc.IntegerType attribute), 48 min\_value (gcc.Parameter attribute), 114

# Ν

name (gcc.Declaration attribute), 44 name (gcc.FieldDecl attribute), 44 name (gcc.Pass attribute), 71 name (gcc.Type attribute), 46 namespaces (gcc.NamespaceDecl attribute), 45 next (gcc.Pass attribute), 72 noreturn (gcc.GimpleCall attribute), 68

# 0

offset\_column() (gcc.Location method), 33 OffsetRef (built-in class), 59 operand (gcc.MemRef attribute), 58 operand (gcc.Unary attribute), 55 operands (gcc.Rtl attribute), 116 option (gcc.Parameter attribute), 113

#### Ρ

phi\_nodes (gcc.BasicBlock attribute), 38 pointer (gcc.Type attribute), 46 precision (gcc.FloatType attribute), 48 precision (gcc.IntegerType attribute), 47 preds (gcc.BasicBlock attribute), 38 properties\_destroyed (gcc.Pass attribute), 72 properties\_provided (gcc.Pass attribute), 72

# R

range (gcc.ArrayType attribute), 48 RealpartExpr (built-in class), 59 register\_after() (gcc.Pass method), 74 register\_before() (gcc.Pass method), 74 replace() (gcc.Pass method), 74 restrict, 46 restrict\_equivalent, 46 result (gcc.FunctionDecl attribute), 44 retval (gcc.GimpleReturn attribute), 68 revision (gcc.Version attribute), 115 rhs (gcc.GimpleAssign attribute), 67, 69 rhs (gcc.GimpleCall attribute), 68 rhs (gcc.GimpleCond attribute), 68 rtl (gcc.BasicBlock attribute), 38

# S

ScopeRef (built-in class), 59 signed\_equivalent (gcc.IntegerType attribute), 47 sizeof (gcc.Type attribute), 46 src (gcc.Edge attribute), 38 start (gcc.Function attribute), 37 start (gcc.Location attribute), 34 static (gcc.VarDecl attribute), 45 static\_pass\_number (gcc.Pass attribute), 72 str\_no\_uid (gcc.Gimple attribute), 65 str\_no\_uid (gcc.Tree attribute), 41 string (gcc.GimpleAsm attribute), 67 sub (gcc.Pass attribute), 71 succs (gcc.BasicBlock attribute), 38

# Т

target (gcc.CaseLabelExpr attribute), 64 target (gcc.ComponentRef attribute), 58 TargetMemRef (built-in class), 59 text (gcc.Option attribute), 111 true\_label (gcc.GimpleCond attribute), 68 true\_value (gcc.Edge attribute), 39 type (gcc.Tree attribute), 41

### U

unalias() (gcc.NamespaceDecl method), 46 UnconstrainedArrayRef (built-in class), 59 unqualified\_equivalent, 46 unsigned (gcc.IntegerType attribute), 47 unsigned\_equivalent (gcc.IntegerType attribute), 47

### V

values (gcc.EnumeralType attribute), 48 var (gcc.SsaName attribute), 64 vars (gcc.Block attribute), 43 version (gcc.SsaName attribute), 64 ViewConvertExpr (built-in class), 59 volatile, 46 volatile equivalent, 46

#### W

walk\_tree() (gcc.Gimple method), 65